

Appendix B. Test Photos


FCC ID: M4Y-AG623G2 Page No. : 1 of 12






1. Photographs of Conducted Emissions Test Configuration

<For Antenna 3>: For 5GHz Band



FRONT VIEW




REAR VIEW

FCC ID: M4Y-AG623G2 Page No. : 2 of 12






<For Antenna 4>: For 2.4GHz / 5GHz Band



FRONT VIEW




REAR VIEW

FCC ID: M4Y-AG623G2 Page No. : 3 of 12






<For Antenna 5>: For 2.4GHz / 5GHz Band



FRONT VIEW



REAR VIEW

FCC ID: M4Y-AG623G2 Page No. : 4 of 12





2. Photographs of Radiated Emissions Test Configuration

9kHz ~30MHz



FRONT VIEW



REAR VIEW

FCC ID: M4Y-AG623G2 Page No. : 5 of 12





30MHz~1GHz

<For Antenna 3>: For 5GHz Band



FRONT VIEW



REAR VIEW

FCC ID: M4Y-AG623G2 Page No. : 6 of 12





<For Antenna 4>: For 2.4GHz / 5GHz Band



FRONT VIEW



REAR VIEW

FCC ID: M4Y-AG623G2 Page No. : 7 of 12





<For Antenna 5>: For 2.4GHz / 5GHz Band



FRONT VIEW



REAR VIEW

FCC ID: M4Y-AG623G2 Page No. : 8 of 12





Above 1GHz

<For Antenna 3>: For 5GHz Band



FRONT VIEW



REAR VIEW

FCC ID: M4Y-AG623G2 Page No. : 9 of 12





<For Antenna 4>: For 2.4GHz / 5GHz Band



FRONT VIEW



REAR VIEW

FCC ID: M4Y-AG623G2 Page No. : 10 of 12





<For Antenna 5>: For 2.4GHz / 5GHz Band



FRONT VIEW




REAR VIEW

FCC ID: M4Y-AG623G2 Page No. : 11 of 12







SIDE VIEW

FCC ID: M4Y-AG623G2 Page No. : 12 of 12