
REPORT NO: UL-SAR-RP13040245-116A V1.0 Issue Date: 16 March 2020

## 12. Appendixes


## 12.1. Photos and Ports Location

Photo Reference Number	Title
PHT/001	Test configuration for the measurement of SAR Lab
PHT/002	Front 0mm
PHT/003	Back 0mm
PHT/004	Edge 1 (Top) 0mm
PHT/005	Edge 2 (Right) 0mm
PHT/006	Edge 4 (Left) 0mm
PHT/007	Front 5mm
PHT/008	Back 5mm
PHT/009	Edge 1 (Top) 5mm
PHT/010	Edge 2 (Right) 5mm
PHT/011	Edge 4 (Left) 5mm
PHT/012	Internal View DUT
PHT/013	Internal View of DUT + Validator
PHT/014	Back View of DUT + Validator
PHT/015	Side View of DUT + Validator
PHT/016	Internal View of Validator
PHT/017	Front View Validator
PHT/018	Back View Validator
PHT/019	Antenna Schematics


Issue Date: 16 March 2020



PHT/002: Front 0mm



PHT/003: Back 0mm



PHT/004: Edge 1 (Top) 0mm



PHT/005: Edge 2 (Right) 0mm




PHT/006: Edge 4 (Left) 0mm



PHT/007: Front 5mm




PHT/008: Back 5mm



PHT/009: Edge 1 (Top) 5mm



PHT/010:Edge 2 (Right) 5mm



PHT/011: Edge 4 (Left) 5mm



PHT/012: Internal View DUT



PHT/013: Internal View of DUT + Validator



PHT/014: Back View of DUT + Validator



PHT/015: Side View of DUT + Validator



PHT/016: Internal View of Validator



PHT/017: Front View Validator



PHT/018: Back View Validator



PHT/019: Antenna Schematics

