



Life Fitness 10W Wireless Charger User Manual

V1.1


9525 BRYN MAWR AVENUE ROSEMONT IL 60018 | 847.288. 3300 | LIFEFITNESS.COM



For your safety, please read this manual carefully before using and integrating this product.

1. Overview

Life Fitness 10W Wireless Charger is a universal wireless charging module that can be easily integrated to the various equipment host embedded board. The equipment installed with the module allow user to simply place their mobile phone on its surface to charge wirelessly.



10W Wireless Charger User Manual V1.1

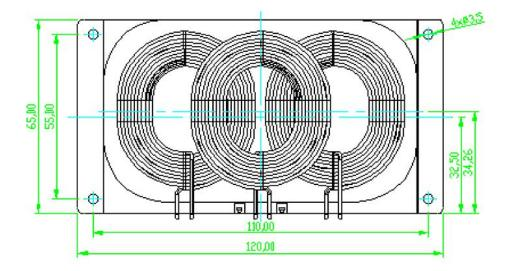


2. Specification

- Product Name: Life Fitness 10W Wireless Charger
- Model No: 1011883-0001
- Input: 12V/1.5A (powered via host wire cable 1014289-0001)
- Output Power: 10W Max
- Operating Frequency: 120KHz ~ 130KHz
- Module Dimension: 120mm (L) x 65mm (W) x 10.6mm(H)
- Operating Temperature: 0 ºC ~ 40 ºC


3. Installation and Integration Instruction

1. Install the wireless charger with coil facing toward the charging surface of the equipment and secure the wireless charger through the four ϕ 3.5mm mounting hole.





- 2. Plug one end of the power wire cable (P/N: 1014289-0001) to the power connector and the other end to the host embedded board.
- 3. The wireless charger blue LED indicator should come on for 1s when power is supplied to the module.
- 4. Place a mobile device that is compliant to WPC (Wireless Power Consortium) standard on the wireless charging surface to start charging automatically.
- 5. When the charger is in normal state and start charging, the blue LED indicator should be constantly on.



| Wireless Charger State | Blue LED1 | Blue LED 2 |
|------------------------|---------------|------------|
| Initialization | On (for 1s) | |
| Standby | Off | |
| Charging | On (Constant) | |
| Error/Fault | Off | |



4. Precautions

- Do not attempt to disassemble or repair this product. It can cause electric shock and damage to the circuit.
- The product should be kept in dry and ventilated environment, do not store in an area of high humidity and high temperature.
- Do not use the wireless charger in severely hot, humid or corrosive conditions.
- Do not place cards equipped with a magnetic strip or chip (such as ATM and credit cards) on the charging surface when charging to avoid possible card reading failures.
- This wireless charger is specifically designed for Life Fitness equipment integration used, so use this module as it original purpose only.

5. Regulatory Compliance Notices

FCC Compliance Statement

This device complies with part 15 of the FCC Rules.

Operation is Subject to the following two conditions: (1) This device may not cause harmful interference, and (2) this device must accept any interference received, including interference that may cause undesired operation.

Caution: Changes or modifications not explicitly approved by the party responsible for compliance could void the user's authority to operate this equipment.

Note: this equipment has been tested and found to comply with the limits for a Class B digital device, pursuant to part 15 of the FCC Rules.



These limits are designed to provide reasonable protection against harmful interference in a residential installation. This equipment generates, uses and candidate radio frequency energy and, if not installed and used in accordance with the instructions, may cause harmful interference to radio communications. However, there is no guarantee that interference will not occur in a particular installation. If this equipment does cause harmful interference to radio or television reception, which can be determined by turning the equipment off and on, the user is encouraged to try

- Reorient or relocate the receiving antenna.
- Increase the separation between the equipment and receiver.
- Connect the equipment into an outlet on a circuit different from that to which the receiver is connected.
- Consult the dealer or an experienced radio/TV technician for help.

The equipment complies with FCC radiation exposure limits set forth for an uncontrolled environment. During the operation of device a distance of

15 cm surrounding the device and 20 cm above the top surface of the device must be respected.

RSS Compliance Statement

This device complies with Industry Canada's license-exempt RSSs. Operation is subject to the following two conditions:

(1) This device may not cause interference; and

(2) This device must accept any interference, including interference that may cause undesired operation of the device

This equipment complies with Canada radiation exposure limits set forth for an uncontrolled environment. During the operation of device a distance of 10 cm surrounding the device and 10 cm above the top surface of the device must be respected.



Cet équipement est conforme Canada limites d'exposition aux radiations dans un environnement non contrôlé. Au cours de l'opération de l'appareil sur une distance de 10 cm autour de l'appareil et de 10 cm au - dessus de la surface supérieure de l'appareil doit être respecté.