

1. Photographs of Conducted Emissions Test Configuration



Front view



Side view

Sporton International Inc. Page No. : G1 of G7






Under table view

Sporton International Inc. Page No. : G2 of G7



2. Photographs of Radiated Emissions Test Configuration – Serving Radio For radiated emissions 30MHz~1GHz



Front view



Rear view

Sporton International Inc. Page No. : G3 of G7



For radiated emissions above 1GHz



Front view




Rear view

Sporton International Inc. Page No. : G4 of G7



Appendix G **Test Photos**

3. Photographs of Radiated Emissions Test Configuration – Scanning Radio For radiated emissions 30MHz~1GHz



Front view




Rear view

Sporton International Inc. Page No. : G5 of G7



For radiated emissions above 1GHz



Front view




Rear view

Sporton International Inc. Page No. : G6 of G7


4. Photographs of Contention Based Protocol

Serving Radio



Front view

Scanning Radio



Front view

—THE END———

Sporton International Inc. Page No. : G7 of G7