

# **Test Report**

# AIR-AP4800-B-K9

Cisco Aironet 802.11ac Dual Band Access Points

FCC ID: LDKBRB4K1779

5150-5250 MHz

Against the following Specifications:

CFR47 Part 15.407



## Cisco Systems

170 West Tasman Drive San Jose, CA 95134

Jose L Agrum	Those
Author: Jose Aguirre	Approved By: Gerard Thorpe
Tested By: Jose Aguirre	Title: Mgr, Engineering
	Revision: 2

This report replaces any previously entered test report under EDCS – **12749692**. This test report has been electronically authorized and archived using the CISCO Engineering Document Control system.

Page No: 1 of 72



This test report has been electronically authorized and archived using the CISCO Engineering Document Control system.

SECTION 1: OVERVIEW	3
SECTION 2: ASSESSMENT INFORMATION	4
2.1 General	6
2.4 TESTING FACILITIES	6
SECTION 3: RESULT SUMMARY	10
3.1 RESULTS SUMMARY TABLE	10
SECTION 4: SAMPLE DETAILS	12
4.1 SAMPLE DETAILS	12
APPENDIX A: EMISSION TEST RESULTS	13
CONDUCTED TEST SETUP DIAGRAM  TARGET MAXIMUM CHANNEL POWER  A.1 99% AND 26DB BANDWIDTH	13
A.2 MAXIMUM CONDUCTED OUTPUT POWER/POWER SPECTRAL DENSITY  A.3 CONDUCTED SPURIOUS EMISSIONS  A.4 CONDUCTED BAND EDGE	29
A.5 DUTY CYCLE	
APPENDIX B: EMISSION TEST RESULTS	52
RADIATED EMISSION SETUP DIAGRAM-BELOW 1G  B.1 RADIATED SPURIOUS EMISSIONS  B.2 RADIATED EMISSIONS 30MHz to 1GHz  B.3 AC CONDUCTED EMISSIONS	53 63
APPENDIX C: LIST OF TEST EQUIPMENT USED TO PERFORM THE TEST	68
APPENDIX E: ABBREVIATION KEY AND DEFINITIONS	71

RadioTest Report No: EDCS - 12749692



## **Section 1: Overview**

The samples were assessed against the tests detailed in section 3 under the requirements of the following specifications:

Specifications:		
CFR47 Part 15.407		

Measurements were made in accordance with

- ANSI C63.10:2013
- KDB 789033 D02 General UNII Test Procedures New Rules v02r01
- KDB 662911 D01 Multiple Transmitter Output v02r01

RadioTest Report No: EDCS - 12749692



#### **Section 2: Assessment Information**

#### 2.1 General

This report contains an assessment of an apparatus against Electromagnetic Compatibility Standards based upon tests carried out on the samples submitted. The testing was performed by and for the use of Cisco systems Inc:

With regard to this assessment, the following points should be noted:

- a) The results contained in this report relate only to the items tested and were obtained in the period between the date of the initial assessment and the date of issue of the report. Manufactured products will not necessarily give identical results due to production and measurement tolerances.
- b) The apparatus was set up and exercised using the configuration and modes of operation defined in this report only.
- c) Where relevant, the apparatus was only assessed using the susceptibility criteria defined in this report and the Test Assessment Plan (TAP).
- d) All testing was performed under the following environmental conditions:

Temperature 15°C to 35°C (54°F to 95°F)

Atmospheric Pressure 860mbar to 1060mbar (25.4" to 31.3")

Humidity 10% to 75\*%

e) All AC testing was performed at one or more of the following supply voltages:

110V 60 Hz (+/-20%)

#### **Units of Measurement**

The units of measurements defined in the appendices are reported in specific terms, which are test dependent. Where radiated measurements are concerned these are defined at a particular distance. Basic voltage measurements are defined in units of [dBuV] As an example, the basic calculation for all measurements is as follows:

Emission level [dBuV] = Indicated voltage level [dBuV] + Cable Loss [dB] + Other correction factors [dB]

The combinations of correction factors are dependent upon the exact test configurations [see test equipment lists for further details] and may include:-

Antenna Factors, Pre Amplifier Gain, LISN Loss, Pulse Limiter Loss and Filter Insertion Loss..

Note: to convert the results from dBuV/m to uV/m use the following formula:-

Level in uV/m = Common Antilogarithm [(X dBuV/m)/20] = Y uV/m

Pag	e No	<b>o</b> : 4	of	72



## Measurement Uncertainty Values

voltage and power measurements	± 2 dB
conducted EIRP measurements	± 1.4 dB
radiated measurements	± 3.2 dB
frequency measurements	± 2.4 10-7
temperature measurements	± 0.54°
humidity measurements	± 2.3%
DC and low frequency measurements	± 2.5%

Where relevant measurement uncertainty levels have been estimated for tests performed on the apparatus. This uncertainty represents an expanded uncertainty expressed at approximately the 95% confidence level using a coverage factor of k=2.

Radiated emissions (expanded uncertainty, confidence interval 95%)

30 MHz - 300 MHz	+/- 3.8 dB
300 MHz - 1000 MHz	+/- 4.3 dB
1 GHz - 10 GHz	+/- 4.0 dB
10 GHz - 18GHz	+/- 8.2 dB
18GHz - 26.5GHz	+/- 4.1 dB
26.5GHz - 40GHz	+/- 3.9 dB

Conducted emissions (expanded uncertainty, confidence interval 95%)

A product is considered to comply with a requirement if the nominal measured value is below the limit line. The product is considered to not be in compliance in case the nominal measured value is above the limit line.

This report must not be reproduced except in full, without written approval of Cisco Systems.



## 2.2 Date of testing

1-Nov-17 - 20-Mar-18

## 2.3 Report Issue Date

22-Mar-18

Cisco uses an electronic system to issue, store and control the revision of test reports. This system is called the Engineering Document Control System 12749692. The actual report issue date is embedded into the original file on EDCS. Any copies of this report, either electronic or paper, that are not on EDCS must be considered uncontrolled.

## 2.4 Testing facilities

This assessment was performed by:

## **Testing Laboratory**

Cisco Systems, Inc., 125 West Tasman Drive San Jose, CA 95134, USA

#### **Registration Numbers for Industry Canada**

Cisco System Site	Address	Site Identifier
Building P, 10m Chamber	125 West Tasman Dr	Company #: 2461N-2
	San Jose, CA 95134	
Building P, 5m Chamber	125 West Tasman Dr	Company #: 2461N-1
	San Jose, CA 95134	
Building I, 5m Chamber	285 W. Tasman Drive	Company #: 2461M-1
	San Jose, California 95134	

#### **Test Engineers**

Jose Aguirre

## 2.5 Equipment Assessed (EUT)

AIR-AP4800-B-K9



#### 2.6 EUT Description

The Cisco Aironet 802.11ac Radio supports the following modes of operation. The modes are further defined in the radio Theory of Operation. The modes included in this report represent the worst case data for all modes.

```
802.11n/ac - Non HT20, One Antenna, 6 to 54 Mbps
802.11n/ac - Non HT20, Two Antennas, 6 to 54 Mbps
802.11n/ac - Non HT20, Three Antennas, 6 to 54 Mbps
802.11n/ac - Non HT20, Four Antennas, 6 to 54 Mbps
802.11n/ac - Non HT20 Beam Forming, Two Antennas, 6 to 54 Mbps
802.11n/ac - Non HT20 Beam Forming, Three Antennas, 6 to 54 Mbps
802.11n/ac - Non HT20 Beam Forming, Four Antennas, 6 to 54 Mbps
802.11n/ac - HT/VHT20, One Antenna, M0 to M7
802.11n/ac - HT/VHT20, Two Antennas, M0 to M7
802.11n/ac - HT/VHT20, Two Antennas, M8 to M15
802.11n/ac - HT/VHT20, Three Antennas, M0 to M7
802.11n/ac - HT/VHT20, Three Antennas, M8 to M15
802.11n/ac - HT/VHT20, Three Antennas, M16 to M23
802.11n/ac - HT/VHT20, Four Antennas, M0 to M7
802.11n/ac - HT/VHT20. Four Antennas. M8 to M15
802.11n/ac - HT/VHT20, Four Antennas, M16 to M23
802.11n/ac - HT/VHT20 Beam Forming, Two Antennas, M0 to M7
802.11n/ac - HT/VHT20 Beam Forming, Two Antennas, M8 to M15
802.11n/ac - HT/VHT20 Beam Forming, Three Antennas, M0 to M7
802.11n/ac - HT/VHT20 Beam Forming, Three Antennas, M8 to M15
802.11n/ac - HT/VHT20 Beam Forming, Three Antennas, M16 to M23
802.11n/ac - HT/VHT20 Beam Forming, Four Antennas, M0 to M7
802.11n/ac - HT/VHT20 Beam Forming, Four Antennas, M8 to M15
802.11n/ac - HT/VHT20 Beam Forming, Four Antennas, M16 to M23
802.11 \ n/ac - HT/VHT20 STBC, Two Antennas, M0 to M7 802.11 \ n/ac - HT/VHT20 STBC, Three Antennas, M0 to M7
802.11n/ac - HT/VHT20 STBC, Four Antennas, M0 to M7
802.11n/ac - Non HT40 Duplicate, One Antenna, 6 to 54 Mbps
802.11n/ac - Non HT40 Duplicate, Two Antennas, 6 to 54 Mbps
802.11n/ac - Non HT40 Duplicate, Three Antennas, 6 to 54 Mbps
802.11n/ac - Non HT40 Duplicate, Four Antennas, 6 to 54 Mbps
802.11n/ac - HT/VHT40, One Antenna, M0 to M7
802.11n/ac - HT/VHT40, Two Antennas, M0 to M7
802.11n/ac - HT/VHT40. Two Antennas. M8 to M15
802.11n/ac - HT/VHT40. Three Antennas. M0 to M7
802.11n/ac - HT/VHT40, Three Antennas, M8 to M15
802.11n/ac - HT/VHT40, Three Antennas, M16 to M23
802.11n/ac - HT/VHT40, Four Antennas, M0 to M7
802.11n/ac - HT/VHT40, Four Antennas, M8 to M15
802.11n/ac - HT/VHT40, Four Antennas, M16 to M23
802.11n/ac - HT/VHT40 Beam Forming, Two Antennas, M0 to M7
802.11n/ac - HT/VHT40 Beam Forming, Two Antennas, M8 to M15
802.11n/ac - HT/VHT40 Beam Forming, Three Antennas, M0 to M7
802.11n/ac - HT/VHT40 Beam Forming, Three Antennas, M8 to M15
802.11n/ac - HT/VHT40 Beam Forming, Three Antennas, M16 to M23
802.11n/ac - HT/VHT40 Beam Forming, Four Antennas, M0 to M7
802.11n/ac - HT/VHT40 Beam Forming, Four Antennas, M8 to M15
802.11n/ac - HT/VHT40 Beam Forming, Four Antennas, M16 to M23
```

Page No: 7 of 72



```
802.11n/ac - HT/VHT40 STBC, Two Antennas, M0 to M7
802.11n/ac - HT/VHT40 STBC, Three Antennas, M0 to M7
802.11n/ac - HT/VHT40 STBC, Four Antennas, M0 to M7
802.11n/ac - Non HT80 Duplicate, One Antenna, 6 to 54 Mbps
802.11n/ac - Non HT80 Duplicate, Two Antennas, 6 to 54 Mbps
802.11n/ac - Non HT80 Duplicate, Three Antennas, 6 to 54 Mbps
802.11n/ac - Non HT80 Duplicate, Four Antennas, 6 to 54 Mbps
802.11ac - VHT80, One Antenna, M0.1 to M9.1
802.11ac - VHT80, Two Antennas, M0.1 to M9.1
802.11ac - VHT80, Two Antennas, M0.2 to M9.2
802.11ac - VHT80, Three Antennas, M0.1 to M9.1
802.11ac - VHT80, Three Antennas, M0.2 to M9.2
802.11ac - VHT80, Three Antennas, M0.3 to M9.3
802.11ac - VHT80, Four Antennas, M0.1 to M9.1
802.11ac - VHT80, Four Antennas, M0.2 to M9.2
802.11ac - VHT80, Four Antennas, M0.3 to M9.3
802.11ac - VHT80 Beam Forming, Two Antennas, M0.1 to M9.1
802.11ac - VHT80 Beam Forming, Two Antennas, M0.2 to M9.2
802.11ac - VHT80 Beam Forming, Three Antennas, M0.1 to M9.1
802.11ac - VHT80 Beam Forming, Three Antennas, M0.2 to M9.2
802.11ac - VHT80 Beam Forming, Three Antennas, M0.3 to M9.3
802.11ac - VHT80 Beam Forming, Four Antennas, M0.1 to M9.1
802.11ac - VHT80 Beam Forming, Four Antennas, M0.2 to M9.2
802.11ac - VHT80 Beam Forming, Four Antennas, M0.3 to M9.3
802.11ac - VHT80 STBC, Two Antennas, M0.1 to M9.1
802.11ac - VHT80 STBC, Three Antennas, M0.1 to M9.1
802.11ac - VHT80 STBC, Four Antennas, M0.1 to M9.1
802.11n/ac - Non HT160. One Antenna. 6 to 54 Mbps
802.11n/ac - Non HT160, Two Antennas, 6 to 54 Mbps
802.11n/ac - Non HT160, Three Antennas, 6 to 54 Mbps
802.11n/ac - Non HT160, Four Antennas, 6 to 54 Mbps
802.11ac - VHT160, One Antenna, M0.1 to M9.1
802.11ac - VHT160, Two Antennas, M0.1 to M9.1
802.11ac - VHT160, Two Antennas, M0.2 to M9.2
802.11ac - VHT160, Three Antennas, M0.1 to M9.1
802.11ac - VHT160, Three Antennas, M0.2 to M9.2
802.11ac - VHT160, Three Antennas, M0.3 to M9.3
802.11ac - VHT160, Four Antennas, M0.1 to M9.1
802.11ac - VHT160, Four Antennas, M0.2 to M9.2
802.11ac - VHT160, Four Antennas, M0.3 to M9.3
802.11ac - VHT160 Beam Forming, Two Antennas, M0.1 to M9.1
802.11ac - VHT160 Beam Forming, Two Antennas, M0.2 to M9.2
802.11ac - VHT160 Beam Forming, Three Antennas, M0.1 to M9.1
802.11ac - VHT160 Beam Forming, Three Antennas, M0.2 to M9.2 802.11ac - VHT160 Beam Forming, Three Antennas, M0.3 to M9.3
802.11ac - VHT160 Beam Forming, Four Antennas, M0.1 to M9.1
802.11ac - VHT160 Beam Forming, Four Antennas, M0.2 to M9.2
802.11ac - VHT160 Beam Forming, Four Antennas, M0.3 to M9.3
802.11ac - VHT160 STBC, Two Antennas, M0.1 to M9.1
802.11ac - VHT160 STBC. Three Antennas, M0.1 to M9.1
802.11ac - VHT160 STBC, Four Antennas, M0.1 to M9.1
```



The following antennas are supported by this product series. The data included in this report represent the worst case data for all antennas.

Radio	Frequency	HOST PID   Part Number - Please align Host(s) with antenna(s)	ANTENNA PID   Part Number	Antenna Type	Antenna Gain (includes antenna cable loss)
2.4 GHz BLE	2.4 GHz	TX/RX: Internal	BLE	Single port, single band omni	2.5 dBi
WIFI: 5 GHz XOR	5 GHz	Micro-Cell: Intnernal	NA Quad port, single band directional		5 dBi
WIFI: 2.4GHz XOR & 5 GHz Only	2.4 & 5 GHz	Macro-Cell: Internal	NA	Qual port, dual band Omni	2.5 dBi/3.5 dBi
WIFI: RX Only 2.4GHz XOR & 5 GHz XOR	2.4 & 5 GHz	Location Antenna Array	NA	Qual port   Circular Array + Omni Elements	RX Only



## **Section 3: Result Summary**

## 3.1 Results Summary Table

## **Conducted emissions**

Basic Standard	Technical Requirements / Details	Result
FCC 15.407	99% & 26 dB Bandwidth:  The 99% occupied bandwidth is the frequency bandwidth such that, below its lower and above its upper frequency limits, the mean powers are each equal to 0.5% of the total mean power of the given emission. There is no limit for 99% OBW.  The 26 dB emission is the width of the emission that is constrained by the frequencies associated with the two outermost amplitude points (upper and lower frequencies) that are attenuated by 26 dB relative to the maximum level measured in the fundamental emission.	Pass
FCC 15.407	Output Power:  15.407: (i) For an outdoor access point operating in the band 5.15-5.25 GHz, the maximum conducted output power over the frequency band of operation shall not exceed 1 W provided the maximum antenna gain does not exceed 6 dBi. If transmitting antennas of directional gain greater than 6 dBi are used, the maximum conducted output power shall be reduced by the amount in dB that the directional gain of the antenna exceeds 6 dBi. The maximum e.i.r.p. at any elevation angle above 30 degrees as measured from the horizon must not exceed 125 mW (21 dBm).  (ii) For an indoor access point operating in the band 5.15-5.25 GHz, the maximum conducted output power over the frequency band of operation shall not exceed 1 W provided the maximum antenna gain does not exceed 6 dBi. If transmitting antennas of directional gain greater than 6 dBi are used, the maximum conducted output power shall be reduced by the amount in dB that the directional gain of the antenna exceeds 6 dBi.	Pass
FCC 15.407	Power Spectral Density: 15.407 The maximum power spectral density shall not exceed 17 dBm in any 1 megahertz band. If transmitting antennas of directional gain greater than 6 dBi are used, both the maximum conducted output power and the maximum power spectral density shall be reduced by the amount in dB that the directional gain of the antenna exceeds 6 dBi.	Pass
FCC 15.407	Conducted Spurious Emissions / Band-Edge: For transmitters operating in the 5.15-5.25 GHz band: all emissions outside of the 5.15-5.25 GHz band shall not exceed an EIRP of -27dBm/MHz.	Pass
FCC 15.407 FCC 15.209 FCC 15.205	Restricted band: Unwanted emissions falling within the restricted bands, as defined in FCC 15.205 (a) must also comply with the radiated emission limits specified in FCC 15.209 (a).	Pass

Page No: 10 of 72



**Radiated Emissions (General requirements)** 

Basic Standard	Technical Requirements / Details	Result
FCC 15.209 FCC 15.205	TX Spurious Emissions:  Except as provided elsewhere in this subpart, the emissions from an intentional radiator shall not exceed the field strength levels specified in the filed strength limits table in this section.	Pass
FCC 15.207	AC conducted Emissions:  Except when the requirements applicable to a given device state otherwise, for any radio apparatus equipped to operate from the public utility AC power supply, either directly or indirectly (such as with a battery charger), the radio frequency voltage of emissions conducted back onto the AC power lines in the frequency range of 0.15 MHz to 30 MHz shall not exceed the limits shown in the table in these sections. The more stringent limit applies at the frequency range boundaries.	Pass

<sup>\*</sup> MPE calculation is recorded in a separate report



## **Section 4: Sample Details**

Note: Each sample was evaluated to ensure that its condition was suitable to be used as a test sample prior to the commencement of testing.

#### 4.1 Sample Details

Sample No.	Equipment Details	Manufacturer	Hardware Rev.	Firmware Rev.	Software Rev.	Serial Number
S01	AIR-AP4800-B-K9	Cisco Systems	P2	9.1.8.1	build-lnx-064	FOC21291N04
S02*	AIR-PWR50 341-100460-001	Delta	A0	NA	NA	DAB2016S1GQ

<sup>(\*)</sup> S02 is support equipment Power supply for EUT S01

#### 4.2 System Details

System #	Description	Samples
1	AIR-AP4800-B-K9	S01
2	AIR-PWR50 341-100460-001	S02

## 4.3 Mode of Operation Details

Mode#	Description	Comments
1 Continuous Transmitting C		Continuous Transmitting ≥98% duty cycle

All measurements were made in accordance with

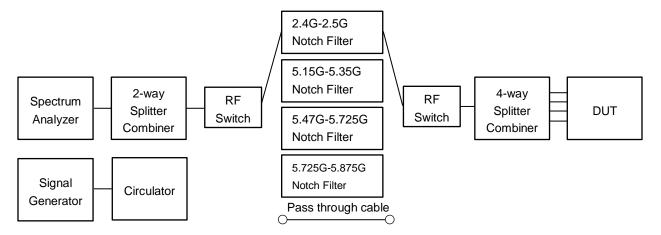
- ANSI C63.10:2013
- KDB 789033 D02 General UNII Test Procedures New Rules v02r01
- KDB 662911 D01 Multiple Transmitter Output v02r01

Page No: 12 of 72



## **Appendix A: Emission Test Results**

# Conducted Test Setup Diagram



# **Target Maximum Channel Power**

The following table details the maximum supported Total Channel Power for all operating modes.

	Maximum Channel Power (dBm)				
	Fre	Frequency (MHz)			
Operating Mode	5180	5240			
Non HT20, 6 to 54 Mbps	21	22	21		
Non HT20 Beam Forming, 6 to 54 Mbps	19	22	20		
HT/VHT20, M0 to M23, M0 to M9 1-4ss	22	22	21		
HT/VHT20 Beam Forming, M0 to M23, M0 to M9 1-4ss	22	22	21		
HT/VHT20 STBC, M0 to M7	22	22	21		
	5190	5230			
Non HT40 Duplicate, 6 to 54 Mbps	19	23			
HT/VHT40, M0 to M23, M0 to M9 1-4ss	21	21			
HT/VHT40 Beam Forming, M0 to M23, M0 to M9 1-4ss	20	21			
HT/VHT40 STBC, M0 to M7	21	21			
	5210				
Non HT80 Duplicate, 6 to 54 Mbps	18				
VHT80, M0 to M9, M0 to M9 1-2ss	20				
VHT80 Beam Forming, M0 to M23, M0 to M9 1-4ss	19				
VHT80 STBC, M0 to M9 2ss	20				

RadioTest Report No: EDCS - 12749692



## A.1 99% and 26dB Bandwidth

**FCC 15.407** The 99% occupied bandwidth is the frequency bandwidth such that, below its lower and above its upper frequency limits, the mean powers are each equal to 0.5% of the total mean power of the given emission. There is no limit for 99% OBW.

The 26 dB emission is the width of the emission that is constrained by the frequencies associated with the two outermost amplitude points (upper and lower frequencies) that are attenuated by 26 dB relative to the maximum level measured in the fundamental emission.

#### **Test Procedure**

Ref. ANSI C63.10: 2013 Section 6.9.3

99% E	3W	and	<b>EBW</b>	(-26dB)	١
-------	----	-----	------------	---------	---

Test Procedure

- 1. Set the radio in the continuous transmitting mode.
- 2. Allow the trace to stabilize.
- 3. Setting the x-dB bandwidth mode to -26dB and OBW power function to 99% within the measurement set up function.
- 4. Select the automatic OBW measurement function of an instrument to perform bandwidth measurement.
- 5. Capture graphs and record pertinent measurement data.

Ref. ANSI C63.10: 2013 Section 6.9.3

# 99% BW and EBW (-26dB)

Test parameters

Span =  $1.5 \times to 5.0 \text{ times OBW}$ 

RBW = approx. 1% to 5% of the OBW

VBW ≥ 3 x RBW

Detector = Peak or where practical sample shall be used

Trace = Max. Hold

System Number	Description	Samples	System under test	Support equipment
4	EUT	S01	$\checkmark$	
7	1 Support S	S02		<b>✓</b>

Tested By :	Date of testing:
Jose Aguirre	1-Nov-17 - 20-Mar-18
Test Result · PASS	

See Appendix C for list of test equipment

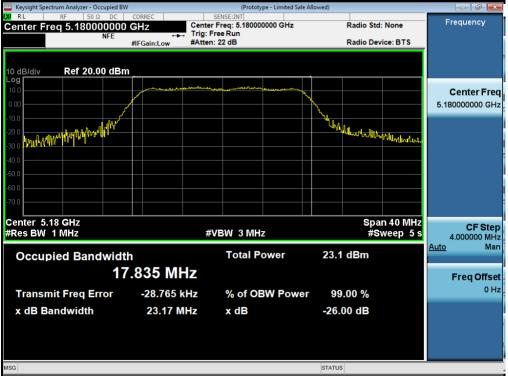
Page No: 14 of 72



Frequency (MHz)	Mode	Data Rate (Mbps)	26dB BW (MHz)	99% BW (MHz)
F400	Non HT20, 6 to 54 Mbps	6	23.2	17.835
5180	HT/VHT20, M0 to M23, M0 to M9 1-4ss	m0	22.2	18.484
5400	Non HT40 Duplicate, 6 to 54 Mbps	6	44.2	37.117
5190	HT/VHT40, M0 to M23, M0 to M9 1-4ss	m0	43.6	36.766
5040	Non HT80 Duplicate, 6 to 54 Mbps	6	83.6	76.388
5210	VHT80, M0 to M23, M0 to M9 1-4ss	m0x1	82.5	76.476
5000	Non HT20, 6 to 54 Mbps	6	21.8	17.864
5220	HT/VHT20, M0 to M23, M0 to M9 1-4ss	m0	22.3	18.471
5000	Non HT40 Duplicate, 6 to 54 Mbps	6	68.1	37.495
5230	HT/VHT40, M0 to M23, M0 to M9 1-4ss	m0	43.3	36.773
F240	Non HT20, 6 to 54 Mbps	6	21.8	17.868
5240	HT/VHT20, M0 to M23, M0 to M9 1-4ss	m0	22.3	18.484



26dB / 99% Bandwidth, 5180 MHz, Non HT20, 6 to 54 Mbps



RadioTest Report No: EDCS - 12749692



# A.2 Maximum Conducted Output Power/ Power Spectral Density

**15.407** (i) For an outdoor access point operating in the band 5.15-5.25 GHz, the maximum conducted output power over the frequency band of operation shall not exceed 1 W provided the maximum antenna gain does not exceed 6 dBi. In addition, the maximum power spectral density shall not exceed 17 dBm in any 1 megahertz band. If transmitting antennas of directional gain greater than 6 dBi are used, both the maximum conducted output power and the maximum power spectral density shall be reduced by the amount in dB that the directional gain of the antenna exceeds 6 dBi. The maximum e.i.r.p. at any elevation angle above 30 degrees as measured from the horizon must not exceed 125 mW (21 dBm).

(ii) For an indoor access point operating in the band 5.15-5.25 GHz, the maximum conducted output power over the frequency band of operation shall not exceed 1 W provided the maximum antenna gain does not exceed 6 dBi. In addition, the maximum power spectral density shall not exceed 17 dBm in any 1 megahertz band. If transmitting antennas of directional gain greater than 6 dBi are used, both the maximum conducted output power and the maximum power spectral density shall be reduced by the amount in dB that the directional gain of the antenna exceeds 6 dBi.

#### **Test Procedure**

Ref. KDB 789033 D02 General UNII Test Procedures New Rules v02r01 ANSI C63.10: 2013

#### **Output Power**

Test Procedure

- 1. Set the radio in the continuous transmitting mode at full power
- 2. Compute power by integrating the spectrum across the EBW (or alternatively entire 99% OBW) of the signal using the instrument's band power measurement function. The integration shall be performed using the spectrum analyzer band-power measurement function with band limits set equal to the EBW or the OBW band edges.
- 3. Capture graphs and record pertinent measurement data.

Ref. KDB 789033 D02 General UNII Test Procedures New Rules v02r01 ANSI C63.10: 2013 section 12.3.2.2 Method SA-1

ANSI C63.10: 2013 section 12.3.2.2 Method SA-1
Output Power
Test parameters
Span = >1.5 times the OBW
RBW = 1MHz
VBW ≥ 3 x RBW
Sweep = Auto couple
Detector = sample
Trace - Trace Average 100

The "measure-and-sum technique" is used for measuring in-band transmit power of a device. In the measure-and-sum approach, the conducted emission level is measured at each antenna port. The measured results at the various antenna ports are then summed mathematically to determine the total emission level from the device. Summing is performed in linear power units. (See ANSI C63.10 section 14.3.2.2)

System Number	Description	Samples	System under test	Support equipment
4	EUT	S01	Ŋ	
1	Support	S02		$\checkmark$

<b>Page No:</b> 17 of 72
--------------------------

RadioTest Report No: **EDCS – 12749692** 



Tested By :	Date of testing:
Jose Aguirre	1-Nov-17 - 20-Mar-18
Test Result : PASS	

See Appendix C for list of test equipment

Page No: 18 of 72



**Maximum Output Power** 

	Maximum Output Power				1					
Frequency (MHz)	Mode	Tx Paths	Correlated Antenna Gain (dBi)	Tx 1 Max Power (dBm)	Tx 2 Max Power (dBm)	Tx 3 Max Power (dBm)	Tx 4 Max Power (dBm)	Total Tx Channel Power (dBm)	Limit (dBm)	Margin (dB)
	Non HT20, 6 to 54 Mbps	1	4	14.6				14.6	30.0	15.4
	Non HT20, 6 to 54 Mbps	2	4	14.6	15.6			18.1	30.0	11.9
	Non HT20, 6 to 54 Mbps	3	4	14.6	15.6	15.5		20.0	30.0	10.0
	Non HT20, 6 to 54 Mbps	4	4	14.6	15.6	15.5	15.8	21.4	30.0	8.6
	Non HT20 Beam Forming, 6 to 54 Mbps	2	7	14.6	15.6			18.1	29.0	10.9
	Non HT20 Beam Forming, 6 to 54 Mbps	3	9	13.8	14.2	14.2		18.8	27.0	8.2
	Non HT20 Beam Forming, 6 to 54 Mbps	4	10	9.4	10.0	9.9	10.0	15.9	26.0	10.1
	HT/VHT20, M0 to M7, M0 to M9 1ss	1	4	15.1				15.1	30.0	14.9
	HT/VHT20, M0 to M7, M0 to M9 1ss	2	4	15.1	15.7			18.4	30.0	11.6
	HT/VHT20, M0 to M7, M0 to M9 1ss	3	4	15.1	15.7	15.6		20.2	30.0	9.8
	HT/VHT20, M0 to M7, M0 to M9 1ss	4	4	15.1	15.7	15.6	16.0	21.6	30.0	8.4
	HT/VHT20, M8 to M15, M0 to M9 2ss	2	4	15.1	15.7			18.4	30.0	11.6
	HT/VHT20, M8 to M15, M0 to M9 2ss	3	4	15.1	15.7	15.6		20.2	30.0	9.8
5180	HT/VHT20, M8 to M15, M0 to M9 2ss	4	4	15.1	15.7	15.6	16.0	21.6	30.0	8.4
5	HT/VHT20, M16 to M23, M0 to M9 3ss	3	4	15.1	15.7	15.6		20.2	30.0	9.8
	HT/VHT20, M16 to M23, M0 to M9 3ss	4	4	15.1	15.7	15.6	16.0	21.6	30.0	8.4
	HT/VHT20 Beam Forming, M0 to M7, M0 to M9 1ss	2	7	15.1	15.7			18.4	29.0	10.6
	HT/VHT20 Beam Forming, M0 to M7, M0 to M9 1ss	3	9	14.0	14.3	14.4		19.0	27.0	8.0
	HT/VHT20 Beam Forming, M0 to M7, M0 to M9 1ss	4	10	9.7	10.3	10.2	10.3	16.2	26.0	9.8
	HT/VHT20 Beam Forming, M8 to M15, M0 to M9 2ss	2	4	15.1	15.7			18.4	30.0	11.6
	HT/VHT20 Beam Forming, M8 to M15, M0 to M9 2ss	3	6	15.1	15.7	15.6		20.2	30.0	9.8
	HT/VHT20 Beam Forming, M8 to M15, M0 to M9 2ss	4	7	13.9	15.6	14.5	14.8	20.8	29.0	8.2
	HT/VHT20 Beam Forming, M16 to M23, M0 to M9 3ss	3	4	15.1	15.7	15.6		20.2	30.0	9.8
	HT/VHT20 Beam Forming, M16 to M23, M0 to M9 3ss	4	5	15.1	15.7	15.6	16.0	21.6	30.0	8.4
	HT/VHT20 STBC, M0 to M7	2	4	15.1	15.7			18.4	30.0	11.6
	HT/VHT20 STBC, M0 to M7	3	4	15.1	15.7	15.6		20.2	30.0	9.8
	HT/VHT20 STBC, M0 to M7	4	4	15.1	15.7	15.6	16.0	21.6	30.0	8.4
	Non HT40 Duplicate, 6 to 54 Mbps	1	4	13.8				13.8	29.9	16.1
	Non HT40 Duplicate, 6 to 54 Mbps	2	4	12.7	13.2			16.0	29.9	13.9
	Non HT40 Duplicate, 6 to 54 Mbps	3	4	12.7	13.2	13.5		17.9	29.9	12.0
90	Non HT40 Duplicate, 6 to 54 Mbps	4	4	12.7	13.2	13.5	13.1	19.2	29.9	10.7
518	HT/VHT40, M0 to M7, M0 to M9 1ss	1	4	15.0				15.0	29.9	14.9
	HT/VHT40, M0 to M7, M0 to M9 1ss	2	4	15.0	15.6			18.3	29.9	11.6
	HT/VHT40, M0 to M7, M0 to M9 1ss	3	4	13.9	15.6	14.8		19.6	29.9	10.3
	HT/VHT40, M0 to M7, M0 to M9 1ss	4	4	13.9	15.6	14.8	14.4	20.7	29.9	9.2

Page No: 19 of 72



	HT/VHT40, M8 to M15, M0 to M9 2ss	2	4	15.0	15.6			18.3	29.9	11.6
	HT/VHT40, M8 to M15, M0 to M9 2ss	3	4	13.9	15.6	14.8		19.6	29.9	10.3
	HT/VHT40, M8 to M15, M0 to M9 2ss	4	4	13.9	15.6	14.8	14.4	20.7	29.9	9.2
	HT/VHT40, M16 to M23, M0 to M9 3ss	3	4	13.9	15.6	14.8		19.6	29.9	10.3
	HT/VHT40, M16 to M23, M0 to M9 3ss	4	4	13.9	15.6	14.8	14.4	20.7	29.9	9.2
	HT/VHT40 Beam Forming, M0 to M7, M0 to M9 1ss	2	7	13.9	14.4			17.2	28.9	11.7
	HT/VHT40 Beam Forming, M0 to M7, M0 to M9 1ss	3	9	11.8	12.3	12.6		17.0	26.9	9.9
	HT/VHT40 Beam Forming, M0 to M7, M0 to M9 1ss	4	10	8.7	9.4	9.4	9.1	15.2	25.9	10.7
	HT/VHT40 Beam Forming, M8 to M15, M0 to M9 2ss	2	4	15.0	15.6			18.3	29.9	11.6
	HT/VHT40 Beam Forming, M8 to M15, M0 to M9 2ss	3	6	13.9	14.4	14.7		19.1	29.9	10.8
	HT/VHT40 Beam Forming, M8 to M15, M0 to M9 2ss	4	7	11.8	12.3	12.6	12.0	18.2	28.9	10.7
	HT/VHT40 Beam Forming, M16 to M23, M0 to M9 3ss	3	4	13.9	15.6	14.8		19.6	29.9	10.3
	HT/VHT40 Beam Forming, M16 to M23, M0 to M9 3ss	4	5	13.9	14.4	14.7	13.2	20.1	29.9	9.8
	HT/VHT40 STBC, M0 to M7	2	4	15.0	15.6			18.3	29.9	11.6
	HT/VHT40 STBC, M0 to M7	3	4	13.9	15.6	14.8		19.6	29.9	10.3
	HT/VHT40 STBC, M0 to M7	4	4	13.9	15.6	14.8	14.4	20.7	29.9	9.2
	Non HT80 Duplicate, 6 to 54 Mbps	1	4	14.2				14.2	29.8	15.6
	Non HT80 Duplicate, 6 to 54 Mbps	2	4	13.0	13.5			16.3	29.8	13.5
	Non HT80 Duplicate, 6 to 54 Mbps	3	4	12.0	12.3	12.5		17.0	29.8	12.8
	Non HT80 Duplicate, 6 to 54 Mbps	4	4	12.0	12.3	12.5	12.3	18.3	29.8	11.5
	VHT80, M0 to M9 1ss	1	4	14.9				14.9	29.8	14.9
	VHT80, M0 to M9 1ss	2	4	14.9	15.3			18.1	29.8	11.7
	VHT80, M0 to M9 1ss	3	4	13.7	15.2	14.2		19.2	29.8	10.6
	VHT80, M0 to M9 1ss	4	4	13.8	14.1	14.3	12.9	19.8	29.8	10.0
	VHT80, M0 to M9 2ss	2	4	14.9	15.3			18.1	29.8	11.7
	VHT80, M0 to M9 2ss	3	4	13.7	15.2	14.2		19.2	29.8	10.6
	VHT80, M0 to M9 2ss	4	4	13.8	14.1	14.3	12.9	19.8	29.8	10.0
10	VHT80, M0 to M9 3ss	3	4	13.7	15.2	14.2		19.2	29.8	10.6
5210	VHT80, M0 to M9 3ss	4	4	13.8	14.1	14.3	12.9	19.8	29.8	10.0
	VHT80 Beam Forming, M0 to M7, M0 to M9 1ss	2	7	13.8	14.1			17.0	28.8	11.8
	VHT80 Beam Forming, M0 to M7, M0 to M9 1ss	3	9	9.5	9.8	10.0		14.5	26.8	12.3
	VHT80 Beam Forming, M0 to M7, M0 to M9 1ss	4	10	7.6	7.9	7.9	7.6	13.8	25.8	12.0
	VHT80 Beam Forming, M8 to M15, M0 to M9 2ss	2	4	14.9	15.3			18.1	29.8	11.7
	VHT80 Beam Forming, M8 to M15, M0 to M9 2ss	3	6	12.6	13.0	13.2		17.7	29.8	12.1
	VHT80 Beam Forming, M8 to M15, M0 to M9 2ss	4	7	10.5	10.8	10.9	10.5	16.7	28.8	12.1
	VHT80 Beam Forming, M16 to M23, M0 to M9 3ss	3	4	13.7	15.2	14.2		19.2	29.8	10.6
	VHT80 Beam Forming, M16 to M23, M0 to M9 3ss	4	5	12.6	13.0	13.2	12.8	18.9	29.8	10.9
	VHT80 STBC, M0 to M9 2ss	2	4	14.9	15.3			18.1	29.8	11.7
	VHT80 STBC, M0 to M9 2ss	3	4	13.7	15.2	14.2		19.2	29.8	10.6
	VHT80 STBC, M0 to M9 2ss	4	4	13.8	14.1	14.3	12.9	19.8	29.8	10.0

Page No: 20 of 72



	N LITOO O to E4 MIL									
۱ <u>ا</u>	Non HT20, 6 to 54 Mbps	1	4	15.1				15.1	30.0	14.9
	Non HT20, 6 to 54 Mbps	2	4	15.1	15.7			18.4	30.0	11.6
_!	Non HT20, 6 to 54 Mbps	3	4	15.1	15.7	15.7		20.3	30.0	9.7
<u> </u>	Non HT20, 6 to 54 Mbps	4	4	15.1	15.7	15.7	15.8	21.6	30.0	8.4
	Non HT20 Beam Forming, 6 to 54 Mbps	2	7	15.1	15.7			18.4	29.0	10.6
_!	Non HT20 Beam Forming, 6 to 54 Mbps	3	9	15.1	15.7	15.7		20.3	27.0	6.7
ľ	Non HT20 Beam Forming, 6 to 54 Mbps	4	10	15.1	15.7	15.7	15.8	21.6	26.0	4.4
_!	HT/VHT20, M0 to M7, M0 to M9 1ss	1	4	15.3				15.3	30.0	14.7
	HT/VHT20, M0 to M7, M0 to M9 1ss	2	4	15.3	15.9			18.6	30.0	11.4
	HT/VHT20, M0 to M7, M0 to M9 1ss	3	4	15.3	15.9	15.9		20.5	30.0	9.5
	HT/VHT20, M0 to M7, M0 to M9 1ss	4	4	15.3	15.9	15.9	15.9	21.8	30.0	8.2
	HT/VHT20, M8 to M15, M0 to M9 2ss	2	4	15.3	15.9			18.6	30.0	11.4
	HT/VHT20, M8 to M15, M0 to M9 2ss	3	4	15.3	15.9	15.9		20.5	30.0	9.5
5220	HT/VHT20, M8 to M15, M0 to M9 2ss	4	4	15.3	15.9	15.9	15.9	21.8	30.0	8.2
1 2	HT/VHT20, M16 to M23, M0 to M9 3ss	3	4	15.3	15.9	15.9		20.5	30.0	9.5
	HT/VHT20, M16 to M23, M0 to M9 3ss	4	4	15.3	15.9	15.9	15.9	21.8	30.0	8.2
	HT/VHT20 Beam Forming, M0 to M7, M0 to M9 1ss	2	7	15.3	15.9			18.6	29.0	10.4
_!	HT/VHT20 Beam Forming, M0 to M7, M0 to M9 1ss	3	9	15.3	15.9	15.9		20.5	27.0	6.5
	HT/VHT20 Beam Forming, M0 to M7, M0 to M9 1ss	4	10	15.3	15.9	15.9	15.9	21.8	26.0	4.2
	HT/VHT20 Beam Forming, M8 to M15, M0 to M9 2ss	2	4	15.3	15.9			18.6	30.0	11.4
_!	HT/VHT20 Beam Forming, M8 to M15, M0 to M9 2ss	3	6	15.3	15.9	15.9		20.5	30.0	9.5
	HT/VHT20 Beam Forming, M8 to M15, M0 to M9 2ss	4	7	15.3	15.9	15.9	15.9	21.8	29.0	7.2
!	HT/VHT20 Beam Forming, M16 to M23, M0 to M9 3ss	3	4	15.3	15.9	15.9		20.5	30.0	9.5
_!	HT/VHT20 Beam Forming, M16 to M23, M0 to M9 3ss	4	5	15.3	15.9	15.9	15.9	21.8	30.0	8.2
_!	HT/VHT20 STBC, M0 to M7	2	4	15.3	15.9			18.6	30.0	11.4
ľ	HT/VHT20 STBC, M0 to M7	3	4	15.3	15.9	15.9		20.5	30.0	9.5
	HT/VHT20 STBC, M0 to M7	4	4	15.3	15.9	15.9	15.9	21.8	30.0	8.2
ľ	Non HT40 Duplicate, 6 to 54 Mbps	1	4	16.1				16.1	29.9	13.8
	Non HT40 Duplicate, 6 to 54 Mbps	2	4	16.1	16.7			19.4	29.9	10.5
ı	Non HT40 Duplicate, 6 to 54 Mbps	3	4	16.1	16.7	16.9		21.4	29.9	8.5
ı	Non HT40 Duplicate, 6 to 54 Mbps	4	4	16.1	16.7	16.9	16.4	22.6	29.9	7.3
ľ	HT/VHT40, M0 to M7, M0 to M9 1ss	1	4	14.5				14.5	29.9	15.4
	HT/VHT40, M0 to M7, M0 to M9 1ss	2	4	14.5	15.5			18.0	29.9	11.9
	HT/VHT40, M0 to M7, M0 to M9 1ss	3	4	14.5	15.5	15.8		20.1	29.9	9.8
5230	HT/VHT40, M0 to M7, M0 to M9 1ss	4	4	14.5	15.5	15.8	15.4	21.3	29.9	8.6
נז	HT/VHT40, M8 to M15, M0 to M9 2ss	2	4	14.5	15.5			18.0	29.9	11.9
ı	HT/VHT40, M8 to M15, M0 to M9 2ss	3	4	14.5	15.5	15.8		20.1	29.9	9.8
	HT/VHT40, M8 to M15, M0 to M9 2ss	4	4	14.5	15.5	15.8	15.4	21.3	29.9	8.6
ı	HT/VHT40, M16 to M23, M0 to M9 3ss	3	4	14.5	15.5	15.8		20.1	29.9	9.8
ľ	HT/VHT40, M16 to M23, M0 to M9 3ss	4	4	14.5	15.5	15.8	15.4	21.3	29.9	8.6
ı	HT/VHT40 Beam Forming, M0 to M7, M0 to M9 1ss	2	7	14.5	15.5			18.0	28.9	10.9
ı	HT/VHT40 Beam Forming, M0 to M7, M0 to M9 1ss	3	9	14.5	15.5	15.8		20.1	26.9	6.8

Page No: 21 of 72

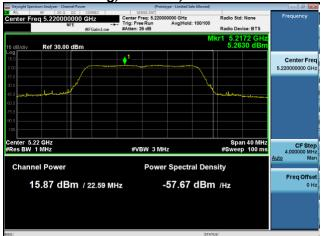


	HT/VHT40 Beam Forming, M0 to M7, M0 to M9 1ss	4	10	13.8	15.5	14.6	14.3	20.6	25.9	5.3
	HT/VHT40 Beam Forming, M8 to M15, M0 to M9 2ss	2	4	14.5	15.5			18.0	29.9	11.9
	HT/VHT40 Beam Forming, M8 to M15, M0 to M9 2ss	3	6	14.5	15.5	15.8		20.1	29.9	9.8
	HT/VHT40 Beam Forming, M8 to M15, M0 to M9 2ss	4	7	14.5	15.5	15.8	15.4	21.3	28.9	7.6
	HT/VHT40 Beam Forming, M16 to M23, M0 to M9 3ss	3	4	14.5	15.5	15.8		20.1	29.9	9.8
	HT/VHT40 Beam Forming, M16 to M23, M0 to M9 3ss	4	5	14.5	15.5	15.8	15.4	21.3	29.9	8.6
	HT/VHT40 STBC, M0 to M7	2	4	14.5	15.5			18.0	29.9	11.9
	HT/VHT40 STBC, M0 to M7	3	4	14.5	15.5	15.8		20.1	29.9	9.8
	HT/VHT40 STBC, M0 to M7	4	4	14.5	15.5	15.8	15.4	21.3	29.9	8.6
	Non HT20, 6 to 54 Mbps	1	4	15.0				15.0	30.0	15.0
	Non HT20, 6 to 54 Mbps	2	4	15.0	15.4			18.2	30.0	11.8
	Non HT20, 6 to 54 Mbps	3	4	15.0	15.4	15.4		20.0	30.0	10.0
	Non HT20, 6 to 54 Mbps	4	4	15.0	15.4	15.4	15.3	21.3	30.0	8.7
	Non HT20 Beam Forming, 6 to 54 Mbps	2	7	15.0	15.4			18.2	29.0	10.8
	Non HT20 Beam Forming, 6 to 54 Mbps	3	9	15.0	15.4	15.4		20.0	27.0	7.0
	Non HT20 Beam Forming, 6 to 54 Mbps	4	10	13.8	15.4	14.2	14.1	20.4	26.0	5.6
	HT/VHT20, M0 to M7, M0 to M9 1ss	1	4	15.2				15.2	30.0	14.8
	HT/VHT20, M0 to M7, M0 to M9 1ss	2	4	15.2	15.6			18.4	30.0	11.6
	HT/VHT20, M0 to M7, M0 to M9 1ss	3	4	15.2	15.6	15.6		20.2	30.0	9.8
	HT/VHT20, M0 to M7, M0 to M9 1ss	4	4	15.2	15.6	15.6	15.5	21.5	30.0	8.5
	HT/VHT20, M8 to M15, M0 to M9 2ss	2	4	15.2	15.6			18.4	30.0	11.6
	HT/VHT20, M8 to M15, M0 to M9 2ss	3	4	15.2	15.6	15.6		20.2	30.0	9.8
5240	HT/VHT20, M8 to M15, M0 to M9 2ss	4	4	15.2	15.6	15.6	15.5	21.5	30.0	8.5
ω	HT/VHT20, M16 to M23, M0 to M9 3ss	3	4	15.2	15.6	15.6		20.2	30.0	9.8
	HT/VHT20, M16 to M23, M0 to M9 3ss	4	4	15.2	15.6	15.6	15.5	21.5	30.0	8.5
	HT/VHT20 Beam Forming, M0 to M7, M0 to M9 1ss	2	7	15.2	15.6			18.4	29.0	10.6
	HT/VHT20 Beam Forming, M0 to M7, M0 to M9 1ss	3	9	15.2	15.6	15.6		20.2	27.0	6.8
	HT/VHT20 Beam Forming, M0 to M7, M0 to M9 1ss	4	10	14.0	15.4	14.4	14.2	20.6	26.0	5.4
	HT/VHT20 Beam Forming, M8 to M15, M0 to M9 2ss	2	4	15.2	15.6			18.4	30.0	11.6
	HT/VHT20 Beam Forming, M8 to M15, M0 to M9 2ss	3	6	15.2	15.6	15.6		20.2	30.0	9.8
	HT/VHT20 Beam Forming, M8 to M15, M0 to M9 2ss	4	7	15.2	15.6	15.6	15.5	21.5	29.0	7.5
	HT/VHT20 Beam Forming, M16 to M23, M0 to M9 3ss	3	4	15.2	15.6	15.6		20.2	30.0	9.8
	HT/VHT20 Beam Forming, M16 to M23, M0 to M9 3ss	4	5	15.2	15.6	15.6	15.5	21.5	30.0	8.5
	HT/VHT20 STBC, M0 to M7	2	4	15.2	15.6			18.4	30.0	11.6
	HT/VHT20 STBC, M0 to M7	3	4	15.2	15.6	15.6		20.2	30.0	9.8
	HT/VHT20 STBC, M0 to M7	4	4	15.2	15.6	15.6	15.5	21.5	30.0	8.5



# Maximum Transmit Output Power, 5220 MHz, HT/VHT20 Beam Forming, M0 to M7, M0 to M9 1ss





## Antenna A Antenna B





Antenna C Antenna D



**Power Spectral Density** 

1	Power Spectral Density									
Frequency (MHz)	Mode	Tx Paths	Correlated Antenna Gain (dBi)	Tx 1 PSD (dBm/MHz)	Tx 2 PSD (dBm/MHz)	Tx 3 PSD (dBm/MHz)	Tx 4 PSD (dBm/MHz)	Total PSD (dBm/MHz)	Limit (dBm/MHz)	Margin (dB)
	Non HT20, 6 to 54 Mbps	1	4	4.2				4.2	17.0	12.8
	Non HT20, 6 to 54 Mbps	2	7	4.2	4.9			7.6	16.0	8.4
	Non HT20, 6 to 54 Mbps	3	9	4.2	4.9	4.8		9.4	14.0	4.6
	Non HT20, 6 to 54 Mbps	4	10	4.2	4.9	4.8	5.0	10.8	13.0	2.2
	Non HT20 Beam Forming, 6 to 54 Mbps	2	7	4.2	4.9			7.6	16.0	8.4
	Non HT20 Beam Forming, 6 to 54 Mbps	3	9	3.3	3.6	3.8		8.3	14.0	5.7
	Non HT20 Beam Forming, 6 to 54 Mbps	4	10	-1.0	-0.4	-0.3	-0.4	5.5	13.0	7.5
	HT/VHT20, M0 to M7, M0 to M9 1ss	1	4	4.3				4.3	17.0	12.7
	HT/VHT20, M0 to M7, M0 to M9 1ss	2	7	4.3	4.7			7.5	16.0	8.5
	HT/VHT20, M0 to M7, M0 to M9 1ss	3	9	4.3	4.7	5.0		9.4	14.0	4.6
	HT/VHT20, M0 to M7, M0 to M9 1ss	4	10	4.3	4.7	5.0	5.1	10.8	13.0	2.2
	HT/VHT20, M8 to M15, M0 to M9 2ss	2	4	4.3	4.7			7.5	17.0	9.5
0	HT/VHT20, M8 to M15, M0 to M9 2ss	3	6	4.3	4.7	5.0		9.4	17.0	7.6
5180	HT/VHT20, M8 to M15, M0 to M9 2ss	4	7	4.3	4.7	5.0	5.1	10.8	16.0	5.2
4)	HT/VHT20, M16 to M23, M0 to M9 3ss	3	4	4.3	4.7	5.0		9.4	17.0	7.6
	HT/VHT20, M16 to M23, M0 to M9 3ss	4	5	4.3	4.7	5.0	5.1	10.8	17.0	6.2
	HT/VHT20 Beam Forming, M0 to M7, M0 to M9 1ss	2	7	4.3	4.7			7.5	16.0	8.5
	HT/VHT20 Beam Forming, M0 to M7, M0 to M9 1ss	3	9	3.1	3.4	3.5		8.1	14.0	5.9
	HT/VHT20 Beam Forming, M0 to M7, M0 to M9 1ss	4	10	-1.2	-0.6	-0.6	-0.4	5.3	13.0	7.7
	HT/VHT20 Beam Forming, M8 to M15, M0 to M9 2ss	2	4	4.3	4.7			7.5	17.0	9.5
	HT/VHT20 Beam Forming, M8 to M15, M0 to M9 2ss	3	6	4.3	4.7	5.0		9.4	17.0	7.6
	HT/VHT20 Beam Forming, M8 to M15, M0 to M9 2ss	4	7	3.0	5.1	4.0	3.9	10.1	16.0	5.9
	HT/VHT20 Beam Forming, M16 to M23, M0 to M9 3ss	3	4	4.3	4.7	5.0		9.4	17.0	7.6
	HT/VHT20 Beam Forming, M16 to M23, M0 to M9 3ss	4	5	4.3	4.7	5.0	5.1	10.8	17.0	6.2
	HT/VHT20 STBC, M0 to M7	2	4	4.3	4.7			7.5	17.0	9.5
	HT/VHT20 STBC, M0 to M7	3	6	4.3	4.7	5.0		9.4	17.0	7.6
	HT/VHT20 STBC, M0 to M7	4	7	4.3	4.7	5.0	5.1	10.8	16.0	5.2
	Non HT40 Duplicate, 6 to 54 Mbps	1	4	0.4				0.4	16.9	16.5
	Non HT40 Duplicate, 6 to 54 Mbps	2	7	-0.7	-0.1			2.6	15.9	13.3
0	Non HT40 Duplicate, 6 to 54 Mbps	3	9	-0.7	-0.1	0.4		4.7	13.9	9.2
5190	Non HT40 Duplicate, 6 to 54 Mbps	4	10	-0.7	-0.1	0.4	-0.5	5.8	12.9	7.1
4,	HT/VHT40, M0 to M7, M0 to M9 1ss	1	4	1.2				1.2	16.9	15.7
	HT/VHT40, M0 to M7, M0 to M9 1ss	2	7	1.2	2.0			4.6	15.9	11.3
	HT/VHT40, M0 to M7, M0 to M9 1ss	3	9	0.2	1.7	1.0		5.8	13.9	8.1

Page No: 24 of 72



	HT/VHT40, M0 to M7, M0 to M9 1ss	4	10	0.2	1.7	1.0	0.8	7.0	12.9	5.9
	HT/VHT40, M8 to M15, M0 to M9 2ss	2	4	1.2	2.0			4.6	16.9	12.3
	HT/VHT40, M8 to M15, M0 to M9 2ss	3	6	0.2	1.7	1.0		5.8	16.9	11.1
	HT/VHT40, M8 to M15, M0 to M9 2ss	4	7	0.2	1.7	1.0	0.8	7.0	15.9	8.9
	HT/VHT40, M16 to M23, M0 to M9 3ss	3	4	0.2	1.7	1.0		5.8	16.9	11.1
	HT/VHT40, M16 to M23, M0 to M9 3ss	4	5	0.2	1.7	1.0	0.8	7.0	16.9	9.9
	HT/VHT40 Beam Forming, M0 to M7, M0 to M9 1ss	2	7	0.2	0.5			3.4	15.9	12.5
	HT/VHT40 Beam Forming, M0 to M7, M0 to M9 1ss	3	9	-1.9	-1.5	-1.2		3.2	13.9	10.7
	HT/VHT40 Beam Forming, M0 to M7, M0 to M9 1ss	4	10	-5.0	-4.5	-4.2	-4.9	1.4	12.9	11.5
	HT/VHT40 Beam Forming, M8 to M15, M0 to M9 2ss	2	4	1.2	2.0			4.6	16.9	12.3
	HT/VHT40 Beam Forming, M8 to M15, M0 to M9 2ss	3	6	0.2	0.5	0.8		5.3	16.9	11.6
	HT/VHT40 Beam Forming, M8 to M15, M0 to M9 2ss	4	7	-1.9	-1.5	-1.2	-1.7	4.5	15.9	11.4
	HT/VHT40 Beam Forming, M16 to M23, M0 to M9 3ss	3	4	0.2	1.7	1.0		5.8	16.9	11.1
	HT/VHT40 Beam Forming, M16 to M23, M0 to M9 3ss	4	5	0.2	0.5	8.0	-0.5	6.3	16.9	10.6
	HT/VHT40 STBC, M0 to M7	2	4	1.2	2.0			4.6	16.9	12.3
	HT/VHT40 STBC, M0 to M7	3	6	0.2	1.7	1.0		5.8	16.9	11.1
	HT/VHT40 STBC, M0 to M7	4	7	0.2	1.7	1.0	8.0	7.0	15.9	8.9
	Non HT80 Duplicate, 6 to 54 Mbps	1	4	-2.6				-2.6	16.8	19.4
	Non HT80 Duplicate, 6 to 54 Mbps	2	7	-3.7	-3.2			-0.4	15.8	16.2
	Non HT80 Duplicate, 6 to 54 Mbps	3	9	-5.1	-4.6	-4.2		0.2	13.8	13.6
	Non HT80 Duplicate, 6 to 54 Mbps	4	10	-5.1	-4.6	-4.2	-4.7	1.4	12.8	11.4
	VHT80, M0 to M9 1ss	1	4	-2.6				-2.6	16.8	19.4
	VHT80, M0 to M9 1ss	2	7	-2.6	-2.0			0.7	15.8	15.1
	VHT80, M0 to M9 1ss	3	9	-3.8	-2.1	-3.3		1.8	13.8	12.0
	VHT80, M0 to M9 1ss	4	10	-3.4	-3.0	-3.3	-4.4	2.5	12.8	10.3
	VHT80, M0 to M9 2ss	2	4	-2.6	-2.0			0.7	16.8	16.1
	VHT80, M0 to M9 2ss	3	6	-3.8	-2.1	-3.3		1.8	16.8	15.0
	VHT80, M0 to M9 2ss	4	7	-3.4	-3.0	-3.3	-4.4	2.5	15.8	13.3
10	VHT80, M0 to M9 3ss	3	4	-3.8	-2.1	-3.3		1.8	16.8	15.0
52	VHT80, M0 to M9 3ss	4	5	-3.4	-3.0	-3.3	-4.4	2.5	16.8	14.3
	VHT80 Beam Forming, M0 to M7, M0 to M9 1ss	2	7	-3.4	-3.0			-0.2	15.8	16.0
	VHT80 Beam Forming, M0 to M7, M0 to M9 1ss	3	9	-8.1	-7.8	-7.6		-3.1	13.8	16.9
	VHT80 Beam Forming, M0 to M7, M0 to M9 1ss	4	10	-10.0	-9.7	-9.6	-9.6	-3.7	12.8	16.5
	VHT80 Beam Forming, M8 to M15, M0 to M9 2ss	2	4	-2.6	-2.0			0.7	16.8	16.1
	VHT80 Beam Forming, M8 to M15, M0 to M9 2ss	3	6	-4.8	-4.5	-4.5		0.2	16.8	16.6
	VHT80 Beam Forming, M8 to M15, M0 to M9 2ss	4	7	-6.4	-6.8	-6.5	-6.8	-0.6	15.8	16.4
	VHT80 Beam Forming, M16 to M23, M0 to M9 3ss	3	4	-3.8	-2.1	-3.3		1.8	16.8	15.0
	VHT80 Beam Forming, M16 to M23, M0 to M9 3ss	4	5	-4.8	-4.5	-4.5	-4.4	1.5	16.8	15.3
	VHT80 STBC, M0 to M9 2ss	2	4	-2.6	-2.0			0.7	16.8	16.1
	VHT80 STBC, M0 to M9 2ss	3	6	-3.8	-2.1	-3.3		1.8	16.8	15.0
	VHT80 STBC, M0 to M9 2ss	4	7	-3.4	-3.0	-3.3	-4.4	2.5	15.8	13.3

Page No: 25 of 72



Non HT20, 6 to 54 Mbps											
Non HT20, 6 to 54 Mbps Non HT20 Beam Forming, 6 to 54 Mbps Non HT20, M0 to M7, M0 to M9 1ss Non HT20, M0 to M7, M0 to M9 1ss Non HT20, M0 to M7, M0 to M9 1ss Non HT20, M0 to M7, M0 to M9 1ss Non HT20, M0 to M7, M0 to M9 1ss Non HT20, M0 to M7, M0 to M9 1ss Non HT20, M8 to M15, M0 to M9 2ss Non HT2HT20, M8 to M15, M0 to M9 2ss Non HT2HT20, M8 to M15, M0 to M9 2ss Non HT2HT20, M8 to M15, M0 to M9 2ss Non HT2HT20, M8 to M15, M0 to M9 2ss Non HT2HT20, M8 to M16, M0 to M9 2ss Non HT2HT20, M8 to M16, M0 to M9 2ss Non HT2HT20, M8 to M16, M0 to M9 3ss Non HT2D Beam Forming, M0 to M7, M0 to M9 1ss Non HT2D Beam Forming, M0 to M7, M0 to M9 1ss Non HT2D Beam Forming, M0 to M7, M0 to M9 1ss Non HT2D Beam Forming, M0 to M7, M0 to M9 1ss Non HT2D Beam Forming, M8 to M15, M0 to M9 2ss Non HT2HT20 Beam Forming, M8 to M15, M0 to M9 2ss Non HT2HT20 Beam Forming, M8 to M15, M0 to M9 2ss Non HT2HT20 Beam Forming, M8 to M15, M0 to M9 2ss Non HT2HT20 Beam Forming, M8 to M15, M0 to M9 2ss Non HT2HT20 Beam Forming, M8 to M15, M0 to M9 2ss Non HT2D Deplicate, 6 to 54 Mbps Non HT2D Depl		Non HT20, 6 to 54 Mbps	1	4	4.6				4.6	17.0	12.4
Non HT20, 6 to 54 Mbps  Non HT20 Beam Forming, 6 to 54 Mbps  2 7 4.6 5.1 5.3 5.2 11.1 13.0 1.9  Non HT20 Beam Forming, 6 to 54 Mbps  3 9 4.6 5.1 5.3 9.8 14.0 4.2  Non HT20 Beam Forming, 6 to 54 Mbps  4 10 4.6 5.1 5.3 5.2 11.1 13.0 1.9  HTVHT20, M0 to M7, M0 to M9 1ss  1 4 4.5		Non HT20, 6 to 54 Mbps	2	7	4.6	5.1			7.9	16.0	8.1
Non HT20 Beam Forming, 6 to 54 Mbps		Non HT20, 6 to 54 Mbps	3	9	4.6	5.1	5.3		9.8	14.0	4.2
Non HT20 Beam Forming, 6 to 54 Mbps		Non HT20, 6 to 54 Mbps	4	10	4.6	5.1	5.3	5.2	11.1	13.0	1.9
Non HT20 Beam Forming, 6 to 54 Mbps		Non HT20 Beam Forming, 6 to 54 Mbps	2	7	4.6	5.1			7.9	16.0	8.1
HT/VHT20, M0 to M7, M0 to M9 1ss		Non HT20 Beam Forming, 6 to 54 Mbps	3	9	4.6	5.1	5.3		9.8	14.0	4.2
HT/VHT20, M0 to M7, M0 to M9 1ss   2		Non HT20 Beam Forming, 6 to 54 Mbps	4	10	4.6	5.1	5.3	5.2	11.1	13.0	1.9
HT/VHT20, M0 to M7, M0 to M9 1ss		HT/VHT20, M0 to M7, M0 to M9 1ss	1	4	4.5				4.5	17.0	12.5
HT/VHT20, M0 to M7, M0 to M9 1ss		HT/VHT20, M0 to M7, M0 to M9 1ss	2	7	4.5	5.3			7.9	16.0	8.1
HT/VHT20, M8 to M15, M0 to M9 2ss		HT/VHT20, M0 to M7, M0 to M9 1ss	3	9	4.5	5.3	5.1		9.8	14.0	4.2
HT/VHT20, M8 to M15, M0 to M9 2ss		HT/VHT20, M0 to M7, M0 to M9 1ss	4	10	4.5	5.3	5.1	5.0	11.0	13.0	2.0
HT/VHT20, M8 to M15, M0 to M9 2ss		HT/VHT20, M8 to M15, M0 to M9 2ss	2	4	4.5	5.3			7.9	17.0	9.1
HT/VHT20, M16 to M23, M0 to M9 3ss		HT/VHT20, M8 to M15, M0 to M9 2ss	3	6	4.5	5.3	5.1		9.8	17.0	7.2
HT/VHT20, M16 to M23, M0 to M9 3ss	22(	HT/VHT20, M8 to M15, M0 to M9 2ss	4	7	4.5	5.3	5.1	5.0	11.0	16.0	5.0
HT/VHT20 Beam Forming, M0 to M7, M0 to M9 1ss	Ω	HT/VHT20, M16 to M23, M0 to M9 3ss	3	4	4.5	5.3	5.1		9.8	17.0	7.2
HT/VHT20 Beam Forming, M0 to M7, M0 to M9 1ss		HT/VHT20, M16 to M23, M0 to M9 3ss	4	5	4.5	5.3	5.1	5.0	11.0	17.0	6.0
HT/VHT20 Beam Forming, M0 to M7, M0 to M9 1ss		HT/VHT20 Beam Forming, M0 to M7, M0 to M9 1ss	2	7	4.5	5.3			7.9	16.0	8.1
HT/VHT20 Beam Forming, M8 to M15, M0 to M9 2ss 2 4 4.5 5.3 5.1 9.8 17.0 7.2  HT/VHT20 Beam Forming, M8 to M15, M0 to M9 2ss 3 6 4.5 5.3 5.1 9.8 17.0 7.2  HT/VHT20 Beam Forming, M8 to M15, M0 to M9 2ss 4 7 4.5 5.3 5.1 5.0 11.0 16.0 5.0  HT/VHT20 Beam Forming, M16 to M23, M0 to M9 3ss 3 4 4.5 5.3 5.1 5.0 11.0 17.0 6.0  HT/VHT20 Beam Forming, M16 to M23, M0 to M9 3ss 4 5 4.5 5.3 5.1 5.0 11.0 17.0 6.0  HT/VHT20 STBC, M0 to M7 2 4 4.5 5.3 5.1 5.0 11.0 17.0 9.1  HT/VHT20 STBC, M0 to M7 3 6 4.5 5.3 5.1 5.0 11.0 16.0 5.0  Non HT40 Duplicate, 6 to 54 Mbps 1 4 7 4.5 5.3 5.1 5.0 11.0 16.0 5.0  Non HT40 Duplicate, 6 to 54 Mbps 2 7 2.9 3.1 5.0 11.0 16.0 5.0  Non HT40 Duplicate, 6 to 54 Mbps 3 9 2.9 3.1 3.7 8.0 13.9 5.9  Non HT40 Duplicate, 6 to 54 Mbps 4 10 2.9 3.1 3.7 8.0 13.9 5.9  Non HT40, M0 to M7, M0 to M9 1ss 1 4 0.7 1.8 2.1 6.3 13.9 7.6  HT/VHT40, M0 to M7, M0 to M9 1ss 3 9 0.7 1.8 2.1 2.0 7.7 12.9 5.2  HT/VHT40, M8 to M15, M0 to M9 2ss 3 6 0.7 1.8 2.1 2.0 7.7 15.9 8.2  HT/VHT40, M16 to M23, M0 to M9 3ss 3 4 0.7 1.8 2.1 2.0 7.7 15.9 8.2  HT/VHT40, M16 to M23, M0 to M9 3ss 4 7 0.7 1.8 2.1 2.0 7.7 16.9 9.2		HT/VHT20 Beam Forming, M0 to M7, M0 to M9 1ss	3	9	4.5	5.3	5.1		9.8	14.0	4.2
HT/VHT20 Beam Forming, M8 to M15, M0 to M9 2ss		HT/VHT20 Beam Forming, M0 to M7, M0 to M9 1ss	4	10	4.5	5.3	5.1	5.0	11.0	13.0	2.0
HT/VHT20 Beam Forming, M8 to M15, M0 to M9 2ss		HT/VHT20 Beam Forming, M8 to M15, M0 to M9 2ss	2	4	4.5	5.3			7.9	17.0	9.1
HT/VHT20 Beam Forming, M16 to M23, M0 to M9 3ss 3 4 4.5 5.3 5.1 9.8 17.0 7.2 HT/VHT20 Beam Forming, M16 to M23, M0 to M9 3ss 4 5 4.5 5.3 5.1 5.0 11.0 17.0 6.0 HT/VHT20 STBC, M0 to M7 2 4 4.5 5.3 5.1 5.0 11.0 17.0 9.1 HT/VHT20 STBC, M0 to M7 3 6 4.5 5.3 5.1 9.8 17.0 7.2 HT/VHT20 STBC, M0 to M7 4 7 4.5 5.3 5.1 9.8 17.0 7.2 HT/VHT20 STBC, M0 to M7 4 7 4.5 5.3 5.1 5.0 11.0 16.0 5.0  Non HT40 Duplicate, 6 to 54 Mbps 2 7 2.9 3.1 6.0 15.9 9.9 Non HT40 Duplicate, 6 to 54 Mbps 3 9 2.9 3.1 3.7 8.0 13.9 5.9 Non HT40 Duplicate, 6 to 54 Mbps 4 10 2.9 3.1 3.7 3.2 9.3 12.9 3.6 HT/VHT40, M0 to M7, M0 to M9 1ss 1 4 0.7 1.8 2.1 6.3 15.9 11.6 HT/VHT40, M0 to M7, M0 to M9 1ss 3 9 0.7 1.8 2.1 6.3 13.9 7.6 HT/VHT40, M8 to M15, M0 to M9 2ss 4 10 0.7 1.8 2.1 6.3 16.9 10.6 HT/VHT40, M8 to M15, M0 to M9 2ss 3 6 0.7 1.8 2.1 6.3 16.9 10.6 HT/VHT40, M8 to M15, M0 to M9 2ss 4 7 0.7 1.8 2.1 6.3 16.9 10.6 HT/VHT40, M16 to M23, M0 to M9 3ss 4 5 0.7 1.8 2.1 6.3 16.9 10.6 HT/VHT40, M16 to M23, M0 to M9 3ss 4 5 0.7 1.8 2.1 6.3 16.9 10.6		HT/VHT20 Beam Forming, M8 to M15, M0 to M9 2ss	3	6	4.5	5.3	5.1		9.8	17.0	7.2
HT/VHT20 Beam Forming, M16 to M23, M0 to M9 3ss		HT/VHT20 Beam Forming, M8 to M15, M0 to M9 2ss	4	7	4.5	5.3	5.1	5.0	11.0	16.0	5.0
HT/VHT20 STBC, M0 to M7  HT/VHT20 STBC, M0 to M9  HT/VHT20 STBC, M0 to M7  HT/VHT20 STBC, M0 to M7  HT/VHT20 STBC, M0 to M9  HT/VHT20 STBC, M0 to M7  HT/VHT20 STBC, M0 to M9  HT/VHT20 STBC, M0 to M9  HT/VHT20, M0 to M7, M0 to M9  HT/VHT20, M0 to M7, M0 to M9  HT/VHT20, M0 to M7, M0 to M9  HT/VHT20, M8 to M15, M0 to M9  HT/VHT20, M8 to M15, M0 to M9  HT/VHT20, M8 to M15, M0 to M9  HT/VHT20, M1 to M23, M0 to M9  HT/VHT20, M1 to M25, M0 to M25  HT/VHT20, M1 to M25  HT/VHT20, M1 to M25  HT/VHT20, M1 to M25  HT/VHT		HT/VHT20 Beam Forming, M16 to M23, M0 to M9 3ss	3	4	4.5	5.3	5.1		9.8	17.0	7.2
HT/VHT20 STBC, M0 to M7		HT/VHT20 Beam Forming, M16 to M23, M0 to M9 3ss	4	5	4.5	5.3	5.1	5.0	11.0	17.0	6.0
Non HT40 Duplicate, 6 to 54 Mbps		HT/VHT20 STBC, M0 to M7	2	4	4.5	5.3			7.9	17.0	9.1
Non HT40 Duplicate, 6 to 54 Mbps		HT/VHT20 STBC, M0 to M7	3	6	4.5	5.3	5.1		9.8	17.0	7.2
Non HT40 Duplicate, 6 to 54 Mbps		HT/VHT20 STBC, M0 to M7	4	7	4.5	5.3	5.1	5.0	11.0	16.0	5.0
Non HT40 Duplicate, 6 to 54 Mbps											
Non HT40 Duplicate, 6 to 54 Mbps       3       9       2.9       3.1       3.7       8.0       13.9       5.9         Non HT40 Duplicate, 6 to 54 Mbps       4       10       2.9       3.1       3.7       3.2       9.3       12.9       3.6         HT/VHT40, M0 to M7, M0 to M9 1ss       1       4       0.7       0.7       16.9       16.2         HT/VHT40, M0 to M7, M0 to M9 1ss       2       7       0.7       1.8       2.1       6.3       13.9       7.6         HT/VHT40, M0 to M7, M0 to M9 1ss       3       9       0.7       1.8       2.1       6.3       13.9       7.6         HT/VHT40, M0 to M7, M0 to M9 1ss       4       10       0.7       1.8       2.1       2.0       7.7       12.9       5.2         HT/VHT40, M8 to M15, M0 to M9 2ss       2       4       0.7       1.8       2.1       2.0       7.7       15.9       8.2         HT/VHT40, M16 to M23, M0 to M9 3ss       3       4       0.7       1.8       2.1       2.0       7.7       15.9       8.2         HT/VHT40, M16 to M23, M0 to M9 3ss       3       4       0.7       1.8       2.1       2.0       7.7       15.9       9.2		Non HT40 Duplicate, 6 to 54 Mbps	1	4	2.9				2.9	16.9	14.0
Non HT40 Duplicate, 6 to 54 Mbps  HT/VHT40, M0 to M7, M0 to M9 1ss  1 4 0.7 0.7 16.9 16.2  HT/VHT40, M0 to M7, M0 to M9 1ss  2 7 0.7 1.8 4.3 15.9 11.6  HT/VHT40, M0 to M7, M0 to M9 1ss  3 9 0.7 1.8 2.1 6.3 13.9 7.6  HT/VHT40, M0 to M7, M0 to M9 1ss  4 10 0.7 1.8 2.1 2.0 7.7 12.9 5.2  HT/VHT40, M8 to M15, M0 to M9 2ss  2 4 0.7 1.8 2.1 6.3 16.9 10.6  HT/VHT40, M8 to M15, M0 to M9 2ss  3 6 0.7 1.8 2.1 2.0 7.7 15.9 8.2  HT/VHT40, M8 to M15, M0 to M9 2ss  4 7 0.7 1.8 2.1 2.0 7.7 15.9 8.2  HT/VHT40, M16 to M23, M0 to M9 3ss  3 4 0.7 1.8 2.1 2.0 7.7 16.9 9.2		Non HT40 Duplicate, 6 to 54 Mbps	2	7	2.9	3.1			6.0	15.9	9.9
HT/VHT40, M0 to M7, M0 to M9 1ss 1 4 0.7 0.7 16.9 16.2 HT/VHT40, M0 to M7, M0 to M9 1ss 2 7 0.7 1.8 4.3 15.9 11.6 HT/VHT40, M0 to M7, M0 to M9 1ss 3 9 0.7 1.8 2.1 6.3 13.9 7.6 HT/VHT40, M0 to M7, M0 to M9 1ss 4 10 0.7 1.8 2.1 2.0 7.7 12.9 5.2 HT/VHT40, M8 to M15, M0 to M9 2ss 2 4 0.7 1.8 2.1 2.0 7.7 12.9 5.2 HT/VHT40, M8 to M15, M0 to M9 2ss 3 6 0.7 1.8 2.1 6.3 16.9 10.6 HT/VHT40, M8 to M15, M0 to M9 2ss 4 7 0.7 1.8 2.1 2.0 7.7 15.9 8.2 HT/VHT40, M16 to M23, M0 to M9 3ss 3 4 0.7 1.8 2.1 2.0 7.7 16.9 9.2		Non HT40 Duplicate, 6 to 54 Mbps	3	9	2.9	3.1	3.7		8.0	13.9	5.9
HT/VHT40, M0 to M7, M0 to M9 1ss  2 7 0.7 1.8 4.3 15.9 11.6  HT/VHT40, M0 to M7, M0 to M9 1ss  3 9 0.7 1.8 2.1 6.3 13.9 7.6  HT/VHT40, M0 to M7, M0 to M9 1ss  4 10 0.7 1.8 2.1 2.0 7.7 12.9 5.2  HT/VHT40, M8 to M15, M0 to M9 2ss  2 4 0.7 1.8 2.1 6.3 16.9 12.6  HT/VHT40, M8 to M15, M0 to M9 2ss  3 6 0.7 1.8 2.1 6.3 16.9 10.6  HT/VHT40, M8 to M15, M0 to M9 2ss  4 7 0.7 1.8 2.1 2.0 7.7 15.9 8.2  HT/VHT40, M16 to M23, M0 to M9 3ss  3 4 0.7 1.8 2.1 6.3 16.9 10.6  HT/VHT40, M16 to M23, M0 to M9 3ss  4 5 0.7 1.8 2.1 2.0 7.7 16.9 9.2		Non HT40 Duplicate, 6 to 54 Mbps	4	10	2.9	3.1	3.7	3.2	9.3	12.9	3.6
HT/VHT40, M0 to M7, M0 to M9 1ss 3 9 0.7 1.8 2.1 6.3 13.9 7.6 HT/VHT40, M0 to M7, M0 to M9 1ss 4 10 0.7 1.8 2.1 2.0 7.7 12.9 5.2 HT/VHT40, M8 to M15, M0 to M9 2ss 2 4 0.7 1.8 2.1 2.0 7.7 12.9 5.2 HT/VHT40, M8 to M15, M0 to M9 2ss 3 6 0.7 1.8 2.1 6.3 16.9 10.6 HT/VHT40, M8 to M15, M0 to M9 2ss 4 7 0.7 1.8 2.1 2.0 7.7 15.9 8.2 HT/VHT40, M16 to M23, M0 to M9 3ss 3 4 0.7 1.8 2.1 6.3 16.9 10.6 HT/VHT40, M16 to M23, M0 to M9 3ss 4 5 0.7 1.8 2.1 2.0 7.7 16.9 9.2		HT/VHT40, M0 to M7, M0 to M9 1ss	1	4	0.7				0.7	16.9	16.2
HT/VHT40, M0 to M7, M0 to M9 1ss 4 10 0.7 1.8 2.1 2.0 7.7 12.9 5.2 HT/VHT40, M8 to M15, M0 to M9 2ss 2 4 0.7 1.8 2.1 4.3 16.9 12.6 HT/VHT40, M8 to M15, M0 to M9 2ss 3 6 0.7 1.8 2.1 6.3 16.9 10.6 HT/VHT40, M8 to M15, M0 to M9 2ss 4 7 0.7 1.8 2.1 2.0 7.7 15.9 8.2 HT/VHT40, M16 to M23, M0 to M9 3ss 3 4 0.7 1.8 2.1 2.0 7.7 16.9 9.2		HT/VHT40, M0 to M7, M0 to M9 1ss	2	7	0.7	1.8			4.3	15.9	11.6
HT/VHT40, M8 to M15, M0 to M9 2ss       2       4       0.7       1.8       4.3       16.9       12.6         HT/VHT40, M8 to M15, M0 to M9 2ss       3       6       0.7       1.8       2.1       6.3       16.9       10.6         HT/VHT40, M8 to M15, M0 to M9 2ss       4       7       0.7       1.8       2.1       2.0       7.7       15.9       8.2         HT/VHT40, M16 to M23, M0 to M9 3ss       3       4       0.7       1.8       2.1       6.3       16.9       10.6         HT/VHT40, M16 to M23, M0 to M9 3ss       4       5       0.7       1.8       2.1       2.0       7.7       16.9       9.2	30	HT/VHT40, M0 to M7, M0 to M9 1ss	3	9	0.7	1.8	2.1		6.3	13.9	7.6
HT/VHT40, M8 to M15, M0 to M9 2ss       3       6       0.7       1.8       2.1       6.3       16.9       10.6         HT/VHT40, M8 to M15, M0 to M9 2ss       4       7       0.7       1.8       2.1       2.0       7.7       15.9       8.2         HT/VHT40, M16 to M23, M0 to M9 3ss       3       4       0.7       1.8       2.1       6.3       16.9       10.6         HT/VHT40, M16 to M23, M0 to M9 3ss       4       5       0.7       1.8       2.1       2.0       7.7       16.9       9.2	52	HT/VHT40, M0 to M7, M0 to M9 1ss	4	10	0.7	1.8	2.1	2.0	7.7	12.9	5.2
HT/VHT40, M8 to M15, M0 to M9 2ss       4       7       0.7       1.8       2.1       2.0       7.7       15.9       8.2         HT/VHT40, M16 to M23, M0 to M9 3ss       3       4       0.7       1.8       2.1       6.3       16.9       10.6         HT/VHT40, M16 to M23, M0 to M9 3ss       4       5       0.7       1.8       2.1       2.0       7.7       16.9       9.2		HT/VHT40, M8 to M15, M0 to M9 2ss	2	4	0.7	1.8			4.3	16.9	12.6
HT/VHT40, M16 to M23, M0 to M9 3ss       3       4       0.7       1.8       2.1       6.3       16.9       10.6         HT/VHT40, M16 to M23, M0 to M9 3ss       4       5       0.7       1.8       2.1       2.0       7.7       16.9       9.2		HT/VHT40, M8 to M15, M0 to M9 2ss	3	6	0.7	1.8	2.1		6.3	16.9	10.6
HT/VHT40, M16 to M23, M0 to M9 3ss 4 5 0.7 1.8 2.1 2.0 7.7 16.9 9.2		HT/VHT40, M8 to M15, M0 to M9 2ss	4	7	0.7	1.8	2.1	2.0	7.7	15.9	8.2
		HT/VHT40, M16 to M23, M0 to M9 3ss	3	4	0.7	1.8	2.1		6.3	16.9	10.6
HT/VHT40 Beam Forming, M0 to M7, M0 to M9 1ss 2 7 0.7 1.8 4.3 15.9 11.6		HT/VHT40, M16 to M23, M0 to M9 3ss	4	5	0.7	1.8	2.1	2.0	7.7	16.9	9.2
		HT/VHT40 Beam Forming, M0 to M7, M0 to M9 1ss	2	7	0.7	1.8			4.3	15.9	11.6

Page No: 26 of 72



	HT/VHT40 Beam Forming, M0 to M7, M0 to M9 1ss	3	9	0.7	1.8	2.1		6.3	13.9	7.6
	HT/VHT40 Beam Forming, M0 to M7, M0 to M9 1ss	4	10	0.1	1.8	1.2	0.7	7.0	12.9	5.9
	HT/VHT40 Beam Forming, M8 to M15, M0 to M9 2ss	2	4	0.7	1.8			4.3	16.9	12.6
	HT/VHT40 Beam Forming, M8 to M15, M0 to M9 2ss	3	6	0.7	1.8	2.1		6.3	16.9	10.6
	HT/VHT40 Beam Forming, M8 to M15, M0 to M9 2ss	4	7	0.7	1.8	2.1	2.0	7.7	15.9	8.2
	HT/VHT40 Beam Forming, M16 to M23, M0 to M9 3ss	3	4	0.7	1.8	2.1		6.3	16.9	10.6
	HT/VHT40 Beam Forming, M16 to M23, M0 to M9 3ss	4	5	0.7	1.8	2.1	2.0	7.7	16.9	9.2
	HT/VHT40 STBC, M0 to M7	2	4	0.7	1.8			4.3	16.9	12.6
	HT/VHT40 STBC, M0 to M7	3	6	0.7	1.8	2.1		6.3	16.9	10.6
	HT/VHT40 STBC, M0 to M7	4	7	0.7	1.8	2.1	2.0	7.7	15.9	8.2
	Non HT20, 6 to 54 Mbps	1	4	4.5				4.5	17.0	12.5
	Non HT20, 6 to 54 Mbps	2	7	4.5	4.8			7.7	16.0	8.3
	Non HT20, 6 to 54 Mbps	3	9	4.5	4.8	4.8		9.5	14.0	4.5
	Non HT20, 6 to 54 Mbps	4	10	4.5	4.8	4.8	4.7	10.7	13.0	2.3
	Non HT20 Beam Forming, 6 to 54 Mbps	2	7	4.5	4.8			7.7	16.0	8.3
	Non HT20 Beam Forming, 6 to 54 Mbps	3	9	4.5	4.8	4.8		9.5	14.0	4.5
	Non HT20 Beam Forming, 6 to 54 Mbps	4	10	3.4	4.7	4.3	3.7	10.1	13.0	2.9
	HT/VHT20, M0 to M7, M0 to M9 1ss	1	4	4.3				4.3	17.0	12.7
	HT/VHT20, M0 to M7, M0 to M9 1ss	2	7	4.3	4.8			7.6	16.0	8.4
	HT/VHT20, M0 to M7, M0 to M9 1ss	3	9	4.3	4.8	4.7		9.4	14.0	4.6
	HT/VHT20, M0 to M7, M0 to M9 1ss	4	10	4.3	4.8	4.7	4.8	10.7	13.0	2.3
	HT/VHT20, M8 to M15, M0 to M9 2ss	2	4	4.3	4.8			7.6	17.0	9.4
	HT/VHT20, M8 to M15, M0 to M9 2ss	3	6	4.3	4.8	4.7		9.4	17.0	7.6
5240	HT/VHT20, M8 to M15, M0 to M9 2ss	4	7	4.3	4.8	4.7	4.8	10.7	16.0	5.3
5	HT/VHT20, M16 to M23, M0 to M9 3ss	3	4	4.3	4.8	4.7		9.4	17.0	7.6
	HT/VHT20, M16 to M23, M0 to M9 3ss	4	5	4.3	4.8	4.7	4.8	10.7	17.0	6.3
	HT/VHT20 Beam Forming, M0 to M7, M0 to M9 1ss	2	7	4.3	4.8			7.6	16.0	8.4
	HT/VHT20 Beam Forming, M0 to M7, M0 to M9 1ss	3	9	4.3	4.8	4.7		9.4	14.0	4.6
	HT/VHT20 Beam Forming, M0 to M7, M0 to M9 1ss	4	10	3.1	4.7	3.6	3.4	9.8	13.0	3.2
	HT/VHT20 Beam Forming, M8 to M15, M0 to M9 2ss	2	4	4.3	4.8			7.6	17.0	9.4
	HT/VHT20 Beam Forming, M8 to M15, M0 to M9 2ss	3	6	4.3	4.8	4.7		9.4	17.0	7.6
	HT/VHT20 Beam Forming, M8 to M15, M0 to M9 2ss	4	7	4.3	4.8	4.7	4.8	10.7	16.0	5.3
	HT/VHT20 Beam Forming, M16 to M23, M0 to M9 3ss	3	4	4.3	4.8	4.7		9.4	17.0	7.6
	HT/VHT20 Beam Forming, M16 to M23, M0 to M9 3ss	4	5	4.3	4.8	4.7	4.8	10.7	17.0	6.3
	HT/VHT20 STBC, M0 to M7	2	4	4.3	4.8			7.6	17.0	9.4
	HT/VHT20 STBC, M0 to M7	3	6	4.3	4.8	4.7		9.4	17.0	7.6
	HT/VHT20 STBC, M0 to M7	4	7	4.3	4.8	4.7	4.8	10.7	16.0	5.3

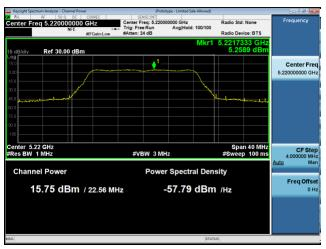


## Power Spectral Density, 5220 MHz, Non HT20, 6 to 54 Mbps





## Antenna A Antenna B





Antenna C Antenna D

RadioTest Report No: EDCS - 12749692



# **A.3 Conducted Spurious Emissions**

**15.407** (b) *Undesirable emission limits*. Except as shown in paragraph (b) (7) of this section, the maximum emissions outside of the frequency bands of operation shall be attenuated in accordance with the following limits:

(1) For transmitters operating in the 5.15-5.25 GHz band: All emissions outside of the 5.15-5.35 GHz band shall not exceed an e.i.r.p. of -27 dBm/MHz.

Radiated emissions which fall in the restricted bands, as defined in Section 15.205(a), must also comply with the radiated emission limits specified in Section 15.209(a) (see Section 15.205(c)).

#### **Test Procedure**

Ref. KDB 789033 D02 General UNII Test Procedures New Rules v02r01 ANSI C63.10: 2013

#### **Conducted Spurious Emissions**

Test Procedure

- 1. Connect the antenna port(s) to the spectrum analyzer input.
- 2. Place the radio in continuous transmit mode. Use the procedures in KDB 789033 D02 General UNII Test Procedures New Rules v02r01 to substitute conducted measurements in place of radiated measurements.
- 3. Configure Spectrum analyzer as per test parameters below (be sure to enter all losses between the transmitter output and the spectrum analyzer).
- 4. Record the marker waveform peak to spur difference. Also measure any emissions in the restricted bands.
- 5. The "measure-and-sum technique" is used for measuring in-band transmit power of a device. In the measure-and-sum approach, the conducted emission level is measured at each antenna port. The measured results at the various antenna ports are then summed mathematically to determine the total emission level from the device. Summing is performed in linear power units. The worst case output is recorded.
- 6. Capture graphs and record pertinent measurement data.

**Ref.** KDB 789033 D02 General UNII Test Procedures New Rules v02r01 ANSI C63.10: 2013 section 12.7.7.3 (average) & 12.7.6 (peak)

^	andı	otod	Spuriou	ıc Em	icciono
<u>ا</u>	onau	ıctea	Spuriou	JS EM	issions

Test parameters

Span = 30MHz to 18GHz / 18GHz to 40GHz

RBW = 1 MHz

VBW ≥ 3 x RBW

Sweep = Auto couple

Detector = Peak / Average

Trace = Max Hold.

System Number	Description	Samples	System under test	Support equipment
4	EUT	S01	$\checkmark$	
1	Support	S02		$\triangleleft$

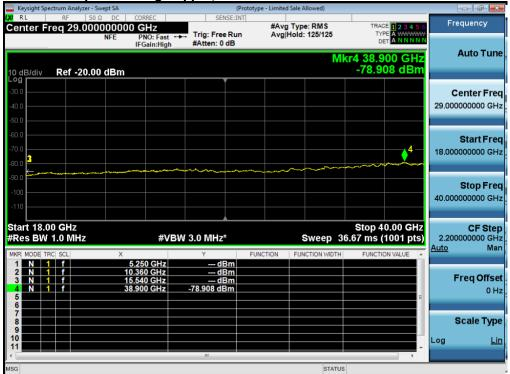
Tested By :	Date of testing:
Jose Aguirre	1-Nov-17 - 20-Mar-18
Test Result : PASS	

See Appendix C for list of test equipment

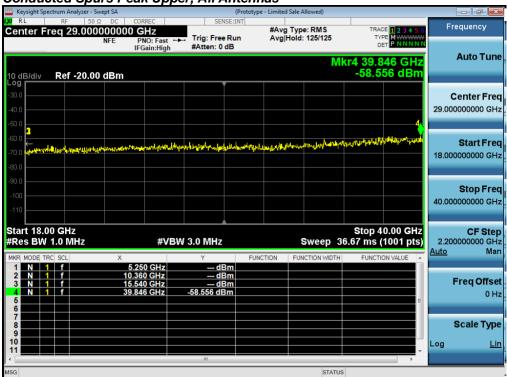
Page No: 29 of 72







## Conducted Spurs Peak Upper, All Antennas



No emissions seen above 18GHz. The plots above are representative of all modes / channels tested.



**Average Measurements** 

	Average Measurements									
Frequency (MHz)	Mode	Tx Paths	Correlated Antenna Gain (dBi)	Tx 1 Spur Power (dBm)	Tx 2 Spur Power (dBm)	Tx 3 Spur Power (dBm)	Tx 4 Spur Power (dBm)	Total Conducted Spur (dBm)	Limit (dBm)	Margin (dB)
	Non HT20, 6 to 54 Mbps	1	4	-57.4				-53.4	-41.25	12.2
	Non HT20, 6 to 54 Mbps	2	4	-57.4	-57.5			-50.4	-41.25	9.2
	Non HT20, 6 to 54 Mbps	3	4	-57.4	-57.5	-57.9		-48.8	-41.25	7.6
	Non HT20, 6 to 54 Mbps	4	4	-57.4	-57.5	-57.9	-57.2	-47.5	-41.25	6.2
	Non HT20 Beam Forming, 6 to 54 Mbps	2	7	-57.4	-57.5			-47.4	-41.25	6.2
	Non HT20 Beam Forming, 6 to 54 Mbps	3	9	-60.8	-60.9	-61.1		-47.2	-41.25	5.9
	Non HT20 Beam Forming, 6 to 54 Mbps	4	10	-62.2	-62.2	-62.6	-61.9	-46.2	-41.25	4.9
	HT/VHT20, M0 to M7, M0 to M9 1ss	1	4	-57.2				-53.2	-41.25	12.0
	HT/VHT20, M0 to M7, M0 to M9 1ss	2	4	-57.2	-57.4			-50.3	-41.25	9.0
	HT/VHT20, M0 to M7, M0 to M9 1ss	3	4	-57.2	-57.4	-57.8		-48.7	-41.25	7.4
	HT/VHT20, M0 to M7, M0 to M9 1ss	4	4	-57.2	-57.4	-57.8	-57.1	-47.3	-41.25	6.1
	HT/VHT20, M8 to M15, M0 to M9 2ss	2	4	-57.2	-57.4			-50.3	-41.25	9.0
_	HT/VHT20, M8 to M15, M0 to M9 2ss	3	4	-57.2	-57.4	-57.8		-48.7	-41.25	7.4
5180	HT/VHT20, M8 to M15, M0 to M9 2ss	4	4	-57.2	-57.4	-57.8	-57.1	-47.3	-41.25	6.1
5	HT/VHT20, M16 to M23, M0 to M9 3ss	3	4	-57.2	-57.4	-57.8		-48.7	-41.25	7.4
	HT/VHT20, M16 to M23, M0 to M9 3ss	4	4	-57.2	-57.4	-57.8	-57.1	-47.3	-41.25	6.1
	HT/VHT20 Beam Forming, M0 to M7, M0 to M9 1ss	2	7	-57.2	-57.4			-47.3	-41.25	6.0
	HT/VHT20 Beam Forming, M0 to M7, M0 to M9 1ss	3	9	-60.5	-60.7	-60.7		-46.9	-41.25	5.6
	HT/VHT20 Beam Forming, M0 to M7, M0 to M9 1ss	4	10	-62.1	-62.2	-62.8	-62.1	-46.3	-41.25	5.0
	HT/VHT20 Beam Forming, M8 to M15, M0 to M9 2ss	2	4	-57.2	-57.4			-50.3	-41.25	9.0
	HT/VHT20 Beam Forming, M8 to M15, M0 to M9 2ss	3	6	-57.2	-57.4	-57.8		-46.7	-41.25	5.4
	HT/VHT20 Beam Forming, M8 to M15, M0 to M9 2ss	4	7	-57.5	-60.3	-58.1	-57.4	-45.2	-41.25	3.9
	HT/VHT20 Beam Forming, M16 to M23, M0 to M9 3ss	3	4	-57.2	-57.4	-57.8		-48.7	-41.25	7.4
	HT/VHT20 Beam Forming, M16 to M23, M0 to M9 3ss	4	5	-57.2	-57.4		-57.1	-46.3	-41.25	5.1
	HT/VHT20 STBC, M0 to M7	2	4	-57.2	-57.4			-50.3	-41.25	9.0
	HT/VHT20 STBC, M0 to M7	3	4	-57.2	-57.4	-57.8		-48.7	-41.25	7.4
	HT/VHT20 STBC, M0 to M7	4	4	-57.2	-57.4	-57.8	-57.1	-47.3	-41.25	6.1
	,									
	Non HT40 Duplicate, 6 to 54 Mbps	1	4	-57.2				-53.2	-41.35	11.9
	Non HT40 Duplicate, 6 to 54 Mbps	2	4	-57.4	-57.3			-50.3	-41.35	9.0
	Non HT40 Duplicate, 6 to 54 Mbps	3	4	-57.4	-57.3	-57.8		-48.7	-41.35	7.4
5190	Non HT40 Duplicate, 6 to 54 Mbps	4	4	-57.4	-57.3	-57.8	-57.6	-47.5	-41.35	6.2
5	HT/VHT40, M0 to M7, M0 to M9 1ss	1	4	-57.2				-53.2	-41.35	11.9
	HT/VHT40, M0 to M7, M0 to M9 1ss	2	4	-57.2	-57.3			-50.2	-41.35	8.9
	HT/VHT40, M0 to M7, M0 to M9 1ss	3	4	-57.4	-60.2	-57.8		-49.5	-41.35	8.2

Page No: 31 of 72



HT/VHT40, M0 to M7, M0 to M9 1ss											
HT/VHT40, M8 to M15, M0 to M9 2ss		HT/VHT40, M0 to M7, M0 to M9 1ss	4	4	-57.4	-60.2	-57.8	-57.6	-48.1	-41.35	6.7
HT/VHT40, M8 to M15, M0 to M9 2ss		HT/VHT40, M8 to M15, M0 to M9 2ss	2	4	-57.2	-57.3			-50.2	-41.35	8.9
HTV/HT40, M16 to M23, M0 to M9 3ss		HT/VHT40, M8 to M15, M0 to M9 2ss	3	4	-57.4	-60.2	-57.8		-49.5	-41.35	8.2
HT/VHT40, M16 to M23, M0 to M9 3ss		HT/VHT40, M8 to M15, M0 to M9 2ss	4	4	-57.4	-60.2	-57.8	-57.6	-48.1	-41.35	6.7
HT/VHT40 Beam Forming, M0 to M7, M0 to M9 1ss 3 9 .61.3 .61.3 .61.5 .62.4 .47.6 .41.35 9.4 HT/VHT40 Beam Forming, M0 to M7, M0 to M9 1ss 4 10 .61.9 .65.6 .62.4 .62.0 .46.7 .41.35 6.2 HT/VHT40 Beam Forming, M0 to M7, M0 to M9 1ss 2 4 .57.2 .57.3 .50.0 .41.35 8.9 HT/VHT40 Beam Forming, M8 to M15, M0 to M9 2ss 3 6 .60.0 .60.8 .50.0 .41.35 8.6 HT/VHT40 Beam Forming, M8 to M15, M0 to M9 2ss 3 6 .60.0 .60.8 .50.0 .41.35 8.6 HT/VHT40 Beam Forming, M8 to M15, M0 to M9 2ss 4 7 .61.3 .61.3 .61.5 .61.2 .48.3 .41.35 7.0 HT/VHT40 Beam Forming, M8 to M15, M0 to M9 2ss 3 4 .57.4 .60.2 .57.8 .49.5 .41.35 8.2 HT/VHT40 Beam Forming, M16 to M23, M0 to M9 3ss 4 .57.4 .60.2 .57.8 .49.5 .41.35 8.9 HT/VHT40 STBC, M0 to M7 2 4 .57.2 .57.3 .50.2 .41.35 8.9 HT/VHT40 STBC, M0 to M7 2 4 .57.2 .57.3 .50.2 .41.35 8.9 HT/VHT40 STBC, M0 to M7 2 4 .57.4 .60.2 .57.8 .49.5 .41.35 6.7 HT/VHT40 STBC, M0 to M7 4 4 .57.4 .60.2 .57.8 .49.5 .41.35 6.7 HT/VHT40 STBC, M0 to M7 4 4 .57.4 .60.2 .57.8 .49.5 .41.35 6.7 HT/VHT40 STBC, M0 to M7 4 4 .57.4 .60.2 .57.8 .49.5 .41.35 6.7 HT/VHT40 STBC, M0 to M7 5 4 .52.3 .57.6 .58.1 .49.5 .41.35 6.7 HT/VHT40 STBC, M0 to M7 5 4 .52.3 .57.6 .58.1 .49.5 .41.35 6.7 HT/VHT40 STBC, M0 to M7 5 4 .57.4 .57.5 .57.6 .58.1 .49.5 .41.35 6.7 HT/VHT40 STBC, M0 to M9 1ss .44 .57.7 .57.6 .58.1 .49.0 .41.45 5.8 HT/VHT40 STBC, M0 to M9 1ss .44 .57.7 .57.6 .58.1 .52.3 .45.6 .41.45 5.8 HT/VHT80, M0 to M9 1ss .44 .57.7 .57.6 .58.1 .52.3 .45.6 .41.45 5.8 HT/T80, M0 to M9 1ss .44 .57.7 .57.6 .56.1 .58.1 .52.3 .45.6 .41.45 5.8 HT/T80, M0 to M9 1ss .44 .57.0 .57.1 .57.0 .57.1 .50.0 .41.45 5.8 HT/T80, M0 to M9 1ss .44 .57.0 .57.1 .50.0 .41.45 5.8 HT/T80, M0 to M9 1ss .44 .57.0 .57.1 .50.0 .41.45 5.8 HT/T80, M0 to M9 2ss .44 .57.0 .57.1 .50.0 .41.45 5.8 HT/T80, M0 to M9 2ss .44 .57.0 .57.1 .50.0 .41.45 5.8 HT/T80, M0 to M9 2ss .44 .57.0 .57.1 .50.0 .41.45 5.8 HT/T80, M0 to M9 2ss .44 .57.0 .57.1 .50.0 .41.45 5.5 HT/T80, M0 to M9 2ss .44 .57.0 .57.1 .50.0 .41.45 5.5 HT/T80, M0 to M9 2ss .44 .57.0 .57.1 .50.0 .41.45 5.5 HT/T80, M0 to M9 2ss		HT/VHT40, M16 to M23, M0 to M9 3ss	3	4	-57.4	-60.2	-57.8		-49.5	-41.35	8.2
HT/VHT40 Beam Forming, M0 to M7, M0 to M9 1ss		HT/VHT40, M16 to M23, M0 to M9 3ss	4	4	-57.4	-60.2	-57.8	-57.6	-48.1	-41.35	6.7
HT/VHT40 Beam Forming, M0 to M7, M0 to M9 1ss		HT/VHT40 Beam Forming, M0 to M7, M0 to M9 1ss	2	7	-60.7	-60.8			-50.7	-41.35	9.4
HT/VHT40 Beam Forming, M8 to M15, M0 to M9 2ss		HT/VHT40 Beam Forming, M0 to M7, M0 to M9 1ss	3	9	-61.3	-61.3	-61.5		-47.6	-41.35	6.2
HT/VHT40 Beam Forming, M8 to M15, M0 to M9 2ss		HT/VHT40 Beam Forming, M0 to M7, M0 to M9 1ss	4	10	-61.9	-65.6	-62.4	-62.0	-46.7	-41.35	5.4
HT/VHT40 Beam Forming, M8 to M15, M0 to M9 2ss		HT/VHT40 Beam Forming, M8 to M15, M0 to M9 2ss	2	4	-57.2	-57.3			-50.2	-41.35	8.9
HT/VHT40 Beam Forming, M16 to M23, M0 to M9 3ss		HT/VHT40 Beam Forming, M8 to M15, M0 to M9 2ss	3	6	-60.7	-60.8	-60.8		-50.0	-41.35	8.6
HT/VHT40 Beam Forming, M16 to M23, M0 to M9 3ss		HT/VHT40 Beam Forming, M8 to M15, M0 to M9 2ss	4	7	-61.3	-61.3	-61.5	-61.2	-48.3	-41.35	7.0
HT/VHT40 STBC, M0 to M7    A		HT/VHT40 Beam Forming, M16 to M23, M0 to M9 3ss	3	4	-57.4	-60.2	-57.8		-49.5	-41.35	8.2
HT/VHT40 STBC, M0 to M7    A		HT/VHT40 Beam Forming, M16 to M23, M0 to M9 3ss	4	5	-60.7	-60.8	-60.8	-58.0	-48.9	-41.35	7.5
Non HT80 Duplicate, 6 to 54 Mbps		HT/VHT40 STBC, M0 to M7	2	4	-57.2	-57.3			-50.2	-41.35	8.9
Non HT80 Duplicate, 6 to 54 Mbps  1		HT/VHT40 STBC, M0 to M7	3	4	-57.4	-60.2	-57.8		-49.5	-41.35	8.2
Non HT80 Duplicate, 6 to 54 Mbps    2		HT/VHT40 STBC, M0 to M7	4	4	-57.4	-60.2	-57.8	-57.6	-48.1	-41.35	6.7
Non HT80 Duplicate, 6 to 54 Mbps    2											
Non HT80 Duplicate, 6 to 54 Mbps  3 4 -57.7 -57.6 -58.1 -49.0 -41.45 7.6  Non HT80 Duplicate, 6 to 54 Mbps  4 4 -57.7 -57.6 -58.1 -52.3 -45.6 -41.45 4.2  VHT80, M0 to M9 1ss  1 4 -57.0 -57.1 -57.6 -58.1 -52.3 -45.6 -41.45 8.6  VHT80, M0 to M9 1ss  2 4 -57.0 -57.1 -57.9 -49.5 -41.45 8.1  VHT80, M0 to M9 1ss  3 4 -57.3 -60.2 -57.9 -49.5 -41.45 8.1  VHT80, M0 to M9 2ss  VHT80, M0 to M9 2ss  4 4 -59.9 -60.1 -60.2 -57.2 -49.1 -41.45 7.7  VHT80, M0 to M9 2ss  4 4 -59.9 -60.1 -60.2 -57.2 -49.1 -41.45 7.7  VHT80, M0 to M9 3ss  3 4 -57.3 -60.2 -57.9 -49.5 -41.45 8.1  VHT80, M0 to M9 3ss  4 4 -59.9 -60.1 -60.2 -57.2 -49.1 -41.45 7.7  VHT80, M0 to M9 3ss  4 4 -59.9 -60.1 -60.2 -57.2 -49.1 -41.45 7.7  VHT80, M0 to M9 3ss  4 4 -59.9 -60.1 -60.2 -57.2 -49.1 -41.45 7.7  VHT80 Beam Forming, M0 to M7, M0 to M9 1ss  2 7 -59.9 -60.1 -60.2 -57.2 -49.1 -41.45 7.7  VHT80 Beam Forming, M0 to M7, M0 to M9 1ss  4 4 -59.9 -60.1 -60.2 -57.2 -49.1 -41.45 7.7  VHT80 Beam Forming, M0 to M7, M0 to M9 1ss  4 4 -59.9 -60.1 -60.2 -57.2 -49.1 -41.45 7.7  VHT80 Beam Forming, M0 to M7, M0 to M9 1ss  4 4 -59.9 -60.1 -60.2 -57.2 -49.1 -41.45 8.5  VHT80 Beam Forming, M0 to M7, M0 to M9 1ss  4 4 -59.9 -60.1 -60.2 -57.2 -49.1 -41.45 8.5  VHT80 Beam Forming, M0 to M7, M0 to M9 1ss  4 10 -65.8 -66.1 -66.3 -65.7 -49.9 -41.45 8.5  VHT80 Beam Forming, M8 to M15, M0 to M9 2ss  2 4 -57.0 -57.1 -50.0 -41.45 8.6  VHT80 Beam Forming, M8 to M15, M0 to M9 2ss  3 6 -60.5 -60.6 -60.7 -49.8 -41.45 8.4  VHT80 Beam Forming, M8 to M15, M0 to M9 2ss  4 7 -61.8 -61.8 -62.2 -62.0 -48.9 -41.45 8.1  VHT80 Beam Forming, M16 to M23, M0 to M9 3ss  4 5 -60.5 -60.6 -60.7 -60.4 -49.5 -41.45 8.1  VHT80 Beam Forming, M16 to M23, M0 to M9 3ss  4 5 -60.5 -60.6 -60.7 -60.4 -49.5 -41.45 8.1		Non HT80 Duplicate, 6 to 54 Mbps	1	4	-52.3				-48.3	-41.45	6.8
Non HT80 Duplicate, 6 to 54 Mbps  4 4 -57.7 -57.6 -58.1 -52.3 -45.6 -41.45 4.2  VHT80, M0 to M9 1ss  1 4 -57.0 -57.1 -50.0 -41.45 8.6  VHT80, M0 to M9 1ss  2 4 -57.3 -60.2 -57.9 -49.5 -41.45 8.1  VHT80, M0 to M9 1ss  4 4 -59.9 -60.1 -60.2 -57.2 -49.1 -41.45 7.7  VHT80, M0 to M9 2ss  2 4 -57.3 -60.2 -57.9 -49.5 -41.45 8.6  VHT80, M0 to M9 2ss  3 4 -57.3 -60.2 -57.1 -50.0 -41.45 8.6  VHT80, M0 to M9 2ss  4 4 -59.9 -60.1 -60.2 -57.2 -49.1 -41.45 7.7  VHT80, M0 to M9 2ss  4 4 -59.9 -60.1 -60.2 -57.2 -49.1 -41.45 8.1  VHT80, M0 to M9 3ss  4 4 -59.9 -60.1 -60.2 -57.2 -49.1 -41.45 7.7  VHT80, M0 to M9 3ss  4 4 -59.9 -60.1 -60.2 -57.2 -49.1 -41.45 7.7  VHT80, M0 to M9 3ss  4 4 -59.9 -60.1 -60.2 -57.2 -49.1 -41.45 8.1  VHT80 Beam Forming, M0 to M7, M0 to M9 1ss  2 7 -59.9 -60.1 -60.2 -57.2 -49.1 -41.45 8.5  VHT80 Beam Forming, M0 to M7, M0 to M9 1ss  3 9 -62.2 -62.1 -62.4 -48.5 -41.45 8.5  VHT80 Beam Forming, M8 to M15, M0 to M9 2ss  4 10 -65.8 -66.1 -66.3 -65.7 -49.9 -41.45 8.5  VHT80 Beam Forming, M8 to M15, M0 to M9 2ss  4 7 -61.8 -61.8 -62.2 -62.0 -48.9 -41.45 8.4  VHT80 Beam Forming, M8 to M15, M0 to M9 2ss  4 7 -61.8 -61.8 -62.2 -62.0 -48.9 -41.45 8.4  VHT80 Beam Forming, M16 to M23, M0 to M9 3ss  4 5 -60.5 -60.6 -60.7 -60.4 -49.5 -41.45 8.1  VHT80 Beam Forming, M16 to M23, M0 to M9 3ss  4 5 -60.5 -60.6 -60.7 -60.4 -49.5 -41.45 8.1  VHT80 STBC, M0 to M9 2ss  2 4 -57.0 -57.1 -57.1 -50.0 -41.45 8.6		Non HT80 Duplicate, 6 to 54 Mbps	2	4	-52.4	-57.5			-47.2	-41.45	5.8
VHT80, M0 to M9 1ss  1		Non HT80 Duplicate, 6 to 54 Mbps	3	4	-57.7	-57.6	-58.1		-49.0	-41.45	7.6
VHT80, M0 to M9 1ss  2 4 -57.0 -57.1 -50.0 -41.45 8.6  VHT80, M0 to M9 1ss  3 4 -57.3 -60.2 -57.9 -49.5 -41.45 8.1  VHT80, M0 to M9 1ss  4 4 -59.9 -60.1 -60.2 -57.2 -49.1 -41.45 7.7  VHT80, M0 to M9 2ss  2 4 -57.0 -57.1 -50.0 -41.45 8.6  VHT80, M0 to M9 2ss  3 4 -57.3 -60.2 -57.9 -49.5 -41.45 8.1  VHT80, M0 to M9 2ss  4 4 -59.9 -60.1 -60.2 -57.9 -49.5 -41.45 8.1  VHT80, M0 to M9 2ss  4 4 -59.9 -60.1 -60.2 -57.9 -49.5 -41.45 8.1  VHT80, M0 to M9 3ss  3 4 -57.3 -60.2 -57.9 -49.5 -41.45 8.1  VHT80, M0 to M9 3ss  4 4 -59.9 -60.1 -60.2 -57.2 -49.1 -41.45 7.7  VHT80 Beam Forming, M0 to M7, M0 to M9 1ss  2 7 -59.9 -60.1 -60.2 -57.2 -49.1 -41.45 7.7  VHT80 Beam Forming, M0 to M7, M0 to M9 1ss  3 9 -62.2 -62.1 -62.4 -48.5 -41.45 8.5  VHT80 Beam Forming, M8 to M15, M0 to M9 2ss  4 10 -65.8 -66.1 -66.3 -65.7 -49.9 -41.45 8.5  VHT80 Beam Forming, M8 to M15, M0 to M9 2ss  3 6 -60.5 -60.6 -60.7 -49.8 -41.45 8.4  VHT80 Beam Forming, M8 to M15, M0 to M9 2ss  4 7 -61.8 -61.8 -62.2 -62.0 -48.9 -41.45 8.1  VHT80 Beam Forming, M16 to M23, M0 to M9 3ss  4 5 -60.5 -60.6 -60.7 -60.4 -49.5 -41.45 8.1  VHT80 STBC, M0 to M9 2ss  2 4 -57.0 -57.1 -50.0 -41.45 8.6  VHT80 STBC, M0 to M9 2ss  3 4 -57.3 -60.2 -57.9 -49.5 -41.45 8.1		Non HT80 Duplicate, 6 to 54 Mbps	4	4	-57.7	-57.6	-58.1	-52.3	-45.6	-41.45	4.2
VHT80, M0 to M9 1ss         3         4         -57.3         -60.2         -57.9         -49.5         -41.45         8.1           VHT80, M0 to M9 1ss         4         4         -59.9         -60.1         -60.2         -57.2         -49.1         -41.45         7.7           VHT80, M0 to M9 2ss         2         4         -57.0         -57.1         -50.0         -41.45         8.6           VHT80, M0 to M9 2ss         3         4         -57.3         -60.2         -57.9         -49.5         -41.45         8.1           VHT80, M0 to M9 2ss         4         4         -59.9         -60.1         -60.2         -57.2         -49.1         -41.45         7.7           VHT80, M0 to M9 3ss         3         4         -57.3         -60.2         -57.9         -49.5         -41.45         7.7           VHT80, M0 to M9 3ss         4         4         -59.9         -60.1         -60.2         -57.2         -49.1         -41.45         7.7           VHT80 Beam Forming, M0 to M7, M0 to M9 1ss         2         7         -59.9         -60.1         -60.2         -57.2         -49.1         -41.45         7.7           VHT80 Beam Forming, M0 to M7, M0 to M9 1ss         3         9 <td></td> <td>VHT80, M0 to M9 1ss</td> <td>1</td> <td>4</td> <td>-57.0</td> <td></td> <td></td> <td></td> <td>-53.0</td> <td>-41.45</td> <td>11.6</td>		VHT80, M0 to M9 1ss	1	4	-57.0				-53.0	-41.45	11.6
VHT80, M0 to M9 1ss		VHT80, M0 to M9 1ss	2	4	-57.0	-57.1			-50.0	-41.45	8.6
VHT80, M0 to M9 2ss		VHT80, M0 to M9 1ss	3	4	-57.3	-60.2	-57.9		-49.5	-41.45	8.1
VHT80, M0 to M9 2ss		VHT80, M0 to M9 1ss	4	4	-59.9	-60.1	-60.2	-57.2	-49.1	-41.45	7.7
VHT80, M0 to M9 2ss		VHT80, M0 to M9 2ss	2	4	-57.0	-57.1			-50.0	-41.45	8.6
VHT80, M0 to M9 3ss VHT80 Beam Forming, M0 to M7, M0 to M9 1ss VHT80 Beam Forming, M0 to M7, M0 to M9 1ss VHT80 Beam Forming, M0 to M7, M0 to M9 1ss VHT80 Beam Forming, M0 to M7, M0 to M9 1ss VHT80 Beam Forming, M0 to M7, M0 to M9 1ss VHT80 Beam Forming, M8 to M15, M0 to M9 2ss VHT80 Beam Forming, M8 to M15, M0 to M9 2ss VHT80 Beam Forming, M8 to M15, M0 to M9 2ss VHT80 Beam Forming, M8 to M15, M0 to M9 2ss VHT80 Beam Forming, M8 to M15, M0 to M9 2ss VHT80 Beam Forming, M8 to M15, M0 to M9 2ss VHT80 Beam Forming, M8 to M15, M0 to M9 3ss VHT80 Beam Forming, M16 to M23, M0 to M9 3ss VHT80 Beam Forming, M16 to M23, M0 to M9 3ss VHT80 STBC, M0 to M9 2ss STBC, M0 to M9 3ss STBC, M0 to M9 3s		VHT80, M0 to M9 2ss	3	4	-57.3	-60.2	-57.9		-49.5	-41.45	8.1
VHT80, M0 to M9 3ss VHT80 Beam Forming, M0 to M7, M0 to M9 1ss VHT80 Beam Forming, M0 to M7, M0 to M9 1ss VHT80 Beam Forming, M0 to M7, M0 to M9 1ss VHT80 Beam Forming, M0 to M7, M0 to M9 1ss VHT80 Beam Forming, M0 to M7, M0 to M9 1ss VHT80 Beam Forming, M0 to M7, M0 to M9 1ss VHT80 Beam Forming, M8 to M15, M0 to M9 2ss VHT80 Beam Forming, M8 to M15, M0 to M9 2ss VHT80 Beam Forming, M8 to M15, M0 to M9 2ss VHT80 Beam Forming, M8 to M15, M0 to M9 2ss VHT80 Beam Forming, M8 to M15, M0 to M9 2ss VHT80 Beam Forming, M8 to M15, M0 to M9 2ss VHT80 Beam Forming, M8 to M15, M0 to M9 3ss VHT80 Beam Forming, M16 to M23, M0 to M9 3ss VHT80 Beam Forming, M16 to M23, M0 to M9 3ss VHT80 STBC, M0 to M9 2ss		VHT80, M0 to M9 2ss	4	4	-59.9	-60.1	-60.2	-57.2	-49.1	-41.45	7.7
VHT80, M0 to M9 3ss         4         4         -59.9         -60.1         -60.2         -57.2         -49.1         -41.45         7.7           VHT80 Beam Forming, M0 to M7, M0 to M9 1ss         2         7         -59.9         -60.1         -62.2         -50.0         -41.45         8.5           VHT80 Beam Forming, M0 to M7, M0 to M9 1ss         3         9         -62.2         -62.1         -62.4         -48.5         -41.45         7.0           VHT80 Beam Forming, M0 to M7, M0 to M9 1ss         4         10         -65.8         -66.1         -66.3         -65.7         -49.9         -41.45         8.5           VHT80 Beam Forming, M8 to M15, M0 to M9 2ss         2         4         -57.0         -57.1         -50.0         -41.45         8.4           VHT80 Beam Forming, M8 to M15, M0 to M9 2ss         3         6         -60.5         -60.6         -60.7         -49.8         -41.45         8.4           VHT80 Beam Forming, M16 to M23, M0 to M9 3ss         3         4         -57.3         -60.2         -57.9         -49.5         -41.45         8.1           VHT80 STBC, M0 to M9 2ss         2         4         -57.0         -57.1         -50.0         -41.45         8.6           VHT80 STBC, M0 to M9 2ss <td>10</td> <td>VHT80, M0 to M9 3ss</td> <td>3</td> <td>4</td> <td>-57.3</td> <td>-60.2</td> <td>-57.9</td> <td></td> <td>-49.5</td> <td>-41.45</td> <td>8.1</td>	10	VHT80, M0 to M9 3ss	3	4	-57.3	-60.2	-57.9		-49.5	-41.45	8.1
VHT80 Beam Forming, M0 to M7, M0 to M9 1ss       3       9       -62.2       -62.1       -62.4       -48.5       -41.45       7.0         VHT80 Beam Forming, M0 to M7, M0 to M9 1ss       4       10       -65.8       -66.1       -66.3       -65.7       -49.9       -41.45       8.5         VHT80 Beam Forming, M8 to M15, M0 to M9 2ss       2       4       -57.0       -57.1       -50.0       -41.45       8.6         VHT80 Beam Forming, M8 to M15, M0 to M9 2ss       3       6       -60.5       -60.6       -60.7       -49.8       -41.45       8.4         VHT80 Beam Forming, M8 to M15, M0 to M9 2ss       4       7       -61.8       -61.8       -62.2       -62.0       -48.9       -41.45       7.5         VHT80 Beam Forming, M16 to M23, M0 to M9 3ss       3       4       -57.3       -60.2       -57.9       -49.5       -41.45       8.1         VHT80 STBC, M0 to M9 2ss       2       4       -57.3       -60.2       -57.9       -49.5       -41.45       8.6         VHT80 STBC, M0 to M9 2ss       3       4       -57.3       -60.2       -57.9       -49.5       -41.45       8.6	52	VHT80, M0 to M9 3ss	4	4	-59.9	-60.1	-60.2	-57.2	-49.1	-41.45	7.7
VHT80 Beam Forming, M0 to M7, M0 to M9 1ss       4       10       -65.8       -66.1       -66.3       -65.7       -49.9       -41.45       8.5         VHT80 Beam Forming, M8 to M15, M0 to M9 2ss       2       4       -57.0       -57.1       -50.0       -41.45       8.6         VHT80 Beam Forming, M8 to M15, M0 to M9 2ss       3       6       -60.5       -60.6       -60.7       -49.8       -41.45       8.4         VHT80 Beam Forming, M16 to M23, M0 to M9 3ss       3       4       -57.3       -60.2       -57.9       -49.5       -41.45       8.1         VHT80 STBC, M0 to M9 2ss       2       4       -57.0       -57.1       -60.2       -57.9       -49.5       -41.45       8.1         VHT80 STBC, M0 to M9 2ss       2       4       -57.0       -57.1       -50.0       -41.45       8.6         VHT80 STBC, M0 to M9 2ss       3       4       -57.3       -60.2       -57.9       -49.5       -41.45       8.6		VHT80 Beam Forming, M0 to M7, M0 to M9 1ss	2	7	-59.9	-60.1			-50.0	-41.45	8.5
VHT80 Beam Forming, M8 to M15, M0 to M9 2ss       2       4       -57.0       -57.1       -50.0       -41.45       8.6         VHT80 Beam Forming, M8 to M15, M0 to M9 2ss       3       6       -60.5       -60.6       -60.7       -49.8       -41.45       8.4         VHT80 Beam Forming, M8 to M15, M0 to M9 2ss       4       7       -61.8       -61.8       -62.2       -62.0       -48.9       -41.45       7.5         VHT80 Beam Forming, M16 to M23, M0 to M9 3ss       3       4       -57.3       -60.2       -57.9       -49.5       -41.45       8.1         VHT80 STBC, M0 to M9 2ss       2       4       -57.0       -57.1       -50.0       -41.45       8.6         VHT80 STBC, M0 to M9 2ss       3       4       -57.3       -60.2       -57.9       -49.5       -41.45       8.6		VHT80 Beam Forming, M0 to M7, M0 to M9 1ss	3	9	-62.2	-62.1	-62.4		-48.5	-41.45	7.0
VHT80 Beam Forming, M8 to M15, M0 to M9 2ss       3       6       -60.5       -60.6       -60.7       -49.8       -41.45       8.4         VHT80 Beam Forming, M8 to M15, M0 to M9 2ss       4       7       -61.8       -61.8       -62.2       -62.0       -48.9       -41.45       7.5         VHT80 Beam Forming, M16 to M23, M0 to M9 3ss       3       4       -57.3       -60.2       -57.9       -49.5       -41.45       8.1         VHT80 STBC, M0 to M9 2ss       2       4       -57.0       -57.1       -50.0       -41.45       8.6         VHT80 STBC, M0 to M9 2ss       3       4       -57.3       -60.2       -57.9       -49.5       -41.45       8.1		VHT80 Beam Forming, M0 to M7, M0 to M9 1ss	4	10	-65.8	-66.1	-66.3	-65.7	-49.9	-41.45	8.5
VHT80 Beam Forming, M8 to M15, M0 to M9 2ss       4       7       -61.8       -61.8       -62.2       -62.0       -48.9       -41.45       7.5         VHT80 Beam Forming, M16 to M23, M0 to M9 3ss       3       4       -57.3       -60.2       -57.9       -49.5       -41.45       8.1         VHT80 Beam Forming, M16 to M23, M0 to M9 3ss       4       5       -60.5       -60.6       -60.7       -60.4       -49.5       -41.45       8.1         VHT80 STBC, M0 to M9 2ss       2       4       -57.0       -57.1       -50.0       -41.45       8.6         VHT80 STBC, M0 to M9 2ss       3       4       -57.3       -60.2       -57.9       -49.5       -41.45       8.1		VHT80 Beam Forming, M8 to M15, M0 to M9 2ss	2	4	-57.0	-57.1			-50.0	-41.45	8.6
VHT80 Beam Forming, M8 to M15, M0 to M9 2ss       4       7       -61.8       -61.8       -62.2       -62.0       -48.9       -41.45       7.5         VHT80 Beam Forming, M16 to M23, M0 to M9 3ss       3       4       -57.3       -60.2       -57.9       -49.5       -41.45       8.1         VHT80 Beam Forming, M16 to M23, M0 to M9 3ss       4       5       -60.5       -60.6       -60.7       -60.4       -49.5       -41.45       8.1         VHT80 STBC, M0 to M9 2ss       2       4       -57.0       -57.1       -50.0       -41.45       8.6         VHT80 STBC, M0 to M9 2ss       3       4       -57.3       -60.2       -57.9       -49.5       -41.45       8.1			3	6	-60.5	-60.6	-60.7		-49.8	-41.45	8.4
VHT80 Beam Forming, M16 to M23, M0 to M9 3ss       3       4       -57.3       -60.2       -57.9       -49.5       -41.45       8.1         VHT80 Beam Forming, M16 to M23, M0 to M9 3ss       4       5       -60.5       -60.6       -60.7       -60.4       -49.5       -41.45       8.1         VHT80 STBC, M0 to M9 2ss       2       4       -57.0       -57.1       -50.0       -41.45       8.6         VHT80 STBC, M0 to M9 2ss       3       4       -57.3       -60.2       -57.9       -49.5       -41.45       8.1		VHT80 Beam Forming, M8 to M15, M0 to M9 2ss		7	-61.8	-61.8	-62.2	-62.0	-48.9	-41.45	7.5
VHT80 Beam Forming, M16 to M23, M0 to M9 3ss       4       5       -60.5       -60.6       -60.7       -60.4       -49.5       -41.45       8.1         VHT80 STBC, M0 to M9 2ss       2       4       -57.0       -57.1       -50.0       -41.45       8.6         VHT80 STBC, M0 to M9 2ss       3       4       -57.3       -60.2       -57.9       -49.5       -41.45       8.1		VHT80 Beam Forming, M16 to M23, M0 to M9 3ss	3	4	-57.3	-60.2	-57.9		-49.5		8.1
VHT80 STBC, M0 to M9 2ss       2       4       -57.0       -57.1       -50.0       -41.45       8.6         VHT80 STBC, M0 to M9 2ss       3       4       -57.3       -60.2       -57.9       -49.5       -41.45       8.1		<u> </u>						-60.4			
VHT80 STBC, M0 to M9 2ss         3         4         -57.3         -60.2         -57.9         -49.5         -41.45         8.1					-57.0				-50.0		
		·		4			-57.9				
VIIIOU 3 I DO, IVIU IU IVIB 255		VHT80 STBC, M0 to M9 2ss	4	4	-59.9	-60.1	-60.2	-57.2	-49.1	-41.45	7.7

Page No: 32 of 72



Non HT20, 6 to 54 Mbps											
Non HT20, 6 to 54 Mbps  Non HT20, 6 to 54 Mbps  A		Non HT20, 6 to 54 Mbps	1	4	-57.7				-53.7	-41.25	12.5
Non HT20, 6 to 54 Mbps Non HT20 Beam Forming, 6 to 54 Mbps Non HT20 Mo to M7, M0 to M9 1ss Non HT20, M0 to M7, M0 to M9 1ss Non HT20, M0 to M7, M0 to M9 1ss Non HT20, M0 to M7, M0 to M9 1ss Non HT20, M0 to M7, M0 to M9 1ss Non HT20, M0 to M7, M0 to M9 1ss Non HT20, M0 to M7, M0 to M9 1ss Non HT20, M0 to M7, M0 to M9 1ss Non HT20, M0 to M7, M0 to M9 1ss Non HT20, M0 to M7, M0 to M9 1ss Non HT20, M0 to M7, M0 to M9 1ss Non HT20, M0 to M7, M0 to M9 1ss Non HT20, M0 to M7, M0 to M9 2ss Non HT20, M0 to M7, M0 to M9 2ss Non HT20, M0 to M7, M0 to M9 2ss Non HT20, M16 to M23, M0 to M9 2ss Non HT20, M16 to M23, M0 to M9 3ss Non HT20, M16 to M23, M0 to M9 3ss Non HT20, M16 to M23, M0 to M9 3ss Non HT20, M16 to M23, M0 to M7, M0 to M9 1ss Non HT20 Beam Forming, M0 to M7, M0 to M9 1ss Non HT20 Beam Forming, M0 to M7, M0 to M9 1ss Non HT20 Beam Forming, M0 to M7, M0 to M9 1ss Non HT20 Beam Forming, M8 to M15, M0 to M9 2ss Non HT20 Beam Forming, M8 to M15, M0 to M9 2ss Non HT20 Beam Forming, M8 to M15, M0 to M9 2ss Non HT20 Beam Forming, M8 to M15, M0 to M9 2ss Non HT20 Beam Forming, M8 to M15, M0 to M9 2ss Non HT20 Beam Forming, M16 to M23, M0 to M9 3ss Non HT20 Beam Forming, M16 to M23, M0 to M9 3ss Non HT20 Beam Forming, M16 to M23, M0 to M9 3ss Non HT20 Beam Forming, M16 to M23, M0 to M9 3ss Non HT20 Beam Forming, M16 to M23, M0 to M9 3ss Non HT20 Beam Forming, M16 to M23, M0 to M9 3ss Non HT20 Beam Forming, M16 to M23, M0 to M9 3ss Non HT20 Beam Forming, M16 to M23, M0 to M9 3ss Non HT20 Duplicate, 6 to 54 Mbps Non HT20 Duplicate, 6 to 54 Mbps Non HT20 Duplicate, 6 to 54 Mbps Non HT20, M16 to M23, M0 to M9 2ss Non HT20, M16 to M23, M0 to M9 2ss Non HT20, M16 to M23,		Non HT20, 6 to 54 Mbps	2	4	-57.7	-57.6			-50.6	-41.25	9.4
Non HT20 Beam Forming, 6 to 54 Mbps Non HT20, M0 to M7, M0 to M9 Iss Non HT20, M0 to M7, M0 to M7, M0 to M9 Iss Non HT20, M0 to M7, M0 to M7, M0 to M9 Iss Non HT20, M0 to M7, M0 to M7, M0 to M9 Iss Non HT20, M0 to M7, M0 to M7, M0 to M9 Iss Non HT20, M0 to M7, M0 to M7, M0 to M9 Iss Non HT20, M0 to M7, M0 to M7, M0 to M9 Iss Non HT20, M0 to M7, M0 to M7, M0 to M9 Iss Non HT20, M0 to M7, M0 to M7, M0 to M9 Iss Non HT20, M0 to M7, M0 to M7, M0 to M9 Iss Non HT20, M0 to M7, M0 to M7, M0 to M9 Iss Non HT20, M0 to M7, M0 to M7, M0 to M9 Iss Non HT20, M0 to M7, M0 to M7, M0 to M9 Iss Non HT20, M0 to M7, M0 to M7, M0 to M9 Iss Non HT20, M0 to M7, M0 to M7, M0 to M9 Iss Non HT20, M0 to M7, M0 to M7, M0 to M9 Iss Non HT20, M0 to M7, M0 to M7, M0 to M9 Iss Non HT20, M0 to M7, M0 to M7, M0 to M9 Iss Non HT20, M0 to M7, M0 to M7, M0 to M9 Iss Non HT20, M0 to M7, M0 to M9 Iss Non HT20, M0 to M7, M0 to M9 Iss Non HT20, M0 to M7, M		Non HT20, 6 to 54 Mbps	3	4	-57.7	-57.6	-58.0		-49.0	-41.25	7.7
Non HT20 Beam Forming, 6 to 54 Mbps		Non HT20, 6 to 54 Mbps	4	4	-57.7	-57.6	-58.0	-57.6	-47.7	-41.25	6.5
Non HT20 Beam Forming, 6 to 54 Mbps		Non HT20 Beam Forming, 6 to 54 Mbps	2	7	-57.7	-57.6			-47.6	-41.25	6.4
HT/VHT20, M0 to M7, M0 to M9 1ss		Non HT20 Beam Forming, 6 to 54 Mbps	3	9	-57.7	-57.6	-58.0		-44.0	-41.25	2.7
HT/VHT20, M0 to M7, M0 to M9 1ss   2		Non HT20 Beam Forming, 6 to 54 Mbps	4	10	-57.7	-57.6	-58.0	-57.6	-41.7	-41.25	0.5
HT/VHT20, M0 to M7, M0 to M9 1ss		HT/VHT20, M0 to M7, M0 to M9 1ss	1	4	-57.6				-53.6	-41.25	12.4
HT/VHT20, M0 to M7, M0 to M9 1ss		HT/VHT20, M0 to M7, M0 to M9 1ss	2	4	-57.6	-57.5			-50.5	-41.25	9.3
HT/VHT20, M8 to M15, M0 to M9 2ss		HT/VHT20, M0 to M7, M0 to M9 1ss	3	4	-57.6	-57.5	-58.0		-48.9	-41.25	7.7
HT/VHT20, M8 to M15, M0 to M9 2ss		HT/VHT20, M0 to M7, M0 to M9 1ss	4	4	-57.6	-57.5	-58.0	-57.5	-47.6	-41.25	6.4
HT/VHT20, M8 to M15, M0 to M9 2ss		HT/VHT20, M8 to M15, M0 to M9 2ss	2	4	-57.6	-57.5			-50.5	-41.25	9.3
HT/VHT20, M16 to M23, M0 to M9 3ss	0	HT/VHT20, M8 to M15, M0 to M9 2ss	3	4	-57.6	-57.5	-58.0		-48.9	-41.25	7.7
HT/VHT20, M16 to M23, M0 to M9 3ss	22(	HT/VHT20, M8 to M15, M0 to M9 2ss	4	4	-57.6	-57.5	-58.0	-57.5	-47.6	-41.25	6.4
HT/VHT20 Beam Forming, M0 to M7, M0 to M9 1ss	2	HT/VHT20, M16 to M23, M0 to M9 3ss	3	4	-57.6	-57.5	-58.0		-48.9	-41.25	7.7
HT/VHT20 Beam Forming, M0 to M7, M0 to M9 1ss		HT/VHT20, M16 to M23, M0 to M9 3ss	4	4	-57.6	-57.5	-58.0	-57.5	-47.6	-41.25	6.4
HT/VHT20 Beam Forming, M0 to M7, M0 to M9 1ss		HT/VHT20 Beam Forming, M0 to M7, M0 to M9 1ss	2	7	-57.6	-57.5			-47.5	-41.25	6.3
HT/VHT20 Beam Forming, M8 to M15, M0 to M9 2ss 2 4 -57.6 -57.5 -58.0 -46.9 -41.25 5.7  HT/VHT20 Beam Forming, M8 to M15, M0 to M9 2ss 3 6 -57.6 -57.5 -58.0 -46.9 -41.25 5.7  HT/VHT20 Beam Forming, M8 to M15, M0 to M9 2ss 4 7 -57.6 -57.5 -58.0 -57.5 -44.6 -41.25 3.4  HT/VHT20 Beam Forming, M16 to M23, M0 to M9 3ss 3 4 -57.6 -57.5 -58.0 -57.5 -44.6 -41.25 7.7  HT/VHT20 Beam Forming, M16 to M23, M0 to M9 3ss 4 5 -57.6 -57.5 -58.0 -57.5 -46.6 -41.25 5.4  HT/VHT20 STBC, M0 to M7 2 4 -57.6 -57.5 -58.0 -57.5 -46.6 -41.25 5.4  HT/VHT20 STBC, M0 to M7 3 4 -57.6 -57.5 -58.0 -57.5 -44.6 -41.25 7.7  HT/VHT20 STBC, M0 to M7 4 -57.6 -57.5 -58.0 -57.5 -44.6 -41.25 7.7  HT/VHT20 STBC, M0 to M7 4 -57.6 -57.5 -58.0 -57.5 -44.6 -41.25 7.7  HT/VHT20 STBC, M0 to M7 4 -57.6 -57.5 -58.0 -57.5 -44.6 -41.25 7.7  HT/VHT20 STBC, M0 to M7 4 -57.6 -57.5 -58.0 -57.5 -58.0 -44.9 -41.25 7.7  Non HT40 Duplicate, 6 to 54 Mbps 2 4 -57.2 -56.9 -57.3 -58.0 -57.5 -47.6 -41.25 8.7  Non HT40 Duplicate, 6 to 54 Mbps 3 4 -57.2 -56.9 -57.3 -58.0 -41.35 8.7  Non HT40 Duplicate, 6 to 54 Mbps 4 4 -57.2 -56.9 -57.3 -57.1 -47.1 -41.35 5.8  HT/VHT40, M0 to M7, M0 to M9 1ss 1 4 -57.0 -56.7 -57.3 -57.0 -47.0 -41.35 8.5  HT/VHT40, M0 to M7, M0 to M9 1ss 2 4 -57.0 -56.7 -57.3 -57.0 -47.0 -41.35 5.6  HT/VHT40, M8 to M15, M0 to M9 2ss 3 4 -57.0 -56.7 -57.3 -57.0 -47.0 -41.35 5.6  HT/VHT40, M8 to M15, M0 to M9 2ss 3 4 -57.0 -56.7 -57.3 -57.0 -47.0 -41.35 5.6  HT/VHT40, M8 to M15, M0 to M9 2ss 3 4 -57.0 -56.7 -57.3 -57.0 -47.0 -41.35 5.6  HT/VHT40, M8 to M15, M0 to M9 2ss 4 -57.0 -56.7 -57.3 -57.0 -47.0 -41.35 5.6		HT/VHT20 Beam Forming, M0 to M7, M0 to M9 1ss	3	9	-57.6	-57.5	-58.0		-43.9	-41.25	2.7
HT/VHT20 Beam Forming, M8 to M15, M0 to M9 2ss		HT/VHT20 Beam Forming, M0 to M7, M0 to M9 1ss	4	10	-57.6	-57.5	-58.0	-57.5	-41.6	-41.25	0.4
HT/VHT20 Beam Forming, M8 to M15, M0 to M9 2ss		HT/VHT20 Beam Forming, M8 to M15, M0 to M9 2ss	2	4	-57.6	-57.5			-50.5	-41.25	9.3
HT/VHT20 Beam Forming, M16 to M23, M0 to M9 3ss 3 4 -57.6 -57.5 -58.0 -48.9 -41.25 7.7  HT/VHT20 Beam Forming, M16 to M23, M0 to M9 3ss 4 5 -57.6 -57.5 -58.0 -57.5 -46.6 -41.25 5.4  HT/VHT20 STBC, M0 to M7 2 4 -57.6 -57.5 -58.0 -57.5 -46.6 -41.25 5.4  HT/VHT20 STBC, M0 to M7 3 4 -57.6 -57.5 -58.0 -57.5 -46.6 -41.25 5.4  HT/VHT20 STBC, M0 to M7 3 4 -57.6 -57.5 -58.0 -48.9 -41.25 7.7  HT/VHT20 STBC, M0 to M7 4 4 -57.6 -57.5 -58.0 -57.5 -47.6 -41.25 6.4  Non HT40 Duplicate, 6 to 54 Mbps 1 4 -57.2 -56.9 -57.5 -58.0 -57.5 -41.35 11.9  Non HT40 Duplicate, 6 to 54 Mbps 2 4 -57.2 -56.9 -57.3 -48.4 -41.35 7.0  Non HT40 Duplicate, 6 to 54 Mbps 3 4 -57.2 -56.9 -57.3 -57.1 -47.1 -41.35 5.8  HT/VHT40, M0 to M7, M0 to M9 1ss 1 4 -57.0 -56.7 -57.3 -57.1 -47.1 -41.35 5.8  HT/VHT40, M0 to M7, M0 to M9 1ss 2 4 -57.0 -56.7 -57.3 -57.0 -48.2 -41.35 6.9  HT/VHT40, M8 to M15, M0 to M9 2ss 2 4 -57.0 -56.7 -57.3 -57.0 -48.2 -41.35 6.9  HT/VHT40, M8 to M15, M0 to M9 2ss 3 4 -57.0 -56.7 -57.3 -57.0 -47.0 -41.35 5.6  HT/VHT40, M8 to M15, M0 to M9 2ss 4 -57.0 -56.7 -57.3 -57.0 -47.0 -41.35 5.6  HT/VHT40, M8 to M15, M0 to M9 2ss 4 -57.0 -56.7 -57.3 -57.0 -47.0 -41.35 5.6  HT/VHT40, M8 to M15, M0 to M9 2ss 4 -57.0 -56.7 -57.3 -57.0 -47.0 -41.35 5.6  HT/VHT40, M8 to M15, M0 to M9 2ss 4 -57.0 -56.7 -57.3 -57.0 -47.0 -41.35 5.6  HT/VHT40, M8 to M15, M0 to M9 2ss 4 -57.0 -56.7 -57.3 -57.0 -47.0 -41.35 5.6  HT/VHT40, M8 to M15, M0 to M9 2ss 4 -57.0 -56.7 -57.3 -57.0 -47.0 -41.35 5.6  HT/VHT40, M16 to M23, M0 to M9 3ss 3 4 -57.0 -56.7 -57.3 -57.0 -47.0 -41.35 5.6		HT/VHT20 Beam Forming, M8 to M15, M0 to M9 2ss	3	6	-57.6	-57.5	-58.0		-46.9	-41.25	5.7
HT/VHT20 Beam Forming, M16 to M23, M0 to M9 3ss		HT/VHT20 Beam Forming, M8 to M15, M0 to M9 2ss	4	7	-57.6	-57.5	-58.0	-57.5	-44.6	-41.25	3.4
HT/VHT20 STBC, M0 to M7  HT/VHT20 STBC, M0 to M9  HT/VHT20 STBC, M0 to M7  HT/VHT20 STBC, M0 to M9  HT/VHT20 STBC, M0 to M7  HT/VHT20 STBC, M0 to M9  HT/VHT20 STBC, M0 to M7  HT/VHT20 STBC, M0 to M9  HT/VHT20 STBC, M0 to M7  HT/VHT20 STBC, M0 to M9  HT/VHT20 STBC, M0 to M7  HT/VHT20 STBC, M0 to M9  HT/VHT20 STBC, M0 to M7  HT/VHT20 STBC, M0 to M9  HT/VHT20 STBC, M0 to M7  HT/VHT20 STBC, M0 to M9  HT/VHT20 STBC, M0 to M7  HT/VHT20 STBC, M0 to M9  HT/VHT20 STBC, M0 to M7  HT/VHT20 STBC, M0 to M9  HT/VHT20, M0 to M7  HT/VHT20, M0 to M9 2ss  HT/VHT20, M1 to M23, M0 to M9 2ss  HT/VHT20, M1 to M23, M0 to M9 3ss  HT		HT/VHT20 Beam Forming, M16 to M23, M0 to M9 3ss	3	4	-57.6	-57.5	-58.0		-48.9	-41.25	7.7
HT/VHT20 STBC, M0 to M7		HT/VHT20 Beam Forming, M16 to M23, M0 to M9 3ss	4	5	-57.6	-57.5	-58.0	-57.5	-46.6	-41.25	5.4
Non HT40 Duplicate, 6 to 54 Mbps		HT/VHT20 STBC, M0 to M7	2	4	-57.6	-57.5			-50.5	-41.25	9.3
Non HT40 Duplicate, 6 to 54 Mbps		HT/VHT20 STBC, M0 to M7	3	4	-57.6	-57.5	-58.0		-48.9	-41.25	7.7
Non HT40 Duplicate, 6 to 54 Mbps  2 4 -57.2 -56.9 -57.3 -50.0 -41.35 8.7  Non HT40 Duplicate, 6 to 54 Mbps  3 4 -57.2 -56.9 -57.3 -48.4 -41.35 7.0  Non HT40 Duplicate, 6 to 54 Mbps  4 4 -57.2 -56.9 -57.3 -57.1 -47.1 -41.35 5.8  HT/VHT40, M0 to M7, M0 to M9 1ss  1 4 -57.0 -56.7 -53.0 -41.35 11.7  HT/VHT40, M0 to M7, M0 to M9 1ss  2 4 -57.0 -56.7 -57.3 -48.2 -41.35 6.9  HT/VHT40, M0 to M7, M0 to M9 1ss  3 4 -57.0 -56.7 -57.3 -57.0 -47.0 -41.35 5.6  HT/VHT40, M8 to M15, M0 to M9 2ss  4 4 -57.0 -56.7 -57.3 -57.0 -47.0 -41.35 6.9  HT/VHT40, M8 to M15, M0 to M9 2ss  3 4 -57.0 -56.7 -57.3 -57.0 -47.0 -41.35 6.9  HT/VHT40, M8 to M15, M0 to M9 2ss  4 4 -57.0 -56.7 -57.3 -57.0 -47.0 -41.35 5.6  HT/VHT40, M8 to M15, M0 to M9 2ss  4 4 -57.0 -56.7 -57.3 -57.0 -47.0 -41.35 5.6  HT/VHT40, M16 to M23, M0 to M9 3ss  3 4 -57.0 -56.7 -57.3 -57.0 -47.0 -41.35 5.6  HT/VHT40, M16 to M23, M0 to M9 3ss  4 4 -57.0 -56.7 -57.3 -57.0 -47.0 -41.35 5.6		HT/VHT20 STBC, M0 to M7	4	4	-57.6	-57.5	-58.0	-57.5	-47.6	-41.25	6.4
Non HT40 Duplicate, 6 to 54 Mbps  2 4 -57.2 -56.9 -57.3 -48.4 -41.35 7.0  Non HT40 Duplicate, 6 to 54 Mbps  3 4 -57.2 -56.9 -57.3 -48.4 -41.35 7.0  Non HT40 Duplicate, 6 to 54 Mbps  4 4 -57.2 -56.9 -57.3 -57.1 -47.1 -41.35 5.8  HT/VHT40, M0 to M7, M0 to M9 1ss  1 4 -57.0 -56.7 -53.0 -41.35 11.7  HT/VHT40, M0 to M7, M0 to M9 1ss  2 4 -57.0 -56.7 -57.3 -48.2 -41.35 6.9  HT/VHT40, M0 to M7, M0 to M9 1ss  4 4 -57.0 -56.7 -57.3 -57.0 -47.0 -41.35 5.6  HT/VHT40, M8 to M15, M0 to M9 2ss  1 4 -57.0 -56.7 -57.3 -57.0 -47.0 -41.35 6.9  HT/VHT40, M8 to M15, M0 to M9 2ss  3 4 -57.0 -56.7 -57.3 -57.0 -47.0 -41.35 6.9  HT/VHT40, M8 to M15, M0 to M9 2ss  4 4 -57.0 -56.7 -57.3 -57.0 -47.0 -41.35 5.6  HT/VHT40, M8 to M15, M0 to M9 2ss  4 4 -57.0 -56.7 -57.3 -57.0 -47.0 -41.35 5.6  HT/VHT40, M16 to M23, M0 to M9 3ss  4 4 -57.0 -56.7 -57.3 -57.0 -47.0 -41.35 5.6  HT/VHT40, M16 to M23, M0 to M9 3ss  4 4 -57.0 -56.7 -57.3 -57.0 -47.0 -41.35 5.6											
Non HT40 Duplicate, 6 to 54 Mbps  A 4 -57.2 -56.9 -57.3 -57.1 -47.1 -41.35 7.0  Non HT40 Duplicate, 6 to 54 Mbps  A 4 -57.2 -56.9 -57.3 -57.1 -47.1 -41.35 5.8  HT/VHT40, M0 to M7, M0 to M9 1ss  B 1 4 -57.0 -56.7 -56.7 -57.3 -49.8 -41.35 8.5  HT/VHT40, M0 to M7, M0 to M9 1ss  B 1 4 -57.0 -56.7 -57.3 -57.0 -47.0 -41.35 6.9  HT/VHT40, M0 to M7, M0 to M9 1ss  A 4 -57.0 -56.7 -57.3 -57.0 -47.0 -41.35 5.6  HT/VHT40, M8 to M15, M0 to M9 2ss  B 1 4 -57.0 -56.7 -57.3 -57.0 -47.0 -41.35 6.9  HT/VHT40, M8 to M15, M0 to M9 2ss  B 1 -57.0 -56.7 -57.3 -57.0 -47.0 -41.35 6.9  HT/VHT40, M8 to M15, M0 to M9 2ss  B 1 -57.0 -56.7 -57.3 -57.0 -47.0 -41.35 6.9  HT/VHT40, M8 to M15, M0 to M9 3ss  B 1 -57.0 -56.7 -57.3 -57.0 -47.0 -41.35 6.9  HT/VHT40, M16 to M23, M0 to M9 3ss  B 2 -57.0 -56.7 -57.3 -57.0 -47.0 -41.35 6.9  HT/VHT40, M16 to M23, M0 to M9 3ss  B 3 -57.0 -56.7 -57.3 -57.0 -47.0 -41.35 6.9		Non HT40 Duplicate, 6 to 54 Mbps	1	4	-57.2				-53.2	-41.35	11.9
Non HT40 Duplicate, 6 to 54 Mbps HT/VHT40, M0 to M7, M0 to M9 1ss 1 4 -57.2 -56.9 -57.3 -57.1 -47.1 -41.35 5.8 HT/VHT40, M0 to M7, M0 to M9 1ss 2 4 -57.0 -56.7 -56.7 -49.8 -41.35 8.5 HT/VHT40, M0 to M7, M0 to M9 1ss 3 4 -57.0 -56.7 -57.3 -48.2 -41.35 6.9 HT/VHT40, M0 to M7, M0 to M9 1ss 4 4 -57.0 -56.7 -57.3 -57.0 -47.0 -41.35 5.6 HT/VHT40, M8 to M15, M0 to M9 2ss 2 4 -57.0 -56.7 -57.3 -57.0 -48.2 -41.35 6.9 HT/VHT40, M8 to M15, M0 to M9 2ss 3 4 -57.0 -56.7 -57.3 -57.0 -48.2 -41.35 6.9 HT/VHT40, M8 to M15, M0 to M9 2ss 3 4 -57.0 -56.7 -57.3 -57.0 -48.2 -41.35 6.9 HT/VHT40, M8 to M15, M0 to M9 2ss 4 4 -57.0 -56.7 -57.3 -57.0 -47.0 -41.35 5.6 HT/VHT40, M16 to M23, M0 to M9 3ss 4 4 -57.0 -56.7 -57.3 -57.0 -47.0 -41.35 5.6 HT/VHT40, M16 to M23, M0 to M9 3ss 4 4 -57.0 -56.7 -57.3 -57.0 -47.0 -41.35 5.6		Non HT40 Duplicate, 6 to 54 Mbps	2	4	-57.2	-56.9			-50.0	-41.35	8.7
HT/VHT40, M0 to M7, M0 to M9 1ss 1 4 -57.0 -56.7 -53.0 -41.35 11.7  HT/VHT40, M0 to M7, M0 to M9 1ss 2 4 -57.0 -56.7 -57.3 -48.2 -41.35 8.5  HT/VHT40, M0 to M7, M0 to M9 1ss 3 4 -57.0 -56.7 -57.3 -57.0 -47.0 -41.35 5.6  HT/VHT40, M8 to M15, M0 to M9 2ss 2 4 -57.0 -56.7 -57.3 -57.0 -48.2 -41.35 8.5  HT/VHT40, M8 to M15, M0 to M9 2ss 2 4 -57.0 -56.7 -57.3 -57.0 -48.2 -41.35 6.9  HT/VHT40, M8 to M15, M0 to M9 2ss 3 4 -57.0 -56.7 -57.3 -57.0 -48.2 -41.35 6.9  HT/VHT40, M8 to M15, M0 to M9 2ss 4 4 -57.0 -56.7 -57.3 -57.0 -47.0 -41.35 5.6  HT/VHT40, M8 to M15, M0 to M9 3ss 4 4 -57.0 -56.7 -57.3 -57.0 -47.0 -41.35 5.6  HT/VHT40, M16 to M23, M0 to M9 3ss 3 4 -57.0 -56.7 -57.3 -57.0 -47.0 -41.35 5.6		Non HT40 Duplicate, 6 to 54 Mbps	3	4	-57.2	-56.9	-57.3		-48.4	-41.35	7.0
HT/VHT40, M0 to M7, M0 to M9 1ss  2 4 -57.0 -56.7 -57.3 -49.8 -41.35 8.5  HT/VHT40, M0 to M7, M0 to M9 1ss  3 4 -57.0 -56.7 -57.3 -57.0 -47.0 -41.35 5.6  HT/VHT40, M0 to M7, M0 to M9 1ss  4 4 -57.0 -56.7 -57.3 -57.0 -47.0 -41.35 5.6  HT/VHT40, M8 to M15, M0 to M9 2ss  2 4 -57.0 -56.7 -57.3 -57.0 -47.0 -41.35 8.5  HT/VHT40, M8 to M15, M0 to M9 2ss  3 4 -57.0 -56.7 -57.3 -57.0 -48.2 -41.35 6.9  HT/VHT40, M8 to M15, M0 to M9 2ss  4 4 -57.0 -56.7 -57.3 -57.0 -47.0 -41.35 5.6  HT/VHT40, M16 to M23, M0 to M9 3ss  3 4 -57.0 -56.7 -57.3 -57.0 -47.0 -41.35 6.9  HT/VHT40, M16 to M23, M0 to M9 3ss  4 4 -57.0 -56.7 -57.3 -57.0 -47.0 -41.35 5.6		Non HT40 Duplicate, 6 to 54 Mbps	4	4	-57.2	-56.9	-57.3	-57.1	-47.1	-41.35	5.8
HT/VHT40, M0 to M7, M0 to M9 1ss 3 4 -57.0 -56.7 -57.3 -48.2 -41.35 6.9  HT/VHT40, M0 to M7, M0 to M9 1ss 4 4 -57.0 -56.7 -57.3 -57.0 -47.0 -41.35 5.6  HT/VHT40, M8 to M15, M0 to M9 2ss 2 4 -57.0 -56.7 -57.3 -49.8 -41.35 8.5  HT/VHT40, M8 to M15, M0 to M9 2ss 3 4 -57.0 -56.7 -57.3 -48.2 -41.35 6.9  HT/VHT40, M8 to M15, M0 to M9 2ss 4 4 -57.0 -56.7 -57.3 -57.0 -47.0 -41.35 5.6  HT/VHT40, M16 to M23, M0 to M9 3ss 3 4 -57.0 -56.7 -57.3 -57.0 -47.0 -41.35 6.9  HT/VHT40, M16 to M23, M0 to M9 3ss 4 4 -57.0 -56.7 -57.3 -57.0 -47.0 -41.35 5.6		HT/VHT40, M0 to M7, M0 to M9 1ss	1	4	-57.0				-53.0	-41.35	11.7
HT/VHT40, M8 to M15, M0 to M9 2ss       2       4       -57.0       -56.7       -49.8       -41.35       8.5         HT/VHT40, M8 to M15, M0 to M9 2ss       3       4       -57.0       -56.7       -57.3       -48.2       -41.35       6.9         HT/VHT40, M8 to M15, M0 to M9 2ss       4       4       -57.0       -56.7       -57.3       -57.0       -47.0       -41.35       5.6         HT/VHT40, M16 to M23, M0 to M9 3ss       3       4       -57.0       -56.7       -57.3       -48.2       -41.35       6.9         HT/VHT40, M16 to M23, M0 to M9 3ss       4       4       -57.0       -56.7       -57.3       -57.0       -47.0       -41.35       5.6		HT/VHT40, M0 to M7, M0 to M9 1ss	2	4	-57.0	-56.7			-49.8	-41.35	8.5
HT/VHT40, M8 to M15, M0 to M9 2ss       2       4       -57.0       -56.7       -49.8       -41.35       8.5         HT/VHT40, M8 to M15, M0 to M9 2ss       3       4       -57.0       -56.7       -57.3       -48.2       -41.35       6.9         HT/VHT40, M8 to M15, M0 to M9 2ss       4       4       -57.0       -56.7       -57.3       -57.0       -47.0       -41.35       5.6         HT/VHT40, M16 to M23, M0 to M9 3ss       3       4       -57.0       -56.7       -57.3       -48.2       -41.35       6.9         HT/VHT40, M16 to M23, M0 to M9 3ss       4       4       -57.0       -56.7       -57.3       -57.0       -47.0       -41.35       5.6	30	HT/VHT40, M0 to M7, M0 to M9 1ss	3	4	-57.0	-56.7	-57.3		-48.2	-41.35	6.9
HT/VHT40, M8 to M15, M0 to M9 2ss       2       4       -57.0       -56.7       -49.8       -41.35       8.5         HT/VHT40, M8 to M15, M0 to M9 2ss       3       4       -57.0       -56.7       -57.3       -48.2       -41.35       6.9         HT/VHT40, M8 to M15, M0 to M9 2ss       4       4       -57.0       -56.7       -57.3       -57.0       -47.0       -41.35       5.6         HT/VHT40, M16 to M23, M0 to M9 3ss       3       4       -57.0       -56.7       -57.3       -48.2       -41.35       6.9         HT/VHT40, M16 to M23, M0 to M9 3ss       4       4       -57.0       -56.7       -57.3       -57.0       -47.0       -41.35       5.6	52;			4				-57.0			
HT/VHT40, M8 to M15, M0 to M9 2ss       3       4       -57.0       -56.7       -57.3       -48.2       -41.35       6.9         HT/VHT40, M8 to M15, M0 to M9 2ss       4       4       -57.0       -56.7       -57.3       -57.0       -47.0       -41.35       5.6         HT/VHT40, M16 to M23, M0 to M9 3ss       3       4       -57.0       -56.7       -57.3       -48.2       -41.35       6.9         HT/VHT40, M16 to M23, M0 to M9 3ss       4       4       -57.0       -56.7       -57.3       -57.0       -47.0       -41.35       5.6		HT/VHT40, M8 to M15, M0 to M9 2ss		4							
HT/VHT40, M8 to M15, M0 to M9 2ss       4       4       -57.0       -56.7       -57.3       -57.0       -47.0       -41.35       5.6         HT/VHT40, M16 to M23, M0 to M9 3ss       3       4       -57.0       -56.7       -57.3       -48.2       -41.35       6.9         HT/VHT40, M16 to M23, M0 to M9 3ss       4       4       -57.0       -56.7       -57.3       -57.0       -47.0       -41.35       5.6							-57.3				
HT/VHT40, M16 to M23, M0 to M9 3ss       3       4       -57.0       -56.7       -57.3       -48.2       -41.35       6.9         HT/VHT40, M16 to M23, M0 to M9 3ss       4       4       -57.0       -56.7       -57.3       -57.0       -47.0       -41.35       5.6			_	4				-57.0			5.6
HT/VHT40, M16 to M23, M0 to M9 3ss 4 4 -57.0 -56.7 -57.3 -57.0 -47.0 -41.35 5.6			3	4							
				4				-57.0			
		HT/VHT40 Beam Forming, M0 to M7, M0 to M9 1ss	2		-57.0	-56.7			-46.8	-41.35	5.5

Page No: 33 of 72



	HT/VHT40 Beam Forming, M0 to M7, M0 to M9 1ss	3	9	-57.0	-56.7	-57.3		-43.2	-41.35	1.9
	HT/VHT40 Beam Forming, M0 to M7, M0 to M9 1ss	4	10	-57.1	-59.6	-57.5	-57.3	-41.7	-41.35	0.4
	HT/VHT40 Beam Forming, M8 to M15, M0 to M9 2ss	2	4	-57.0	-56.7			-49.8	-41.35	8.5
	HT/VHT40 Beam Forming, M8 to M15, M0 to M9 2ss	3	6	-57.0	-56.7	-57.3		-46.2	-41.35	4.9
	HT/VHT40 Beam Forming, M8 to M15, M0 to M9 2ss	4	7	-57.0	-56.7	-57.3	-57.0	-44.0	-41.35	2.6
	HT/VHT40 Beam Forming, M16 to M23, M0 to M9 3ss	3	4	-57.0	-56.7	-57.3		-48.2	-41.35	6.9
	HT/VHT40 Beam Forming, M16 to M23, M0 to M9 3ss	4	5	-57.0	-56.7	-57.3	-57.0	-46.0	-41.35	4.6
	HT/VHT40 STBC, M0 to M7	2	4	-57.0	-56.7			-49.8	-41.35	8.5
	HT/VHT40 STBC, M0 to M7	3	4	-57.0	-56.7	-57.3		-48.2	-41.35	6.9
	HT/VHT40 STBC, M0 to M7	4	4	-57.0	-56.7	-57.3	-57.0	-47.0	-41.35	5.6
	Non HT20, 6 to 54 Mbps	1	4	-56.8				-52.8	-41.25	11.6
	Non HT20, 6 to 54 Mbps	2	4	-56.8	-56.9			-49.8	-41.25	8.6
	Non HT20, 6 to 54 Mbps	3	4	-56.8	-56.9	-56.8		-48.1	-41.25	6.8
	Non HT20, 6 to 54 Mbps	4	4	-56.8	-56.9	-56.8	-56.5	-46.7	-41.25	5.5
	Non HT20 Beam Forming, 6 to 54 Mbps	2	7	-56.8	-56.9			-46.8	-41.25	5.6
	Non HT20 Beam Forming, 6 to 54 Mbps	3	9	-56.8	-56.9	-56.8		-43.1	-41.25	1.8
	Non HT20 Beam Forming, 6 to 54 Mbps	4	10	-57.0	-59.3	-57.3	-56.8	-41.5	-41.25	0.2
	HT/VHT20, M0 to M7, M0 to M9 1ss	1	4	-56.8				-52.8	-41.25	11.6
	HT/VHT20, M0 to M7, M0 to M9 1ss	2	4	-56.8	-56.8			-49.8	-41.25	8.5
	HT/VHT20, M0 to M7, M0 to M9 1ss	3	4	-56.8	-56.8	-57.0		-48.1	-41.25	6.8
	HT/VHT20, M0 to M7, M0 to M9 1ss	4	4	-56.8	-56.8	-57.0	-56.6	-46.8	-41.25	5.5
	HT/VHT20, M8 to M15, M0 to M9 2ss	2	4	-56.8	-56.8			-49.8	-41.25	8.5
5240	HT/VHT20, M8 to M15, M0 to M9 2ss	3	4	-56.8	-56.8	-57.0		-48.1	-41.25	6.8
	HT/VHT20, M8 to M15, M0 to M9 2ss	4	4	-56.8	-56.8	-57.0	-56.6	-46.8	-41.25	5.5
	HT/VHT20, M16 to M23, M0 to M9 3ss	3	4	-56.8	-56.8	-57.0		-48.1	-41.25	6.8
	HT/VHT20, M16 to M23, M0 to M9 3ss	4	4	-56.8	-56.8	-57.0	-56.6	-46.8	-41.25	5.5
	HT/VHT20 Beam Forming, M0 to M7, M0 to M9 1ss	2	7	-56.8	-56.8			-46.8	-41.25	5.5
	HT/VHT20 Beam Forming, M0 to M7, M0 to M9 1ss	3	9	-56.8	-56.8	-57.0		-43.1	-41.25	1.8
	HT/VHT20 Beam Forming, M0 to M7, M0 to M9 1ss	4	10	-57.2	-59.5	-57.7	-57.7	-41.9	-41.25	0.7
	HT/VHT20 Beam Forming, M8 to M15, M0 to M9 2ss	2	4	-56.8	-56.8			-49.8	-41.25	8.5
	HT/VHT20 Beam Forming, M8 to M15, M0 to M9 2ss	3	6	-56.8	-56.8	-57.0		-46.1	-41.25	4.8
	HT/VHT20 Beam Forming, M8 to M15, M0 to M9 2ss	4	7	-56.8	-56.8	-57.0	-56.6	-43.8	-41.25	2.5
	HT/VHT20 Beam Forming, M16 to M23, M0 to M9 3ss	3	4	-56.8	-56.8	-57.0		-48.1	-41.25	6.8
	HT/VHT20 Beam Forming, M16 to M23, M0 to M9 3ss	4	5	-56.8	-56.8	-57.0	-56.6	-45.8	-41.25	4.5
	HT/VHT20 STBC, M0 to M7	2	4	-56.8	-56.8			-49.8	-41.25	8.5
	HT/VHT20 STBC, M0 to M7	3	4	-56.8	-56.8	-57.0		-48.1	-41.25	6.8
	HT/VHT20 STBC, M0 to M7	4	4	-56.8	-56.8	-57.0	-56.6	-46.8	-41.25	5.5
	THI VITIZO OTBO, MO LO MI	•	•	00.0	00.0	07.0	00.0	10.0	11.20	0.0



## Conducted Spurs Average, 5240 MHz, Non HT20 Beam Forming, 6 to 54 Mbps

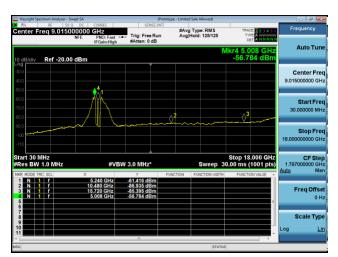




#### Antenna A

#### Antenna B





Antenna C

Antenna D



Peak Measurements

Non HT20, 6 to 54 Mbps		Peak Measurements									
Non HT20, 6 to 54 Mbps    2	Frequency (MHz)	Mode	Tx Paths	Correlated Antenna Gain (dBi)	Tx 1 Spur Power (dBm)	Tx 2 Spur Power (dBm)	our	Tx 4 Spur Power (dBm)	onducted	Limit (dBm)	Margin (dB)
Non HT20, 6 to 54 Mbps		Non HT20, 6 to 54 Mbps	1	4	-46.7				-42.7	-21.25	21.5
Non HT20, 6 to 54 Mbps  Non HT20 Beam Forming, 6 to 54 Mbps  2 7 -46.7 -46.9 -46.7 -46.6 -36.7 -21.25 15.5  Non HT20 Beam Forming, 6 to 54 Mbps  3 9 -49.9 5.03 4.9.9 -36.3 -21.25 15.0  Non HT20 Beam Forming, 6 to 54 Mbps  4 10 -51.3 -51.4 5.06 -51.0 -35.0 -21.25 13.8  HT/VHT20, M0 to M7, M0 to M9 1ss  1 4 -46.4 -46.1 -39.2 -21.25 18.0  HT/VHT20, M0 to M7, M0 to M9 1ss  3 4 -46.4 -46.1 -47.7 -37.9 -21.25 16.7  HT/VHT20, M8 to M15, M0 to M9 2ss  4 4 -46.4 -46.1 -47.7 -46.4 -36.6 -21.25 15.3  HT/VHT20, M8 to M15, M0 to M9 2ss  4 4 -46.4 -46.1 -47.7 -46.4 -36.6 -21.25 15.3  HT/VHT20, M8 to M15, M0 to M9 2ss  4 4 -46.4 -46.1 -47.7 -46.4 -36.6 -21.25 15.3  HT/VHT20, M8 to M15, M0 to M9 3ss  4 4 -46.4 -46.1 -47.7 -46.4 -36.6 -21.25 15.3  HT/VHT20, M16 to M23, M0 to M9 3ss  4 4 -46.4 -46.1 -47.7 -46.4 -36.6 -21.25 15.3  HT/VHT20, M16 to M23, M0 to M9 3ss  4 4 -46.4 -46.1 -47.7 -46.4 -36.6 -21.25 15.3  HT/VHT20 Beam Forming, M0 to M7, M0 to M9 1ss  3 4 -46.4 -46.1 -47.7 -46.4 -36.6 -21.25 15.3  HT/VHT20 Beam Forming, M0 to M7, M0 to M9 1ss  4 4 -46.4 -46.1 -47.7 -46.4 -36.6 -21.25 15.3  HT/VHT20 Beam Forming, M0 to M7, M0 to M9 1ss  4 4 -46.4 -46.1 -47.7 -46.4 -36.6 -21.25 15.3  HT/VHT20 Beam Forming, M0 to M7, M0 to M9 1ss  4 4 -46.4 -46.1 -47.7 -46.4 -36.6 -21.25 15.3  HT/VHT20 Beam Forming, M0 to M7, M0 to M9 1ss  4 4 -46.4 -46.1 -47.7 -46.4 -36.6 -21.25 15.3  HT/VHT20 Beam Forming, M0 to M7, M0 to M9 1ss  4 9 -49.3 -50.2 -49.9 -36.0 -21.25 14.8  HT/VHT20 Beam Forming, M8 to M15, M0 to M9 2ss  4 4 -46.4 -46.1 -47.7 -37.9 -35.9 -21.25 14.7  HT/VHT20 Beam Forming, M8 to M15, M0 to M9 2ss  4 7 -46.4 -46.1 -47.7 -37.9 -37.9 -21.25 16.7  HT/VHT20 Beam Forming, M8 to M15, M0 to M9 2ss  4 7 -46.4 -46.1 -47.7 -37.9 -37.9 -21.25 16.7  HT/VHT20 Beam Forming, M16 to M23, M0 to M9 3ss  4 4 -46.4 -46.1 -47.7 -46.4 -36.6 -21.25 13.3  HT/VHT20 Beam Forming, M16 to M23, M0 to M9 3ss  4 4 -46.4 -46.1 -47.7 -37.9 -21.25 16.7  HT/VHT20 Beam Forming, M16 to M23, M0 to M9 3ss  4 4 -46.4 -46.1 -47.7 -46.4 -36.6 -21.25 14.7  HT/VHT20 SBEC,		Non HT20, 6 to 54 Mbps	2	4	-46.7	-46.9			-39.8	-21.25	18.5
Non HT20 Beam Forming, 6 to 54 Mbps  2 7 -46.7 -46.9 -36.8 -21.25 15.5  Non HT20 Beam Forming, 6 to 54 Mbps  3 9 -49.9 -50.3 -49.9 -36.3 -21.25 15.0  Non HT20 Beam Forming, 6 to 54 Mbps  4 10 -51.3 -51.4 -50.6 -51.0 -35.0 -21.25 13.8  HT/VHT20, M0 to M7, M0 to M9 1ss  1 4 -46.4 -46.1 -47.7 -37.9 -21.25 18.0  HT/VHT20, M0 to M7, M0 to M9 1ss  3 4 -46.4 -46.1 -47.7 -46.4 -36.6 -21.25 16.7  HT/VHT20, M0 to M7, M0 to M9 1ss  4 4 -46.4 -46.1 -47.7 -46.4 -36.6 -21.25 16.7  HT/VHT20, M8 to M15, M0 to M9 2ss  4 4 -46.4 -46.1 -47.7 -46.4 -36.6 -21.25 16.7  HT/VHT20, M8 to M15, M0 to M9 2ss  4 4 -46.4 -46.1 -47.7 -46.4 -36.6 -21.25 16.7  HT/VHT20, M8 to M15, M0 to M9 3ss  4 4 -46.4 -46.1 -47.7 -46.4 -36.6 -21.25 15.3  HT/VHT20, M16 to M23, M0 to M9 3ss  4 4 -46.4 -46.1 -47.7 -46.4 -36.6 -21.25 15.3  HT/VHT20, M16 to M23, M0 to M9 3ss  4 4 -46.4 -46.1 -47.7 -46.4 -36.6 -21.25 15.3  HT/VHT20 Beam Forming, M0 to M7, M0 to M9 1ss  4 4 -46.4 -46.1 -47.7 -46.4 -36.6 -21.25 15.3  HT/VHT20 Beam Forming, M0 to M7, M0 to M9 1ss  4 4 -46.4 -46.1 -47.7 -46.4 -36.6 -21.25 15.3  HT/VHT20 Beam Forming, M0 to M7, M0 to M9 1ss  4 4 -46.4 -46.1 -47.7 -46.4 -36.6 -21.25 15.3  HT/VHT20 Beam Forming, M0 to M7, M0 to M9 1ss  4 4 -46.4 -46.1 -47.7 -46.4 -36.6 -21.25 15.3  HT/VHT20 Beam Forming, M0 to M7, M0 to M9 1ss  4 4 -46.4 -46.1 -47.7 -46.4 -36.6 -21.25 13.8  HT/VHT20 Beam Forming, M8 to M15, M0 to M9 2ss  4 4 -46.4 -46.1 -47.7 -46.4 -36.0 -21.25 13.8  HT/VHT20 Beam Forming, M8 to M15, M0 to M9 2ss  4 7 -46.4 -46.1 -47.7 -35.9 -21.25 14.7  HT/VHT20 Beam Forming, M8 to M15, M0 to M9 2ss  4 7 -46.4 -46.1 -47.7 -35.9 -21.25 14.7  HT/VHT20 Beam Forming, M16 to M23, M0 to M9 3ss  4 7 -46.4 -46.1 -47.7 -46.4 -36.6 -21.25 13.3  HT/VHT20 Beam Forming, M16 to M23, M0 to M9 3ss  4 5 -46.4 -46.1 -47.7 -46.4 -36.6 -21.25 13.3  HT/VHT20 Beam Forming, M16 to M23, M0 to M9 3ss  4 5 -46.4 -46.1 -47.7 -46.4 -36.6 -21.25 14.5  HT/VHT20 Beam Forming, M16 to M23, M0 to M9 3ss  4 5 -46.4 -46.1 -47.7 -46.4 -36.6 -21.25 14.5  HT/VHT20 Beam Forming, M16 to M23,		Non HT20, 6 to 54 Mbps	3	4	-46.7	-46.9	-46.7		-38.0	-21.25	16.7
Non HT20 Beam Forming, 6 to 54 Mbps		Non HT20, 6 to 54 Mbps	4	4	-46.7	-46.9	-46.7	-46.6	-36.7	-21.25	15.5
Non HT20 Beam Forming, 6 to 54 Mbps  HT/VHT20, M0 to M7, M0 to M9 1ss  1 4 -46.4 -46.4 -46.1 -47.7 -42.4 -21.25 21.2 18.0 HT/VHT20, M0 to M7, M0 to M9 1ss  2 4 -46.4 -46.1 -47.7 -46.4 -36.6 -21.25 18.0 HT/VHT20, M0 to M7, M0 to M9 1ss  4 4 -46.4 -46.1 -47.7 -46.4 -36.6 -21.25 15.3 HT/VHT20, M0 to M7, M0 to M9 2ss  4 4 -46.4 -46.1 -47.7 -46.4 -36.6 -21.25 15.3 HT/VHT20, M8 to M15, M0 to M9 2ss  4 4 -46.4 -46.1 -47.7 -46.4 -36.6 -21.25 15.3 HT/VHT20, M8 to M15, M0 to M9 2ss  4 4 -46.4 -46.1 -47.7 -46.4 -36.6 -21.25 15.3 HT/VHT20, M8 to M15, M0 to M9 2ss  4 4 -46.4 -46.1 -47.7 -46.4 -36.6 -21.25 15.3 HT/VHT20, M16 to M23, M0 to M9 3ss  4 4 -46.4 -46.1 -47.7 -46.4 -36.6 -21.25 15.3 HT/VHT20, M16 to M23, M0 to M9 3ss  4 4 -46.4 -46.1 -47.7 -46.4 -36.6 -21.25 15.3 HT/VHT20 Beam Forming, M0 to M7, M0 to M9 1ss  4 4 -46.4 -46.1 -47.7 -46.4 -36.6 -21.25 15.3 HT/VHT20 Beam Forming, M0 to M7, M0 to M9 1ss  4 4 -46.4 -46.1 -47.7 -46.4 -36.6 -21.25 15.3 HT/VHT20 Beam Forming, M0 to M7, M0 to M9 1ss  4 4 -46.4 -46.1 -47.7 -46.4 -36.6 -21.25 15.0 HT/VHT20 Beam Forming, M0 to M7, M0 to M9 1ss  4 4 -46.4 -46.1 -47.7 -46.4 -36.0 -21.25 15.0 HT/VHT20 Beam Forming, M0 to M7, M0 to M9 1ss  4 5 -46.4 -46.1 -47.7 -46.4 -36.0 -21.25 13.3 HT/VHT20 Beam Forming, M8 to M15, M0 to M9 2ss  4 7 -46.4 -46.1 -47.7 -35.9 -21.25 13.3 HT/VHT20 Beam Forming, M8 to M15, M0 to M9 2ss  4 7 -46.4 -46.1 -47.7 -35.9 -21.25 13.3 HT/VHT20 Beam Forming, M8 to M15, M0 to M9 2ss  4 7 -46.4 -46.1 -47.7 -35.9 -21.25 13.3 HT/VHT20 Beam Forming, M16 to M23, M0 to M9 3ss  4 5 -46.4 -46.1 -47.7 -36.4 -35.6 -21.25 13.3 HT/VHT20 Beam Forming, M16 to M23, M0 to M9 3ss  4 5 -46.4 -46.1 -47.7 -36.4 -35.6 -21.25 13.3 HT/VHT20 Beam Forming, M16 to M23, M0 to M9 3ss  4 6 -46.4 -46.1 -47.7 -46.4 -35.6 -21.25 13.3 HT/VHT20 Beam Forming, M16 to M23, M0 to M9 3ss  4 7 -46.4 -46.1 -47.7 -46.4 -35.6 -21.25 13.3 HT/VHT20 Beam Forming, M16 to M23, M0 to M9 3ss  4 7 -46.4 -46.1 -47.7 -46.4 -35.6 -21.25 13.3 HT/VHT20 Beam Forming, M16 to M23, M0 to M9 3ss  4 9 -46.4 -46.1 -47.7 -4		Non HT20 Beam Forming, 6 to 54 Mbps	2	7	-46.7	-46.9			-36.8	-21.25	15.5
HT/VHT20, M0 to M7, M0 to M9 1ss 1 4 -46.4 -46.1 -47.7 -37.9 -21.25 18.0 HT/VHT20, M0 to M7, M0 to M9 1ss 2 4 -46.4 -46.1 -47.7 -37.9 -21.25 16.7 HT/VHT20, M0 to M7, M0 to M9 1ss 2 4 -46.4 -46.1 -47.7 -46.4 -36.6 -21.25 15.3 HT/VHT20, M8 to M15, M0 to M9 2ss 2 4 -46.4 -46.1 -47.7 -46.4 -36.6 -21.25 15.3 HT/VHT20, M8 to M15, M0 to M9 2ss 3 4 -46.4 -46.1 -47.7 -46.4 -36.6 -21.25 15.3 HT/VHT20, M8 to M15, M0 to M9 2ss 4 -46.4 -46.1 -47.7 -46.4 -36.6 -21.25 15.3 HT/VHT20, M8 to M15, M0 to M9 2ss 4 -46.4 -46.1 -47.7 -46.4 -36.6 -21.25 15.3 HT/VHT20, M16 to M23, M0 to M9 3ss 4 -46.4 -46.1 -47.7 -46.4 -36.6 -21.25 15.3 HT/VHT20, M16 to M23, M0 to M9 3ss 4 -46.4 -46.1 -47.7 -46.4 -36.6 -21.25 15.3 HT/VHT20 Beam Forming, M0 to M7, M0 to M9 1ss 2 7 -46.4 -46.1 -47.7 -46.4 -36.6 -21.25 15.3 HT/VHT20 Beam Forming, M0 to M7, M0 to M9 1ss 3 9 -49.3 -50.2 -49.9 -36.0 -21.25 14.8 HT/VHT20 Beam Forming, M8 to M15, M0 to M9 2ss 4 -46.4 -46.1 -47.7 -35.9 -21.25 13.8 HT/VHT20 Beam Forming, M8 to M15, M0 to M9 2ss 3 6 -46.4 -46.1 -47.7 -35.9 -21.25 13.8 HT/VHT20 Beam Forming, M8 to M15, M0 to M9 2ss 3 6 -46.4 -46.1 -47.7 -35.9 -21.25 13.3 HT/VHT20 Beam Forming, M8 to M15, M0 to M9 2ss 3 6 -46.4 -46.1 -47.7 -35.9 -21.25 13.3 HT/VHT20 Beam Forming, M8 to M15, M0 to M9 2ss 3 6 -46.4 -46.1 -47.7 -35.9 -21.25 14.7 HT/VHT20 Beam Forming, M8 to M15, M0 to M9 2ss 3 6 -46.4 -46.1 -47.7 -35.9 -21.25 14.7 HT/VHT20 Beam Forming, M8 to M15, M0 to M9 2ss 4 7 -46.4 -46.1 -47.7 -35.9 -21.25 14.7 HT/VHT20 Beam Forming, M8 to M15, M0 to M9 2ss 4 7 -46.4 -46.1 -47.7 -35.9 -21.25 14.3 HT/VHT20 Beam Forming, M16 to M23, M0 to M9 3ss 4 5 -46.4 -46.1 -47.7 -46.4 -35.6 -21.25 13.3 HT/VHT20 Beam Forming, M16 to M23, M0 to M9 3ss 4 5 -46.4 -46.1 -47.7 -46.4 -35.6 -21.25 13.3 HT/VHT20 STBC, M0 to M7 4 2 4 -46.4 -46.1 -47.7 -46.4 -36.1 -47.7 -46.4 -36.6 -21.25 13.8 HT/VHT20 STBC, M0 to M7 4 2 4 -46.4 -46.1 -47.7 -46.4 -36.1 -47.7 -46.4 -36.6 -21.25 18.0 HT/VHT20 STBC, M0 to M7 4 4 4 4 4 4 4 4 4 4 4 4 4 4 4 4 4 4		Non HT20 Beam Forming, 6 to 54 Mbps	3	9	-49.9	-50.3	-49.9		-36.3	-21.25	15.0
HT/VHT20, M0 to M7, M0 to M9 1ss 2 4 -46.4 -46.1 -47.7 -37.9 -21.25 18.0 HT/VHT20, M0 to M7, M0 to M9 1ss 3 4 -46.4 -46.1 -47.7 -46.4 -36.6 -21.25 15.3 HT/VHT20, M8 to M15, M0 to M9 2ss 2 4 -46.4 -46.1 -47.7 -46.4 -36.6 -21.25 15.3 HT/VHT20, M8 to M15, M0 to M9 2ss 3 4 -46.4 -46.1 -47.7 -46.4 -36.6 -21.25 15.3 HT/VHT20, M8 to M15, M0 to M9 2ss 4 -46.4 -46.1 -47.7 -46.4 -36.6 -21.25 15.3 HT/VHT20, M8 to M15, M0 to M9 2ss 4 -46.4 -46.1 -47.7 -46.4 -36.6 -21.25 15.3 HT/VHT20, M8 to M15, M0 to M9 2ss 4 -46.4 -46.1 -47.7 -46.4 -36.6 -21.25 15.3 HT/VHT20, M16 to M23, M0 to M9 3ss 3 4 -46.4 -46.1 -47.7 -46.4 -36.6 -21.25 15.3 HT/VHT20, M16 to M23, M0 to M9 3ss 4 4 -46.4 -46.1 -47.7 -46.4 -36.6 -21.25 15.3 HT/VHT20 Beam Forming, M0 to M7, M0 to M9 1ss 2 7 -46.4 -46.1 -47.7 -46.4 -36.6 -21.25 15.0 HT/VHT20 Beam Forming, M0 to M7, M0 to M9 1ss 3 9 -49.3 -50.2 -49.9 -36.0 -21.25 15.0 HT/VHT20 Beam Forming, M0 to M7, M0 to M9 1ss 4 10 -50.0 -51.6 -52.2 -50.9 -35.1 -21.25 13.8 HT/VHT20 Beam Forming, M8 to M15, M0 to M9 2ss 2 4 -46.4 -46.1 -47.7 -35.9 -21.25 18.0 HT/VHT20 Beam Forming, M8 to M15, M0 to M9 2ss 3 6 -46.4 -46.1 -47.7 -35.9 -21.25 13.3 HT/VHT20 Beam Forming, M8 to M15, M0 to M9 2ss 4 7 -46.4 -46.1 -47.7 -37.9 -21.25 13.3 HT/VHT20 Beam Forming, M8 to M15, M0 to M9 2ss 4 7 -46.4 -46.1 -47.7 -37.9 -21.25 13.3 HT/VHT20 Beam Forming, M16 to M23, M0 to M9 2ss 4 7 -46.4 -46.1 -47.7 -37.9 -21.25 13.3 HT/VHT20 Beam Forming, M16 to M23, M0 to M9 3ss 4 -46.4 -46.1 -47.7 -48.0 -47.2 -34.6 -21.25 13.3 HT/VHT20 STBC, M0 to M7 4 4 -46.4 -46.1 -46.1 -47.7 -46.4 -35.6 -21.25 14.3 HT/VHT20 STBC, M0 to M7 4 4 -46.4 -46.1 -46.1 -47.7 -46.4 -35.6 -21.25 18.0 HT/VHT20 STBC, M0 to M7 4 4 -46.4 -46.1 -46.1 -47.7 -46.4 -35.6 -21.25 18.0 HT/VHT20 STBC, M0 to M7 4 4 -46.4 -46.1 -46.1 -47.7 -46.4 -37.9 -21.25 16.7 HT/VHT20 STBC, M0 to M7 4 4 -46.4 -46.1 -46.1 -47.7 -46.4 -37.9 -21.25 16.7 HT/VHT20 STBC, M0 to M7 4 4 4 -46.4 -46.1 -46.1 -47.7 -46.4 -37.9 -21.25 16.7 HT/VHT20 STBC, M0 to M7 4 4 4 4 4 4 4 4 4 4 4 4 4 4 4 4 4 4		Non HT20 Beam Forming, 6 to 54 Mbps	4	10	-51.3	-51.4	-50.6	-51.0	-35.0	-21.25	13.8
HT/VHT20, M0 to M7, M0 to M9 1ss		HT/VHT20, M0 to M7, M0 to M9 1ss	1	4	-46.4				-42.4	-21.25	21.2
HT/VHT20, M0 to M7, M0 to M9 1ss		HT/VHT20, M0 to M7, M0 to M9 1ss	2	4	-46.4	-46.1			-39.2	-21.25	18.0
HT/VHT20, M8 to M15, M0 to M9 2ss 2 4 -46.4 -46.1 -47.7 -37.9 -21.25 18.0  HT/VHT20, M8 to M15, M0 to M9 2ss 3 4 -46.4 -46.1 -47.7 -46.4 -36.6 -21.25 15.3  HT/VHT20, M8 to M15, M0 to M9 2ss 4 4 -46.4 -46.1 -47.7 -46.4 -36.6 -21.25 15.3  HT/VHT20, M16 to M23, M0 to M9 3ss 3 4 -46.4 -46.1 -47.7 -46.4 -36.6 -21.25 15.3  HT/VHT20, M16 to M23, M0 to M9 3ss 4 4 -46.4 -46.1 -47.7 -46.4 -36.6 -21.25 15.3  HT/VHT20 Beam Forming, M0 to M7, M0 to M9 1ss 2 7 -46.4 -46.1 -47.7 -46.4 -36.6 -21.25 15.0  HT/VHT20 Beam Forming, M0 to M7, M0 to M9 1ss 3 9 -49.3 -50.2 -49.9 -36.0 -21.25 14.8  HT/VHT20 Beam Forming, M0 to M7, M0 to M9 1ss 4 10 -50.0 -51.6 -52.2 -50.9 -35.1 -21.25 13.8  HT/VHT20 Beam Forming, M8 to M15, M0 to M9 2ss 2 4 -46.4 -46.1 -47.7 -35.9 -21.25 18.0  HT/VHT20 Beam Forming, M8 to M15, M0 to M9 2ss 4 7 -46.4 -46.1 -47.7 -35.9 -21.25 14.7  HT/VHT20 Beam Forming, M16 to M23, M0 to M9 3ss 3 4 -46.4 -46.1 -47.7 -37.9 -21.25 16.7  HT/VHT20 Beam Forming, M16 to M23, M0 to M9 3ss 4 5 -46.4 -46.1 -47.7 -46.4 -35.6 -21.25 18.0  HT/VHT20 STBC, M0 to M7 2 4 -46.4 -46.1 -47.7 -37.9 -21.25 18.0  HT/VHT20 STBC, M0 to M7 3 4 -46.4 -46.1 -47.7 -37.9 -21.25 18.0		HT/VHT20, M0 to M7, M0 to M9 1ss	3	4	-46.4	-46.1	-47.7		-37.9	-21.25	16.7
HT/VHT20, M8 to M15, M0 to M9 2ss		HT/VHT20, M0 to M7, M0 to M9 1ss	4	4	-46.4	-46.1	-47.7	-46.4	-36.6	-21.25	15.3
HT/VHT20, M8 to M15, M0 to M9 2ss	5180	HT/VHT20, M8 to M15, M0 to M9 2ss	2	4	-46.4	-46.1			-39.2	-21.25	18.0
HT/VHT20, M6 to M13, M0 to M9 3ss 3 4 -46.4 -46.1 -47.7 -46.4 -36.6 -21.25 15.3 HT/VHT20, M16 to M23, M0 to M9 3ss 4 4 4 -46.4 -46.1 -47.7 -46.4 -36.6 -21.25 15.3 HT/VHT20 Beam Forming, M0 to M7, M0 to M9 1ss 2 7 -46.4 -46.1 -47.7 -46.4 -36.6 -21.25 15.0 HT/VHT20 Beam Forming, M0 to M7, M0 to M9 1ss 3 9 -49.3 -50.2 -49.9 -36.0 -21.25 14.8 HT/VHT20 Beam Forming, M0 to M7, M0 to M9 1ss 4 10 -50.0 -51.6 -52.2 -50.9 -35.1 -21.25 13.8 HT/VHT20 Beam Forming, M8 to M15, M0 to M9 2ss 2 4 -46.4 -46.1 -47.7 -35.9 -21.25 18.0 HT/VHT20 Beam Forming, M8 to M15, M0 to M9 2ss 3 6 -46.4 -46.1 -47.7 -35.9 -21.25 14.7 HT/VHT20 Beam Forming, M8 to M15, M0 to M9 2ss 4 7 -46.4 -49.4 -48.0 -47.2 -34.6 -21.25 13.3 HT/VHT20 Beam Forming, M16 to M23, M0 to M9 3ss 3 4 -46.4 -46.1 -47.7 -37.9 -21.25 16.7 HT/VHT20 STBC, M0 to M7 2 4 -46.4 -46.1 -47.7 -46.4 -35.6 -21.25 18.0 HT/VHT20 STBC, M0 to M7 3 3 4 -46.4 -46.1 -47.7 -37.9 -21.25 18.0		HT/VHT20, M8 to M15, M0 to M9 2ss	3	4	-46.4	-46.1	-47.7		-37.9	-21.25	16.7
HT/VHT20, M16 to M23, M0 to M9 3ss		HT/VHT20, M8 to M15, M0 to M9 2ss	4	4	-46.4	-46.1	-47.7	-46.4	-36.6	-21.25	15.3
HT/VHT20 Beam Forming, M0 to M7, M0 to M9 1ss 2 7 -46.4 -46.1 -36.2 -21.25 15.0 HT/VHT20 Beam Forming, M0 to M7, M0 to M9 1ss 3 9 -49.3 -50.2 -49.9 -36.0 -21.25 14.8 HT/VHT20 Beam Forming, M0 to M7, M0 to M9 1ss 4 10 -50.0 -51.6 -52.2 -50.9 -35.1 -21.25 13.8 HT/VHT20 Beam Forming, M8 to M15, M0 to M9 2ss 2 4 -46.4 -46.1 -47.7 -39.2 -21.25 18.0 HT/VHT20 Beam Forming, M8 to M15, M0 to M9 2ss 3 6 -46.4 -46.1 -47.7 -35.9 -21.25 14.7 HT/VHT20 Beam Forming, M8 to M15, M0 to M9 2ss 4 7 -46.4 -49.4 -48.0 -47.2 -34.6 -21.25 13.3 HT/VHT20 Beam Forming, M16 to M23, M0 to M9 3ss 3 4 -46.4 -46.1 -47.7 -37.9 -21.25 16.7 HT/VHT20 Beam Forming, M16 to M23, M0 to M9 3ss 4 5 -46.4 -46.1 -47.7 -46.4 -35.6 -21.25 14.3 HT/VHT20 STBC, M0 to M7 2 4 -46.4 -46.1 -47.7 -46.4 -39.2 -21.25 18.0 HT/VHT20 STBC, M0 to M7 3 4 -46.4 -46.1 -47.7 -37.9 -21.25 16.7		HT/VHT20, M16 to M23, M0 to M9 3ss	3	4	-46.4	-46.1	-47.7		-37.9	-21.25	16.7
HT/VHT20 Beam Forming, M0 to M7, M0 to M9 1ss 3 9 -49.3 -50.2 -49.9 -36.0 -21.25 14.8  HT/VHT20 Beam Forming, M0 to M7, M0 to M9 1ss 4 10 -50.0 -51.6 -52.2 -50.9 -35.1 -21.25 13.8  HT/VHT20 Beam Forming, M8 to M15, M0 to M9 2ss 2 4 -46.4 -46.1 -47.7 -35.9 -21.25 18.0  HT/VHT20 Beam Forming, M8 to M15, M0 to M9 2ss 3 6 -46.4 -46.1 -47.7 -35.9 -21.25 14.7  HT/VHT20 Beam Forming, M8 to M15, M0 to M9 2ss 4 7 -46.4 -49.4 -48.0 -47.2 -34.6 -21.25 13.3  HT/VHT20 Beam Forming, M16 to M23, M0 to M9 3ss 3 4 -46.4 -46.1 -47.7 -37.9 -21.25 16.7  HT/VHT20 Beam Forming, M16 to M23, M0 to M9 3ss 4 5 -46.4 -46.1 -47.7 -46.4 -35.6 -21.25 14.3  HT/VHT20 STBC, M0 to M7 2 4 -46.4 -46.1 -47.7 -37.9 -21.25 18.0		HT/VHT20, M16 to M23, M0 to M9 3ss	4	4	-46.4	-46.1	-47.7	-46.4	-36.6	-21.25	15.3
HT/VHT20 Beam Forming, M0 to M7, M0 to M9 1ss		HT/VHT20 Beam Forming, M0 to M7, M0 to M9 1ss	2	7	-46.4	-46.1			-36.2	-21.25	15.0
HT/VHT20 Beam Forming, M8 to M15, M0 to M9 2ss 2 4 -46.4 -46.1 -47.7 -35.9 -21.25 18.0 HT/VHT20 Beam Forming, M8 to M15, M0 to M9 2ss 3 6 -46.4 -46.1 -47.7 -35.9 -21.25 14.7 HT/VHT20 Beam Forming, M8 to M15, M0 to M9 2ss 4 7 -46.4 -49.4 -48.0 -47.2 -34.6 -21.25 13.3 HT/VHT20 Beam Forming, M16 to M23, M0 to M9 3ss 3 4 -46.4 -46.1 -47.7 -37.9 -21.25 16.7 HT/VHT20 Beam Forming, M16 to M23, M0 to M9 3ss 4 5 -46.4 -46.1 -47.7 -46.4 -35.6 -21.25 14.3 HT/VHT20 STBC, M0 to M7 2 4 -46.4 -46.1 -47.7 -37.9 -21.25 18.0 HT/VHT20 STBC, M0 to M7 3 4 -46.4 -46.1 -47.7 -37.9 -21.25 16.7		HT/VHT20 Beam Forming, M0 to M7, M0 to M9 1ss	3	9	-49.3	-50.2	-49.9		-36.0	-21.25	14.8
HT/VHT20 Beam Forming, M8 to M15, M0 to M9 2ss 3 6 -46.4 -46.1 -47.7 -35.9 -21.25 14.7  HT/VHT20 Beam Forming, M8 to M15, M0 to M9 2ss 4 7 -46.4 -49.4 -48.0 -47.2 -34.6 -21.25 13.3  HT/VHT20 Beam Forming, M16 to M23, M0 to M9 3ss 3 4 -46.4 -46.1 -47.7 -37.9 -21.25 16.7  HT/VHT20 Beam Forming, M16 to M23, M0 to M9 3ss 4 5 -46.4 -46.1 -47.7 -46.4 -35.6 -21.25 14.3  HT/VHT20 STBC, M0 to M7 2 4 -46.4 -46.1 -47.7 -39.2 -21.25 18.0  HT/VHT20 STBC, M0 to M7 3 4 -46.4 -46.1 -47.7 -37.9 -21.25 16.7		HT/VHT20 Beam Forming, M0 to M7, M0 to M9 1ss	4	10	-50.0	-51.6	-52.2	-50.9	-35.1	-21.25	13.8
HT/VHT20 Beam Forming, M8 to M15, M0 to M9 2ss       4       7       -46.4       -49.4       -48.0       -47.2       -34.6       -21.25       13.3         HT/VHT20 Beam Forming, M16 to M23, M0 to M9 3ss       3       4       -46.4       -46.1       -47.7       -37.9       -21.25       16.7         HT/VHT20 Beam Forming, M16 to M23, M0 to M9 3ss       4       5       -46.4       -46.1       -47.7       -46.4       -35.6       -21.25       14.3         HT/VHT20 STBC, M0 to M7       2       4       -46.4       -46.1       -47.7       -37.9       -21.25       18.0         HT/VHT20 STBC, M0 to M7       3       4       -46.4       -46.1       -47.7       -37.9       -21.25       16.7		HT/VHT20 Beam Forming, M8 to M15, M0 to M9 2ss	2	4	-46.4	-46.1			-39.2	-21.25	18.0
HT/VHT20 Beam Forming, M16 to M23, M0 to M9 3ss       3       4       -46.4       -46.1       -47.7       -37.9       -21.25       16.7         HT/VHT20 Beam Forming, M16 to M23, M0 to M9 3ss       4       5       -46.4       -46.1       -47.7       -46.4       -35.6       -21.25       14.3         HT/VHT20 STBC, M0 to M7       2       4       -46.4       -46.1       -47.7       -39.2       -21.25       18.0         HT/VHT20 STBC, M0 to M7       3       4       -46.4       -46.1       -47.7       -37.9       -21.25       16.7		HT/VHT20 Beam Forming, M8 to M15, M0 to M9 2ss	3	6	-46.4	-46.1	-47.7		-35.9	-21.25	14.7
HT/VHT20 Beam Forming, M16 to M23, M0 to M9 3ss       4       5       -46.4       -46.1       -47.7       -46.4       -35.6       -21.25       14.3         HT/VHT20 STBC, M0 to M7       2       4       -46.4       -46.1       -47.7       -39.2       -21.25       18.0         HT/VHT20 STBC, M0 to M7       3       4       -46.4       -46.1       -47.7       -37.9       -21.25       16.7		HT/VHT20 Beam Forming, M8 to M15, M0 to M9 2ss	4	7	-46.4	-49.4	-48.0	-47.2	-34.6	-21.25	13.3
HT/VHT20 STBC, M0 to M7       2       4       -46.4       -46.1       -39.2       -21.25       18.0         HT/VHT20 STBC, M0 to M7       3       4       -46.4       -46.1       -47.7       -37.9       -21.25       16.7		HT/VHT20 Beam Forming, M16 to M23, M0 to M9 3ss	3	4	-46.4	-46.1	-47.7		-37.9	-21.25	16.7
HT/VHT20 STBC, M0 to M7 3 4 -46.4 -46.1 -47.7 -37.9 -21.25 16.7		HT/VHT20 Beam Forming, M16 to M23, M0 to M9 3ss	4	5	-46.4	-46.1	-47.7	-46.4	-35.6	-21.25	14.3
		HT/VHT20 STBC, M0 to M7	2	4	-46.4	-46.1			-39.2	-21.25	18.0
HT/VHT20 STBC, M0 to M7 4 4 -46.4 -46.1 -47.7 -46.4 -36.6 -21.25 15.3		HT/VHT20 STBC, M0 to M7	3	4	-46.4	-46.1	-47.7		-37.9	-21.25	16.7
		HT/VHT20 STBC, M0 to M7	4	4	-46.4	-46.1	-47.7	-46.4	-36.6	-21.25	15.3
Non HT40 Duplicate, 6 to 54 Mbps 1 4 -46.6 -42.6 -21.35 21.3	5190	Non HT40 Duplicate, 6 to 54 Mbps	1	4	-46.6				-42.6	-21.35	21.3
Non HT40 Duplicate, 6 to 54 Mbps 2 4 -46.2 -46.7 -39.4 -21.35 18.1		Non HT40 Duplicate, 6 to 54 Mbps	2	4	-46.2	-46.7			-39.4	-21.35	18.1
S     Non HT40 Duplicate, 6 to 54 Mbps     3     4     -46.2     -46.7     -46.7     -37.8     -21.35     16.4		Non HT40 Duplicate, 6 to 54 Mbps	3	4	-46.2	-46.7	-46.7		-37.8	-21.35	16.4
Non HT40 Duplicate, 6 to 54 Mbps 4 4 -46.2 -46.7 -46.7 -47.1 -36.6 -21.35 15.3		Non HT40 Duplicate, 6 to 54 Mbps	4	4	-46.2	-46.7	-46.7	-47.1	-36.6	-21.35	15.3
HT/VHT40, M0 to M7, M0 to M9 1ss 1 4 -45.4 -41.4 -21.35 20.1		HT/VHT40, M0 to M7, M0 to M9 1ss	1	4	-45.4				-41.4	-21.35	20.1
HT//HT/10 M0 to M7 M0 to M0 1ee 2 4 45 4 45 1 29 2 21 25 16 0		HT/VHT40, M0 to M7, M0 to M9 1ss	2	4	-45.4	-45.1			-38.2	-21.35	16.9

Page No: 36 of 72



HT/WHT40, M0 to M7, M0 to M9 1ss  HT/WHT40, M0 to M7, M0 to M9 1ss  HT/WHT40, M0 to M7, M0 to M9 2ss  HT/WHT40, M8 to M15, M0 to M9 2ss  HT/WHT40, M1 to M15, M0 to M9 2ss  HT/WHT40, M16 to M23, M0 to M9 3ss  HT/WHT40 Beam Forming, M0 to M7, M0 to M9 1ss  HT/WHT40 Beam Forming, M0 to M7, M0 to M9 1ss  HT/WHT40 Beam Forming, M1 to M15, M0 to M9 2ss  HT/WHT40 Beam Forming, M8 to M15, M0 to M9 2ss  HT/WHT40 Beam Forming, M8 to M15, M0 to M9 2ss  HT/WHT40 Beam Forming, M8 to M15, M0 to M9 2ss  HT/WHT40 Beam Forming, M8 to M15, M0 to M9 2ss  HT/WHT40 Beam Forming, M8 to M15, M0 to M9 2ss  HT/WHT40 Beam Forming, M16 to M23, M0 to M9 2ss  HT/WHT40 Beam Forming, M16 to M23, M0 to M9 2ss  HT/WHT40 Beam Forming, M16 to M23, M0 to M9 2ss  HT/WHT40 Beam Forming, M16 to M23, M0 to M9 2ss  HT/WHT40 Beam Forming, M16 to M23, M0 to M9 2ss  HT/WHT40 Beam Forming, M16 to M23, M0 to M9 3ss  HT/WHT40 Beam Forming, M16 to M23, M0 to M9 3ss  HT/WHT40 SEBC, M0 to M7  HT/WHT40 STBC, M0 to M7  HT/WHT40, M16 to 54 Mbps  HT/WHT40, M0 to M9 1ss  HT/WHT40, M0 to M9 3ss  HT/WHT40, M16, M0 t	
HT/VHT40, M8 to M15, M0 to M9 2ss	17.4
HT/VHT40, M8 to M15, M0 to M9 2ss	16.0
HT/VHT40, M8 to M15, M0 to M9 2ss	16.9
HT/VHT40, M16 to M23, M0 to M9 3ss	17.4
HT/VHT40, M16 to M23, M0 to M9 3ss	16.0
HT/VHT40 Beam Forming, M0 to M7, M0 to M9 1ss 2 7 -49.9 -49.9 -39.8 -21.35 HT/VHT40 Beam Forming, M0 to M7, M0 to M9 1ss 4 10 -51.3 -54.7 -51.7 -50.4 -35.7 -21.35 HT/VHT40 Beam Forming, M8 to M15, M0 to M9 2ss 2 4 -45.4 -45.1 -38.2 -21.35 HT/VHT40 Beam Forming, M8 to M15, M0 to M9 2ss 3 6 -49.7 -49.9 -49.8 -39.0 -21.35 HT/VHT40 Beam Forming, M8 to M15, M0 to M9 2ss 3 6 -49.7 -49.9 -49.8 -39.0 -21.35 HT/VHT40 Beam Forming, M8 to M15, M0 to M9 2ss 4 7 -50.6 -50.5 -50.7 -50.1 -37.4 -21.35 HT/VHT40 Beam Forming, M8 to M15, M0 to M9 2ss 4 7 -50.6 -50.5 -50.7 -50.1 -37.4 -21.35 HT/VHT40 Beam Forming, M16 to M23, M0 to M9 3ss 3 4 -46.5 -49.4 -47.3 -38.8 -21.35 HT/VHT40 Beam Forming, M16 to M23, M0 to M9 3ss 4 5 -49.7 -49.9 -49.8 -46.6 -37.7 -21.35 HT/VHT40 STBC, M0 to M7 2 4 -45.4 -45.1 -38.2 -21.35 HT/VHT40 STBC, M0 to M7 3 4 -46.5 -49.4 -47.3 -46.8 -37.3 -21.35 HT/VHT40 STBC, M0 to M7 4 4 -46.5 -49.4 -47.3 -46.8 -37.3 -21.35 Non HT80 Duplicate, 6 to 54 Mbps 1 4 -41.0 -46.3 -37.4 -21.45 Non HT80 Duplicate, 6 to 54 Mbps 2 4 -41.0 -46.3 -37.4 -21.45 Non HT80 Duplicate, 6 to 54 Mbps 3 4 -46.9 -46.7 -47.1 -41.1 -34.6 -21.45 VHT80, M0 to M9 1ss 1 4 -45.8 -46.6 -39.2 -21.45 VHT80, M0 to M9 1ss 1 4 -45.8 -46.6 -39.2 -21.45 VHT80, M0 to M9 1ss 1 4 -48.8 -48.7 -49.3 -47.0 -38.3 -21.45 VHT80, M0 to M9 2ss 1 4 -48.8 -48.7 -49.3 -47.0 -38.3 -21.45 VHT80, M0 to M9 2ss 1 4 -48.8 -48.7 -49.3 -47.0 -38.3 -21.45 VHT80, M0 to M9 2ss 1 4 -48.8 -48.7 -49.3 -47.0 -38.3 -21.45 VHT80, M0 to M9 2ss 1 4 -48.8 -48.7 -49.3 -47.0 -38.3 -21.45 VHT80, M0 to M9 2ss 1 4 -48.8 -48.7 -49.3 -47.0 -38.3 -21.45 VHT80, M0 to M9 3ss 1 4 -46.5 -49.0 -46.3 -37.9 -21.45 VHT80, M0 to M9 3ss 1 4 -48.8 -48.7 -49.3 -47.0 -38.3 -21.45 VHT80, M0 to M9 3ss 1 4 -48.8 -48.7 -49.3 -47.0 -38.3 -21.45 VHT80, M0 to M9 3ss 1 4 -48.8 -48.7 -49.3 -47.0 -38.3 -21.45 VHT80, M0 to M9 3ss 1 4 -48.8 -48.7 -49.3 -47.0 -38.3 -21.45 VHT80, M0 to M9 3ss 1 4 -48.8 -48.7 -49.3 -47.0 -38.3 -21.45 VHT80, M0 to M9 3ss 1 4 -48.8 -48.7 -49.3 -47.0 -38.3 -21.45 VHT80, M0 to M9 3ss 1 4 -48.8	17.4
HT/VHT40 Beam Forming, M0 to M7, M0 to M9 1ss	16.0
HT/VHT40 Beam Forming, M0 to M7, M0 to M9 1ss	18.4
HT/VHT40 Beam Forming, M8 to M15, M0 to M9 2ss 2 4 -45.4 -45.1 -38.2 -21.35 HT/VHT40 Beam Forming, M8 to M15, M0 to M9 2ss 3 6 -49.7 -49.9 -49.8 -39.0 -21.35 HT/VHT40 Beam Forming, M8 to M15, M0 to M9 2ss 4 7 -50.6 -50.5 -50.7 -50.1 -37.4 -21.35 HT/VHT40 Beam Forming, M16 to M23, M0 to M9 3ss 3 4 -46.5 -49.4 -47.3 -38.8 -21.35 HT/VHT40 Beam Forming, M16 to M23, M0 to M9 3ss 4 5 -49.7 -49.9 -49.8 -46.6 -37.7 -21.35 HT/VHT40 Beam Forming, M16 to M23, M0 to M9 3ss 4 5 -49.7 -49.9 -49.8 -46.6 -37.7 -21.35 HT/VHT40 STBC, M0 to M7 2 4 -45.4 -45.1 -38.2 -21.35 HT/VHT40 STBC, M0 to M7 3 4 -46.5 -49.4 -47.3 -38.8 -21.35 HT/VHT40 STBC, M0 to M7 4 4 -46.5 -49.4 -47.3 -46.8 -37.3 -21.35 HT/VHT40 STBC, M0 to M7 4 4 -46.5 -49.4 -47.3 -46.8 -37.3 -21.35 HT/VHT40 STBC, M0 to M7 4 4 -46.5 -49.4 -47.3 -46.8 -37.3 -21.35 HT/VHT40 STBC, M0 to M7 4 4 -46.5 -49.4 -47.3 -46.8 -37.3 -21.35 HT/VHT40 STBC, M0 to M7 4 4 -46.5 -49.4 -47.3 -46.8 -37.3 -21.35 HT/VHT40 STBC, M0 to M7 4 4 -46.5 -49.4 -47.3 -46.8 -37.3 -21.35 HT/VHT40 STBC, M0 to M7 4 4 -46.5 -49.4 -47.3 -46.8 -37.3 -21.35 HT/VHT40 STBC, M0 to M7 4 4 -46.5 -49.4 -47.3 -46.8 -37.3 -21.35 HT/VHT40 STBC, M0 to M7 4 4 -46.5 -49.4 -47.3 -46.8 -37.3 -21.35 HT/VHT40 STBC, M0 to M7 4 4 -46.5 -49.4 -47.3 -46.8 -37.3 -21.45 HT/VHT40 STBC, M0 to M9 1ss 4 4 -46.5 -49.4 -47.1 -41.1 -34.6 -21.45 HT/VHT40 STBC, M0 to M9 1ss 4 4 -45.8 -46.6 -30.2 -21.45 HT/VHT40, M0 to M9 1ss 4 4 -45.8 -46.6 -30.2 -21.45 HT/VHT40, M0 to M9 2ss 4 4 -45.8 -46.6 -30.2 -21.45 HT/VHT40, M0 to M9 2ss 4 4 -45.8 -46.6 -30.2 -21.45 HT/VHT40, M0 to M9 2ss 4 4 -45.8 -46.6 -30.2 -21.45 HT/VHT40, M0 to M9 3ss 4 4 -45.5 -49.0 -46.3 -37.9 -21.45 HT/VHT40, M0 to M9 3ss 4 4 -45.5 -49.0 -46.3 -37.9 -21.45 HT/T40, M0 to M9 3ss 4 4 -45.5 -49.0 -46.3 -37.9 -21.45 HT/T40, M0 to M9 3ss 4 4 -45.5 -49.0 -46.3 -37.9 -21.45 HT/T40, M0 to M9 3ss 4 4 -45.5 -49.0 -46.3 -37.9 -21.45 HT/T40, M0 to M9 3ss 4 4 -45.5 -49.0 -46.3 -37.9 -21.45 HT/T40, M0 to M9 3ss 4 4 -45.5 -49.0 -46.3 -37.9 -21.45 HT/T40, M0 to M9 3ss 4 4 -45.5 -49.0 -46.3 -37.	15.5
HT/VHT40 Beam Forming, M8 to M15, M0 to M9 2ss	14.4
HT/VHT40 Beam Forming, M8 to M15, M0 to M9 2ss	16.9
HT/VHT40 Beam Forming, M16 to M23, M0 to M9 3ss 3 4 -46.5 -49.4 -47.3 -38.8 -21.35   HT/VHT40 Beam Forming, M16 to M23, M0 to M9 3ss 4 5 -49.7 -49.9 -49.8 -46.6 -37.7 -21.35   HT/VHT40 STBC, M0 to M7 2 4 -45.4 -45.1 -38.2 -21.35   HT/VHT40 STBC, M0 to M7 3 4 -46.5 -49.4 -47.3 -38.8 -21.35   HT/VHT40 STBC, M0 to M7 4 4 -46.5 -49.4 -47.3 -38.8 -21.35   HT/VHT40 STBC, M0 to M7 4 4 -46.5 -49.4 -47.3 -46.8 -37.3 -21.35    Non HT80 Duplicate, 6 to 54 Mbps 2 4 -41.0 -46.3 -37.4 -21.45   Non HT80 Duplicate, 6 to 54 Mbps 3 4 -46.9 -46.7 -47.1 -38.1 -21.45   Non HT80 Duplicate, 6 to 54 Mbps 3 4 -46.9 -46.7 -47.1 -41.1 -34.6 -21.45   Non HT80 Duplicate, 6 to 54 Mbps 4 4 -45.8 -46.9 -46.7 -47.1 -41.1 -34.6 -21.45   VHT80, M0 to M9 1ss 1 4 -45.8 -46.6 -39.2 -21.45   VHT80, M0 to M9 1ss 2 4 -45.8 -46.6 -39.2 -21.45   VHT80, M0 to M9 1ss 4 4 4 -48.8 -48.7 -49.3 -47.0 -38.3 -21.45   VHT80, M0 to M9 2ss 4 4 -48.8 -48.7 -49.3 -47.0 -38.3 -21.45   VHT80, M0 to M9 2ss 4 4 -48.8 -48.7 -49.3 -47.0 -38.3 -21.45   VHT80, M0 to M9 2ss 4 4 -45.5 -49.0 -46.3 -37.9 -21.45   VHT80, M0 to M9 2ss 4 4 -48.8 -48.7 -49.3 -47.0 -38.3 -21.45   VHT80, M0 to M9 2ss 4 4 -48.8 -48.7 -49.3 -47.0 -38.3 -21.45   VHT80, M0 to M9 3ss 4 4 -48.8 -48.7 -49.3 -47.0 -38.3 -21.45   VHT80, M0 to M9 3ss 4 4 -48.8 -48.7 -49.3 -47.0 -38.3 -21.45   VHT80, M0 to M9 3ss 4 4 -48.8 -48.7 -49.3 -47.0 -38.3 -21.45   VHT80, M0 to M9 3ss 4 4 -48.8 -48.7 -49.3 -47.0 -38.3 -21.45   VHT80, M0 to M9 3ss 4 4 -48.8 -48.7 -49.3 -47.0 -38.3 -21.45   VHT80, M0 to M9 3ss 4 4 -48.8 -48.7 -49.3 -47.0 -38.3 -21.45   VHT80, M0 to M9 3ss 4 4 -48.8 -48.7 -49.3 -47.0 -38.3 -21.45   VHT80, M0 to M9 3ss 4 4 -48.8 -48.7 -49.3 -47.0 -38.3 -21.45   VHT80, M0 to M9 3ss 4 4 -48.8 -48.7 -49.3 -47.0 -38.3 -21.45   VHT80, M0 to M9 3ss 4 4 -48.8 -48.7 -49.3 -47.0 -38.3 -21.45   VHT80, M0 to M9 3ss 4 4 -45.5 -49.0 -46.3 -37.9 -21.45   VHT80, M0 to M9 3ss 4 4 -45.5 -49.0 -46.3 -37.9 -21.45   VHT80, M0 to M9 3ss 4 4 -45.5 -49.0 -46.3 -37.9 -21.45   VHT80, M0 to M9 3ss 3 -21.45   VHT80, M0 to M9 3ss 4 -45	17.7
HT/VHT40 Beam Forming, M16 to M23, M0 to M9 3ss	16.1
HT/VHT40 STBC, M0 to M7  HT/VHT40 STBC, M0 to M9  HT/VHT40 STBC, M0 to M9 ss  HT/VHT80 Duplicate, 6 to 54 Mbps  HT/VHT40 STBC, M0 to M9 ss  HT/VHT80 Duplicate, 6 to 54 Mbps  HT/VHT80 Duplicate,	17.4
HT/VHT40 STBC, M0 to M7  HT/VH140 STBC, M0 to M7  HT/H140 STBC, M0 to M7  HT/H141 -44.4  HT/H141 -4	16.4
Non HT80 Duplicate, 6 to 54 Mbps	16.9
Non HT80 Duplicate, 6 to 54 Mbps  4 4 -46.9 -46.7 -47.1 -41.1 -34.6 -21.45  Non HT80, M0 to M9 1ss  VHT80, M0 to M9 1ss  1 4 -45.8  VHT80, M0 to M9 1ss  2 4 -45.8 -46.6  VHT80, M0 to M9 1ss  3 4 -45.5 -49.0 -46.3 -37.9 -21.45  VHT80, M0 to M9 2ss  VHT80, M0 to M9 2ss  2 4 -45.8 -46.6  VHT80, M0 to M9 2ss  3 4 -45.5 -49.0 -46.3 -37.9 -21.45  VHT80, M0 to M9 2ss  VHT80, M0 to M9 2ss  4 4 -48.8 -48.7 -49.3 -47.0 -38.3 -21.45  VHT80, M0 to M9 3ss  4 4 -48.8 -48.7 -49.3 -47.0 -38.3 -21.45  VHT80, M0 to M9 3ss  4 4 -48.8 -48.7 -49.3 -47.0 -38.3 -21.45  VHT80, M0 to M9 3ss  4 4 -48.8 -48.7 -49.3 -47.0 -38.3 -21.45  VHT80 Beam Forming, M0 to M7, M0 to M9 1ss  2 7 -48.8 -48.7 -49.3 -47.0 -38.3 -21.45  VHT80 Beam Forming, M0 to M7, M0 to M9 1ss  3 9 -51.1 -50.3 -51.7 -37.2 -21.45  VHT80 Beam Forming, M0 to M7, M0 to M9 1ss  4 10 -54.9 -55.8 -55.0 -55.3 -39.2 -21.45	17.4
Non HT80 Duplicate, 6 to 54 Mbps	16.0
Non HT80 Duplicate, 6 to 54 Mbps	
Non HT80 Duplicate, 6 to 54 Mbps Non HT80 Duplicate, 6 to 54 Mbps VHT80, M0 to M9 1ss VHT80, M0 to M9 2ss VHT80, M0 to M9 3ss VHT80 Beam Forming, M0 to M7, M0 to M9 1ss VHT80 Beam Forming, M0 to M7, M0 to M9 1ss VHT80 Beam Forming, M0 to M7, M0 to M9 1ss VHT80 Beam Forming, M0 to M7, M0 to M9 1ss VHT80 Beam Forming, M0 to M7, M0 to M9 1ss VHT80 Beam Forming, M0 to M7, M0 to M9 1ss VHT80 Beam Forming, M0 to M7, M0 to M9 1ss VHT80 Beam Forming, M0 to M7, M0 to M9 1ss VHT80 Beam Forming, M0 to M7, M0 to M9 1ss VHT80 Beam Forming, M0 to M7, M0 to M9 1ss VHT80 Beam Forming, M0 to M7, M0 to M9 1ss VHT80 Beam Forming, M0 to M7, M0 to M9 1ss VHT80 Beam Forming, M0 to M7, M0 to M9 1ss VHT80 Beam Forming, M0 to M7, M0 to M9 1ss VHT80 Forming, M0 to M7, M0 to M9 1ss VHT80 Forming, M0 to M7, M0 to M9 1ss VHT80 Forming, M0 to M7, M0 to M9 1ss VHT80 Forming, M0 to M7, M0 to M9 1ss VHT80 Forming, M0 to M7, M0 to M9 1ss VHT80 Forming, M0 to M7, M0 to M9 1ss VHT80 Forming, M0 to M7, M0 to M9 1ss VHT80 Forming, M0 to M7, M0 to M9 1ss	16.0
Non HT80 Duplicate, 6 to 54 Mbps  VHT80, M0 to M9 1ss  1 4 -46.9 -46.7 -47.1 -41.1 -34.6 -21.45  VHT80, M0 to M9 1ss  2 4 -45.8 -46.6 -39.2 -21.45  VHT80, M0 to M9 1ss  3 4 -45.5 -49.0 -46.3 -37.9 -21.45  VHT80, M0 to M9 2ss  VHT80, M0 to M9 2ss  2 4 -45.8 -46.6 -39.2 -21.45  VHT80, M0 to M9 2ss  2 4 -45.8 -46.6 -39.2 -21.45  VHT80, M0 to M9 2ss  2 4 -45.8 -46.6 -39.2 -21.45  VHT80, M0 to M9 2ss  3 4 -45.5 -49.0 -46.3 -37.9 -21.45  VHT80, M0 to M9 2ss  4 4 -48.8 -48.7 -49.3 -47.0 -38.3 -21.45  VHT80, M0 to M9 3ss  4 4 -48.8 -48.7 -49.3 -47.0 -38.3 -21.45  VHT80, M0 to M9 3ss  4 4 -48.8 -48.7 -49.3 -47.0 -38.3 -21.45  VHT80, M0 to M9 3ss  4 4 -48.8 -48.7 -49.3 -47.0 -38.3 -21.45  VHT80 Beam Forming, M0 to M7, M0 to M9 1ss  VHT80 Beam Forming, M0 to M7, M0 to M9 1ss  3 9 -51.1 -50.3 -51.7 -37.2 -21.45  VHT80 Beam Forming, M0 to M7, M0 to M9 1ss  4 10 -54.9 -55.8 -55.0 -55.3 -39.2 -21.45	14.4
VHT80, M0 to M9 1ss  VHT80, M0 to M9 1ss  2 4 -45.8 -46.6  VHT80, M0 to M9 1ss  3 4 -45.5 -49.0 -46.3  VHT80, M0 to M9 1ss  VHT80, M0 to M9 1ss  4 4 -48.8 -48.7 -49.3 -47.0 -38.3 -21.45  VHT80, M0 to M9 2ss  VHT80, M0 to M9 2ss  2 4 -45.5 -49.0 -46.3  VHT80, M0 to M9 2ss  3 4 -45.5 -49.0 -46.3  VHT80, M0 to M9 2ss  3 4 -45.5 -49.0 -46.3  VHT80, M0 to M9 2ss  VHT80, M0 to M9 3ss  4 4 -48.8 -48.7 -49.3 -47.0 -38.3 -21.45  VHT80, M0 to M9 3ss  3 4 -45.5 -49.0 -46.3  VHT80, M0 to M9 3ss  VHT80, M0 to M9 3ss  4 4 -48.8 -48.7 -49.3 -47.0 -38.3 -21.45  VHT80, M0 to M9 3ss  VHT80, M0 to M9 3ss  VHT80, M0 to M9 3ss  4 4 -48.8 -48.7 -49.3 -47.0 -38.3 -21.45  VHT80 Beam Forming, M0 to M7, M0 to M9 1ss  VHT80 Beam Forming, M0 to M7, M0 to M9 1ss  VHT80 Beam Forming, M0 to M7, M0 to M9 1ss  VHT80 Beam Forming, M0 to M7, M0 to M9 1ss  VHT80 Beam Forming, M0 to M7, M0 to M9 1ss  VHT80 Beam Forming, M0 to M7, M0 to M9 1ss  VHT80 Beam Forming, M0 to M7, M0 to M9 1ss  VHT80 Beam Forming, M0 to M7, M0 to M9 1ss  3 9 -51.1 -50.3 -51.7 -37.2 -21.45	16.7
VHT80, M0 to M9 1ss  VHT80, M0 to M9 1ss  3 4 -45.5 -49.0 -46.3 -37.9 -21.45  VHT80, M0 to M9 1ss  4 4 -48.8 -48.7 -49.3 -47.0 -38.3 -21.45  VHT80, M0 to M9 2ss  VHT80, M0 to M9 2ss  2 4 -45.8 -46.6 -39.2 -21.45  VHT80, M0 to M9 2ss  3 4 -45.5 -49.0 -46.3 -37.9 -21.45  VHT80, M0 to M9 2ss  3 4 -45.5 -49.0 -46.3 -37.9 -21.45  VHT80, M0 to M9 3ss  4 4 -48.8 -48.7 -49.3 -47.0 -38.3 -21.45  VHT80, M0 to M9 3ss  VHT80, M0 to M9 3ss  4 4 -48.8 -48.7 -49.3 -47.0 -38.3 -21.45  VHT80 Beam Forming, M0 to M7, M0 to M9 1ss  VHT80 Beam Forming, M0 to M7, M0 to M9 1ss  VHT80 Beam Forming, M0 to M7, M0 to M9 1ss  VHT80 Beam Forming, M0 to M7, M0 to M9 1ss  VHT80 Beam Forming, M0 to M7, M0 to M9 1ss  VHT80 Beam Forming, M0 to M7, M0 to M9 1ss  VHT80 Beam Forming, M0 to M7, M0 to M9 1ss  VHT80 Beam Forming, M0 to M7, M0 to M9 1ss  VHT80 Beam Forming, M0 to M7, M0 to M9 1ss  VHT80 Beam Forming, M0 to M7, M0 to M9 1ss  VHT80 Beam Forming, M0 to M7, M0 to M9 1ss  VHT80 Beam Forming, M0 to M7, M0 to M9 1ss  VHT80 Beam Forming, M0 to M7, M0 to M9 1ss  VHT80 Beam Forming, M0 to M7, M0 to M9 1ss  VHT80 Beam Forming, M0 to M7, M0 to M9 1ss  VHT80 Beam Forming, M0 to M7, M0 to M9 1ss  VHT80 Beam Forming, M0 to M7, M0 to M9 1ss	13.1
VHT80, M0 to M9 1ss  VHT80, M0 to M9 1ss  4 4 4 -48.8 -48.7 -49.3 -47.0 -38.3 -21.45  VHT80, M0 to M9 2ss  2 4 -45.8 -46.6 -39.2 -21.45  VHT80, M0 to M9 2ss  3 4 -45.5 -49.0 -46.3 -37.9 -21.45  VHT80, M0 to M9 2ss  3 4 -45.5 -49.0 -46.3 -37.9 -21.45  VHT80, M0 to M9 2ss  4 4 -48.8 -48.7 -49.3 -47.0 -38.3 -21.45  VHT80, M0 to M9 3ss  4 4 -45.5 -49.0 -46.3 -37.9 -21.45  VHT80, M0 to M9 3ss  3 4 -45.5 -49.0 -46.3 -37.9 -21.45  VHT80, M0 to M9 3ss  4 4 -48.8 -48.7 -49.3 -47.0 -38.3 -21.45  VHT80 Beam Forming, M0 to M7, M0 to M9 1ss  VHT80 Beam Forming, M0 to M7, M0 to M9 1ss  VHT80 Beam Forming, M0 to M7, M0 to M9 1ss  VHT80 Beam Forming, M0 to M7, M0 to M9 1ss  VHT80 Beam Forming, M0 to M7, M0 to M9 1ss  VHT80 Beam Forming, M0 to M7, M0 to M9 1ss  VHT80 Beam Forming, M0 to M7, M0 to M9 1ss  VHT80 Beam Forming, M0 to M7, M0 to M9 1ss  3 4 -45.5 -49.0 -46.3 -37.9 -21.45  VHT80 Beam Forming, M0 to M7, M0 to M9 1ss  3 9 -51.1 -50.3 -51.7 -37.2 -21.45	20.4
VHT80, M0 to M9 1ss  VHT80, M0 to M9 2ss  2 4 -45.8 -46.6  VHT80, M0 to M9 2ss  3 4 -45.5 -49.0 -46.3  VHT80, M0 to M9 2ss  VHT80, M0 to M9 2ss  3 4 -45.5 -49.0 -46.3  VHT80, M0 to M9 3ss  4 4 4 -48.8 -48.7 -49.3 -47.0 -38.3 -21.45  VHT80, M0 to M9 3ss  3 4 -45.5 -49.0 -46.3  VHT80, M0 to M9 3ss  3 4 -45.5 -49.0 -46.3  VHT80, M0 to M9 3ss  4 4 4 -48.8 -48.7 -49.3 -47.0 -38.3 -21.45  VHT80 Beam Forming, M0 to M7, M0 to M9 1ss  VHT80 Beam Forming, M0 to M7, M0 to M9 1ss  VHT80 Beam Forming, M0 to M7, M0 to M9 1ss  VHT80 Beam Forming, M0 to M7, M0 to M9 1ss  VHT80 Beam Forming, M0 to M7, M0 to M9 1ss  VHT80 Beam Forming, M0 to M7, M0 to M9 1ss  VHT80 Beam Forming, M0 to M7, M0 to M9 1ss  VHT80 Beam Forming, M0 to M7, M0 to M9 1ss  4 10 -54.9 -55.8 -55.0 -55.3 -39.2 -21.45	17.7
VHT80, M0 to M9 2ss  VHT80, M0 to M9 2ss  3 4 -45.5 -49.0 -46.3 -37.9 -21.45  VHT80, M0 to M9 2ss  VHT80, M0 to M9 2ss  4 4 4 -48.8 -48.7 -49.3 -47.0 -38.3 -21.45  VHT80, M0 to M9 3ss  3 4 -45.5 -49.0 -46.3 -37.9 -21.45  VHT80, M0 to M9 3ss  4 4 4 -48.8 -48.7 -49.3 -47.0 -38.3 -21.45  VHT80, M0 to M9 3ss  4 4 4 -48.8 -48.7 -49.3 -47.0 -38.3 -21.45  VHT80 Beam Forming, M0 to M7, M0 to M9 1ss  VHT80 Beam Forming, M0 to M7, M0 to M9 1ss  VHT80 Beam Forming, M0 to M7, M0 to M9 1ss  VHT80 Beam Forming, M0 to M7, M0 to M9 1ss  4 10 -54.9 -55.8 -55.0 -55.3 -39.2 -21.45	16.5
VHT80, M0 to M9 2ss 3 4 -45.5 -49.0 -46.3 -37.9 -21.45  VHT80, M0 to M9 2ss 4 4 4 -48.8 -48.7 -49.3 -47.0 -38.3 -21.45  VHT80, M0 to M9 3ss 3 4 -45.5 -49.0 -46.3 -37.9 -21.45  VHT80, M0 to M9 3ss 4 4 4 -48.8 -48.7 -49.3 -47.0 -38.3 -21.45  VHT80 Beam Forming, M0 to M7, M0 to M9 1ss 2 7 -48.8 -48.7 -49.3 -47.0 -38.7 -21.45  VHT80 Beam Forming, M0 to M7, M0 to M9 1ss 3 9 -51.1 -50.3 -51.7 -37.2 -21.45  VHT80 Beam Forming, M0 to M7, M0 to M9 1ss 4 10 -54.9 -55.8 -55.0 -55.3 -39.2 -21.45	16.9
VHT80, M0 to M9 2ss	17.7
VHT80, M0 to M9 3ss       3       4       -45.5       -49.0       -46.3       -37.9       -21.45         VHT80, M0 to M9 3ss       4       4       -48.8       -48.7       -49.3       -47.0       -38.3       -21.45         VHT80 Beam Forming, M0 to M7, M0 to M9 1ss       2       7       -48.8       -48.7       -38.7       -21.45         VHT80 Beam Forming, M0 to M7, M0 to M9 1ss       3       9       -51.1       -50.3       -51.7       -37.2       -21.45         VHT80 Beam Forming, M0 to M7, M0 to M9 1ss       4       10       -54.9       -55.8       -55.0       -55.3       -39.2       -21.45	16.5
VHT80 Beam Forming, M0 to M7, M0 to M9 1ss       2       7       -48.8       -48.7       -38.7       -21.45         VHT80 Beam Forming, M0 to M7, M0 to M9 1ss       3       9       -51.1       -50.3       -51.7       -37.2       -21.45         VHT80 Beam Forming, M0 to M7, M0 to M9 1ss       4       10       -54.9       -55.8       -55.0       -55.3       -39.2       -21.45	16.9
VHT80 Beam Forming, M0 to M7, M0 to M9 1ss       2       7       -48.8       -48.7       -38.7       -21.45         VHT80 Beam Forming, M0 to M7, M0 to M9 1ss       3       9       -51.1       -50.3       -51.7       -37.2       -21.45         VHT80 Beam Forming, M0 to M7, M0 to M9 1ss       4       10       -54.9       -55.8       -55.0       -55.3       -39.2       -21.45	16.5
VHT80 Beam Forming, M0 to M7, M0 to M9 1ss       3       9       -51.1       -50.3       -51.7       -37.2       -21.45         VHT80 Beam Forming, M0 to M7, M0 to M9 1ss       4       10       -54.9       -55.8       -55.0       -55.3       -39.2       -21.45	16.9
VHT80 Beam Forming, M0 to M7, M0 to M9 1ss 4 10 -54.9 -55.8 -55.0 -55.3 -39.2 -21.45	17.3
	15.8
VHT80 Ream Forming M8 to M15 M0 to M9 2ss 2 4 45.8 46.6 20.2 24.45	17.8
V11100 Death 1 01111119, 1910 to 19113, 1910 to 1913 255	17.7
VHT80 Beam Forming, M8 to M15, M0 to M9 2ss 3 6 -49.8 -49.6 -49.2 -38.8 -21.45	17.3
VHT80 Beam Forming, M8 to M15, M0 to M9 2ss 4 7 -50.8 -51.3 -51.2 -51.2 -38.1 -21.45	16.7
VHT80 Beam Forming, M16 to M23, M0 to M9 3ss 3 4 -45.5 -49.0 -46.3 -37.9 -21.45	16.5
VHT80 Beam Forming, M16 to M23, M0 to M9 3ss 4 5 -49.8 -49.6 -49.2 -50.4 -38.7 -21.45	17.3
VHT80 STBC, M0 to M9 2ss         2         4         -45.8         -46.6         -39.2         -21.45	17.7
VHT80 STBC, M0 to M9 2ss 3 4 -45.5 -49.0 -46.3 -37.9 -21.45	16.5
VHT80 STBC, M0 to M9 2ss 4 4 -48.8 -48.7 -49.3 -47.0 -38.3 -21.45	16.9

Page No: 37 of 72



	Non HT20, 6 to 54 Mbps	1	4	-46.6				-42.6	-21.25	21.4
	Non HT20, 6 to 54 Mbps	2	4	-46.6	-46.8			-39.7	-21.25	18.4
	Non HT20, 6 to 54 Mbps	3	4	-46.6	-46.8	-47.1		-38.1	-21.25	16.8
	Non HT20, 6 to 54 Mbps	4	4	-46.6	-46.8	-47.1	-46.9	-36.8	-21.25	15.6
	Non HT20 Beam Forming, 6 to 54 Mbps	2	7	-46.6	-46.8			-36.7	-21.25	15.4
	Non HT20 Beam Forming, 6 to 54 Mbps	3	9	-46.6	-46.8	-47.1		-33.1	-21.25	11.8
	Non HT20 Beam Forming, 6 to 54 Mbps	4	10	-46.6	-46.8	-47.1	-46.9	-30.8	-21.25	9.6
	HT/VHT20, M0 to M7, M0 to M9 1ss	1	4	-47.4				-43.4	-21.25	22.2
	HT/VHT20, M0 to M7, M0 to M9 1ss	2	4	-47.4	-46.2			-39.7	-21.25	18.5
	HT/VHT20, M0 to M7, M0 to M9 1ss	3	4	-47.4	-46.2	-47.4		-38.2	-21.25	16.9
	HT/VHT20, M0 to M7, M0 to M9 1ss	4	4	-47.4	-46.2	-47.4	-46.7	-36.9	-21.25	15.6
	HT/VHT20, M8 to M15, M0 to M9 2ss	2	4	-47.4	-46.2			-39.7	-21.25	18.5
	HT/VHT20, M8 to M15, M0 to M9 2ss	3	4	-47.4	-46.2	-47.4		-38.2	-21.25	16.9
5220	HT/VHT20, M8 to M15, M0 to M9 2ss	4	4	-47.4	-46.2	-47.4	-46.7	-36.9	-21.25	15.6
2	HT/VHT20, M16 to M23, M0 to M9 3ss	3	4	-47.4	-46.2	-47.4		-38.2	-21.25	16.9
	HT/VHT20, M16 to M23, M0 to M9 3ss	4	4	-47.4	-46.2	-47.4	-46.7	-36.9	-21.25	15.6
	HT/VHT20 Beam Forming, M0 to M7, M0 to M9 1ss	2	7	-47.4	-46.2			-36.7	-21.25	15.5
	HT/VHT20 Beam Forming, M0 to M7, M0 to M9 1ss	3	9	-47.4	-46.2	-47.4		-33.2	-21.25	11.9
	HT/VHT20 Beam Forming, M0 to M7, M0 to M9 1ss	4	10	-47.4	-46.2	-47.4	-46.7	-30.9	-21.25	9.6
	HT/VHT20 Beam Forming, M8 to M15, M0 to M9 2ss	2	4	-47.4	-46.2			-39.7	-21.25	18.5
	HT/VHT20 Beam Forming, M8 to M15, M0 to M9 2ss	3	6	-47.4	-46.2	-47.4		-36.2	-21.25	14.9
	HT/VHT20 Beam Forming, M8 to M15, M0 to M9 2ss	4	7	-47.4	-46.2	-47.4	-46.7	-33.9	-21.25	12.6
	HT/VHT20 Beam Forming, M16 to M23, M0 to M9 3ss	3	4	-47.4	-46.2	-47.4		-38.2	-21.25	16.9
	HT/VHT20 Beam Forming, M16 to M23, M0 to M9 3ss	4	5	-47.4	-46.2	-47.4	-46.7	-35.9	-21.25	14.6
	HT/VHT20 STBC, M0 to M7	2	4	-47.4	-46.2			-39.7	-21.25	18.5
	HT/VHT20 STBC, M0 to M7	3	4	-47.4	-46.2	-47.4		-38.2	-21.25	16.9
	HT/VHT20 STBC, M0 to M7	4	4	-47.4	-46.2	-47.4	-46.7	-36.9	-21.25	15.6
	Non HT40 Duplicate, 6 to 54 Mbps	1	4	-45.5				-41.5	-21.35	20.2
	Non HT40 Duplicate, 6 to 54 Mbps	2	4	-45.5	-45.0			-38.2	-21.35	16.9
	Non HT40 Duplicate, 6 to 54 Mbps	3	4	-45.5	-45.0	-46.6		-36.9	-21.35	15.5
	Non HT40 Duplicate, 6 to 54 Mbps	4	4	-45.5	-45.0	-46.6	-46.3	-35.8	-21.35	14.4
	HT/VHT40, M0 to M7, M0 to M9 1ss	1	4	-46.1				-42.1	-21.35	20.8
	HT/VHT40, M0 to M7, M0 to M9 1ss	2	4	-46.1	-46.1			-39.1	-21.35	17.7
5230	HT/VHT40, M0 to M7, M0 to M9 1ss	3	4	-46.1	-46.1	-46.7		-37.5	-21.35	16.2
Ŋ	HT/VHT40, M0 to M7, M0 to M9 1ss	4	4	-46.1	-46.1	-46.7	-46.3	-36.3	-21.35	14.9
	HT/VHT40, M8 to M15, M0 to M9 2ss	2	4	-46.1	-46.1			-39.1	-21.35	17.7
	HT/VHT40, M8 to M15, M0 to M9 2ss	3	4	-46.1	-46.1	-46.7		-37.5	-21.35	16.2
	HT/VHT40, M8 to M15, M0 to M9 2ss	4	4	-46.1	-46.1	-46.7	-46.3	-36.3	-21.35	14.9
	HT/VHT40, M16 to M23, M0 to M9 3ss	3	4	-46.1	-46.1	-46.7		-37.5	-21.35	16.2
	HT/VHT40, M16 to M23, M0 to M9 3ss	4	4	-46.1	-46.1	-46.7	-46.3	-36.3	-21.35	14.9
	HT/VHT40, M16 to M23, M0 to M9 3ss	3	4	-46.1	-46.1	-46.7		-37.5	-21.35	16.2

Page No: 38 of 72



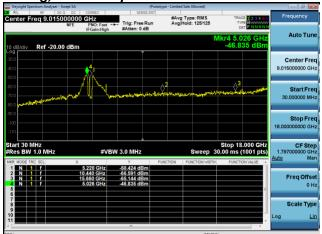
	HT/VHT40 Beam Forming, M0 to M7, M0 to M9 1ss	2	7	-46.1	-46.1			-36.1	-21.35	14.7
	HT/VHT40 Beam Forming, M0 to M7, M0 to M9 1ss	3	9	-46.1	-46.1	-46.7		-32.5	-21.35	11.2
	HT/VHT40 Beam Forming, M0 to M7, M0 to M9 1ss	4	10	-46.4	-48.7	-46.8	-46.4	-31.0	-21.35	9.6
	HT/VHT40 Beam Forming, M8 to M15, M0 to M9 2ss	2	4	-46.1	-46.1			-39.1	-21.35	17.7
	HT/VHT40 Beam Forming, M8 to M15, M0 to M9 2ss	3	6	-46.1	-46.1	-46.7		-35.5	-21.35	14.2
	HT/VHT40 Beam Forming, M8 to M15, M0 to M9 2ss	4	7	-46.1	-46.1	-46.7	-46.3	-33.3	-21.35	11.9
	HT/VHT40 Beam Forming, M16 to M23, M0 to M9 3ss	3	4	-46.1	-46.1	-46.7		-37.5	-21.35	16.2
	HT/VHT40 Beam Forming, M16 to M23, M0 to M9 3ss	4	5	-46.1	-46.1	-46.7	-46.3	-35.3	-21.35	13.9
	HT/VHT40 STBC, M0 to M7	2	4	-46.1	-46.1			-39.1	-21.35	17.7
	HT/VHT40 STBC, M0 to M7	3	4	-46.1	-46.1	-46.7		-37.5	-21.35	16.2
	HT/VHT40 STBC, M0 to M7	4	4	-46.1	-46.1	-46.7	-46.3	-36.3	-21.35	14.9
	Non HT20, 6 to 54 Mbps	1	4	-45.1				-41.1	-21.25	19.9
	Non HT20, 6 to 54 Mbps	2	4	-45.1	-45.2			-38.1	-21.25	16.9
	Non HT20, 6 to 54 Mbps	3	4	-45.1	-45.2	-46.7		-36.8	-21.25	15.6
	Non HT20, 6 to 54 Mbps	4	4	-45.1	-45.2	-46.7	-46.0	-35.7	-21.25	14.4
	Non HT20 Beam Forming, 6 to 54 Mbps	2	7	-45.1	-45.2			-35.1	-21.25	13.9
	Non HT20 Beam Forming, 6 to 54 Mbps	3	9	-45.1	-45.2	-46.7		-31.8	-21.25	10.6
	Non HT20 Beam Forming, 6 to 54 Mbps	4	10	-45.7	-48.5	-47.0	-47.0	-30.9	-21.25	9.7
	HT/VHT20, M0 to M7, M0 to M9 1ss	1	4	-46.5				-42.5	-21.25	21.3
	HT/VHT20, M0 to M7, M0 to M9 1ss	2	4	-46.5	-46.5			-39.5	-21.25	18.2
	HT/VHT20, M0 to M7, M0 to M9 1ss	3	4	-46.5	-46.5	-46.3		-37.7	-21.25	16.4
	HT/VHT20, M0 to M7, M0 to M9 1ss	4	4	-46.5	-46.5	-46.3	-45.5	-36.2	-21.25	14.9
	HT/VHT20, M8 to M15, M0 to M9 2ss	2	4	-46.5	-46.5			-39.5	-21.25	18.2
0	HT/VHT20, M8 to M15, M0 to M9 2ss	3	4	-46.5	-46.5	-46.3		-37.7	-21.25	16.4
5240	HT/VHT20, M8 to M15, M0 to M9 2ss	4	4	-46.5	-46.5	-46.3	-45.5	-36.2	-21.25	14.9
L)	HT/VHT20, M16 to M23, M0 to M9 3ss	3	4	-46.5	-46.5	-46.3		-37.7	-21.25	16.4
	HT/VHT20, M16 to M23, M0 to M9 3ss	4	4	-46.5	-46.5	-46.3	-45.5	-36.2	-21.25	14.9
	HT/VHT20 Beam Forming, M0 to M7, M0 to M9 1ss	2	7	-46.5	-46.5			-36.5	-21.25	15.2
	HT/VHT20 Beam Forming, M0 to M7, M0 to M9 1ss	3	9	-46.5	-46.5	-46.3		-32.7	-21.25	11.4
	HT/VHT20 Beam Forming, M0 to M7, M0 to M9 1ss	4	10	-46.7	-48.9	-46.6	-46.6	-31.1	-21.25	9.8
	HT/VHT20 Beam Forming, M8 to M15, M0 to M9 2ss	2	4	-46.5	-46.5			-39.5	-21.25	18.2
	HT/VHT20 Beam Forming, M8 to M15, M0 to M9 2ss	3	6	-46.5	-46.5	-46.3		-35.7	-21.25	14.4
	HT/VHT20 Beam Forming, M8 to M15, M0 to M9 2ss	4	7	-46.5	-46.5	-46.3	-45.5	-33.2	-21.25	11.9
	HT/VHT20 Beam Forming, M16 to M23, M0 to M9 3ss	3	4	-46.5	-46.5	-46.3		-37.7	-21.25	16.4
	HT/VHT20 Beam Forming, M16 to M23, M0 to M9 3ss	4	5	-46.5	-46.5	-46.3	-45.5	-35.2	-21.25	13.9
	HT/VHT20 STBC, M0 to M7	2	4	-46.5	-46.5			-39.5	-21.25	18.2
	HT/VHT20 STBC, M0 to M7	3	4	-46.5	-46.5	-46.3		-37.7	-21.25	16.4
	HT/VHT20 STBC, M0 to M7	4	4	-46.5	-46.5	-46.3	-45.5	-36.2	-21.25	14.9

Page No: 39 of 72



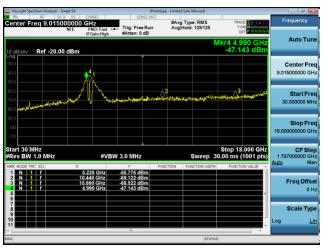
### Conducted Spurs Peak, 5220 MHz, Non HT20 Beam Forming, 6 to 54 Mbps

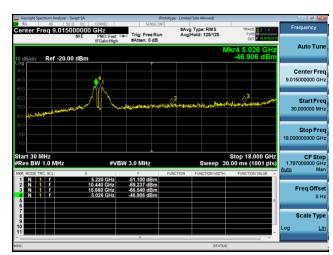




### Antenna A

### Antenna B





Antenna C Antenna D



### A.4 Conducted Band Edge

15.205 / 15.209 - Radiated emissions which fall in the restricted bands, as defined in Section 15.205(a), must also comply with the radiated emission limits specified in Section 15.209(a) (see Section 15.205(c)).

Use formula below to substitute conducted measurements in place of radiated measurements

E[dBμV/m] = EIRP[dBm] - 20 log(d[meters]) + 104.77, where E = field strength and d = 3 meter

- 1) Average Plot, Limit= -41.25 dBm eirp
- 2) Peak plot, Limit = -21.25 dBm eirp

#### **Test Procedure**

#### Ref. ANSI C63.10: 2013

### **Conducted Bandedge**

Test Procedure

- 1. Connect the antenna port(s) to the spectrum analyzer input.
- 2. Place the radio in continuous transmit mode. Use the procedures in ANSI C63.10: 2013 to substitute conducted measurements in place of radiated measurements.
- 3. Configure Spectrum analyzer as per test parameters below (be sure to enter all losses between the transmitter output and the spectrum analyzer).
- 4. Place a marker at the end of the restricted band closest to the transmit frequency to show compliance.

Also measure any emissions in the restricted bands.

- 5. The "measure-and-sum technique" is used for measuring in-band transmit power of a device. In the measure-and-sum approach, the conducted emission level is measured at each antenna port. The measured results at the various antenna ports are then summed mathematically to determine the total emission level from the device. Summing is performed in linear power units. The worst case output is recorded.
- 6. Place a marker at the end of the restricted band closest to the transmit frequency to show compliance.

Also measure any emissions in the restricted bands

7. Capture graphs and record pertinent measurement data.

Ref. ANSI Cos. 10. 2013 Section 12.7.6 (peak) & 12.7.7.3 (average, ivietnod VB-A (Alternative))
Conducted Bandedge
Test parameters restricted Band
RBW = 1 MHz
VBW ≥ 3 x RBW for Peak, 100Hz for Average
Sweep = Auto couple
Detector = Peak
Trace = Max Hold.

	System Number	Description	Samples	System under test	Support equipment		
Ī	4	EUT	S01	$\checkmark$			
	1	Support	S02		<b>✓</b>		

Tested By :	Date of testing:
Jose Aguirre	1-Nov-17 - 20-Mar-18
Test Result : PASS	

See Appendix C for list of test equipment

Page No: 41 of 72	
-------------------	--



Frequency (MHz)	Mode	Tx Paths	Correlated Antenna Gain (dBi)	Tx 1 Bandedge Level (dBm)	Tx 2 Bandedge Level (dBm)	Tx 3 Bandedge Level (dBm)	Tx 4 Bandedge Level (dBm)	Total Tx Bandedge Level (dBm)	Limit (dBm)	Margin (dB)
	Non HT20, 6 to 54 Mbps	1	4	-54.8				-50.8	-41.25	9.6
	Non HT20, 6 to 54 Mbps	2	4	-54.8	-53.0			-46.8	-41.25	5.5
	Non HT20, 6 to 54 Mbps	3	4	-54.8	-53.0	-53.7		-45.0	-41.25	3.8
	Non HT20, 6 to 54 Mbps	4	4	-54.8	-53.0	-53.7	-53.6	-43.7	-41.25	2.5
	Non HT20 Beam Forming, 6 to 54 Mbps	2	7	-54.8	-53.0			-43.8	-41.25	2.5
	Non HT20 Beam Forming, 6 to 54 Mbps	3	9	-57.4	-56.1	-56.6		-42.9	-41.25	1.6
	Non HT20 Beam Forming, 6 to 54 Mbps	4	10	-60.4	-59.3	-60.2	-60.8	-44.1	-41.25	2.9
	HT/VHT20, M0 to M7, M0 to M9 1ss	1	4	-53.9				-49.9	-41.25	8.7
	HT/VHT20, M0 to M7, M0 to M9 1ss	2	4	-53.9	-52.4			-46.1	-41.25	4.8
	HT/VHT20, M0 to M7, M0 to M9 1ss	3	4	-53.9	-52.4	-53.0		-44.3	-41.25	3.0
	HT/VHT20, M0 to M7, M0 to M9 1ss	4	4	-53.9	-52.4	-53.0	-52.9	-43.0	-41.25	1.7
	HT/VHT20, M8 to M15, M0 to M9 2ss	2	4	-53.9	-52.4			-46.1	-41.25	4.8
0	HT/VHT20, M8 to M15, M0 to M9 2ss	3	4	-53.9	-52.4	-53.0		-44.3	-41.25	3.0
5180	HT/VHT20, M8 to M15, M0 to M9 2ss	4	4	-53.9	-52.4	-53.0	-52.9	-43.0	-41.25	1.7
4)	HT/VHT20, M16 to M23, M0 to M9 3ss	3	4	-53.9	-52.4	-53.0		-44.3	-41.25	3.0
	HT/VHT20, M16 to M23, M0 to M9 3ss	4	4	-53.9	-52.4	-53.0	-52.9	-43.0	-41.25	1.7
	HT/VHT20 Beam Forming, M0 to M7, M0 to M9 1ss	2	7	-53.9	-52.4			-43.1	-41.25	1.8
	HT/VHT20 Beam Forming, M0 to M7, M0 to M9 1ss	3	9	-56.8	-55.5	-56.0		-42.3	-41.25	1.0
	HT/VHT20 Beam Forming, M0 to M7, M0 to M9 1ss	4	10	-60.4	-59.0	-60.1	-60.5	-43.9	-41.25	2.7
	HT/VHT20 Beam Forming, M8 to M15, M0 to M9 2ss	2	4	-53.9	-52.4			-46.1	-41.25	4.8
	HT/VHT20 Beam Forming, M8 to M15, M0 to M9 2ss	3	6	-53.9	-52.4	-53.0		-42.3	-41.25	1.0
	HT/VHT20 Beam Forming, M8 to M15, M0 to M9 2ss	4	7	-54.9	-54.0	-54.2	-54.5	-41.4	-41.25	0.1
	HT/VHT20 Beam Forming, M16 to M23, M0 to M9 3ss	3	4	-53.9	-52.4	-53.0		-44.3	-41.25	3.0
	HT/VHT20 Beam Forming, M16 to M23, M0 to M9 3ss	4	5	-53.9	-52.4	-53.0	-52.9	-42.0	-41.25	0.7
	HT/VHT20 STBC, M0 to M7	2	4	-53.9	-52.4			-46.1	-41.25	4.8
	HT/VHT20 STBC, M0 to M7	3	4	-53.9	-52.4	-53.0		-44.3	-41.25	3.0
	HT/VHT20 STBC, M0 to M7	4	4	-53.9	-52.4	-53.0	-52.9	-43.0	-41.25	1.7
	Non HT40 Duplicate, 6 to 54 Mbps	1	4	-52.5				-48.5	-41.35	7.2
	Non HT40 Duplicate, 6 to 54 Mbps	2	4	-53.9	-52.7			-46.2	-41.35	4.9
	Non HT40 Duplicate, 6 to 54 Mbps	3	4	-53.9	-52.7	-52.7		-44.3	-41.35	2.9
5190	Non HT40 Duplicate, 6 to 54 Mbps	4	4	-53.9	-52.7	-52.7	-53.6	-43.2	-41.35	1.8
51	HT/VHT40, M0 to M7, M0 to M9 1ss	1	4	-51.6				-47.6	-41.35	6.3
	HT/VHT40, M0 to M7, M0 to M9 1ss	2	4	-51.6	-48.8			-43.0	-41.35	1.6
	HT/VHT40, M0 to M7, M0 to M9 1ss	3	4	-53.1	-50.1	-51.5		-42.6	-41.35	1.3
	HT/VHT40, M0 to M7, M0 to M9 1ss	4	4	-53.1	-50.1	-51.5	-52.7	-41.7	-41.35	0.3

Page No: 42 of 72



	HT/VHT40, M8 to M15, M0 to M9 2ss	2	4	-51.6	-48.8			-43.0	-41.35	1.6
	HT/VHT40, M8 to M15, M0 to M9 2ss	3	4	-53.1	-50.1	-51.5		-42.6	-41.35	1.3
	HT/VHT40, M8 to M15, M0 to M9 2ss	4	4	-53.1	-50.1	-51.5	-52.7	-41.7	-41.35	0.3
	HT/VHT40, M16 to M23, M0 to M9 3ss	3	4	-53.1	-50.1	-51.5		-42.6	-41.35	1.3
	HT/VHT40, M16 to M23, M0 to M9 3ss	4	4	-53.1	-50.1	-51.5	-52.7	-41.7	-41.35	0.3
	HT/VHT40 Beam Forming, M0 to M7, M0 to M9 1ss	2	7	-54.5	-51.7			-42.9	-41.35	1.5
	HT/VHT40 Beam Forming, M0 to M7, M0 to M9 1ss	3	9	-56.7	-54.0	-55.3		-41.4	-41.35	0.1
	HT/VHT40 Beam Forming, M0 to M7, M0 to M9 1ss	4	10	-59.2	-58.2	-58.3	-60.3	-42.9	-41.35	1.6
	HT/VHT40 Beam Forming, M8 to M15, M0 to M9 2ss	2	4	-51.6	-48.8			-43.0	-41.35	1.6
	HT/VHT40 Beam Forming, M8 to M15, M0 to M9 2ss	3	6	-54.5	-51.7	-52.7		-42.0	-41.35	0.7
	HT/VHT40 Beam Forming, M8 to M15, M0 to M9 2ss	4	7	-56.7	-54.0	-55.3	-57.6	-42.7	-41.35	1.3
	HT/VHT40 Beam Forming, M16 to M23, M0 to M9 3ss	3	4	-53.1	-50.1	-51.5		-42.6	-41.35	1.3
	HT/VHT40 Beam Forming, M16 to M23, M0 to M9 3ss	4	5	-54.5	-51.7	-52.7	-54.1	-42.1	-41.35	0.7
	HT/VHT40 STBC, M0 to M7	2	4	-51.6	-48.8			-43.0	-41.35	1.6
	HT/VHT40 STBC, M0 to M7	3	4	-53.1	-50.1	-51.5		-42.6	-41.35	1.3
	HT/VHT40 STBC, M0 to M7	4	4	-53.1	-50.1	-51.5	-52.7	-41.7	-41.35	0.3
	Non HT80 Duplicate, 6 to 54 Mbps	1	4	-48.7				-44.7	-41.45	3.3
	Non HT80 Duplicate, 6 to 54 Mbps	2	4	-50.0	-51.1			-43.5	-41.45	2.1
	Non HT80 Duplicate, 6 to 54 Mbps	3	4	-53.8	-52.1	-52.9		-44.1	-41.45	2.7
	Non HT80 Duplicate, 6 to 54 Mbps	4	4	-53.8	-52.1	-52.9	-49.5	-41.7	-41.45	0.3
	VHT80, M0 to M9 1ss	1	4	-50.8				-46.8	-41.45	5.4
	VHT80, M0 to M9 1ss	2	4	-50.8	-48.6			-42.6	-41.45	1.1
	VHT80, M0 to M9 1ss	3	4	-52.1	-49.5	-51.0		-42.0	-41.45	0.5
	VHT80, M0 to M9 1ss	4	4	-52.9	-50.9	-51.8	-52.3	-41.9	-41.45	0.4
	VHT80, M0 to M9 2ss	2	4	-50.8	-48.6			-42.6	-41.45	1.1
	VHT80, M0 to M9 2ss	3	4	-52.1	-49.5	-51.0		-42.0	-41.45	0.5
	VHT80, M0 to M9 2ss	4	4	-52.9	-50.9	-51.8	-52.3	-41.9	-41.45	0.4
5210	VHT80, M0 to M9 3ss	3	4	-52.1	-49.5	-51.0		-42.0	-41.45	0.5
52	VHT80, M0 to M9 3ss	4	4	-52.9	-50.9	-51.8	-52.3	-41.9	-41.45	0.4
	VHT80 Beam Forming, M0 to M7, M0 to M9 1ss	2	7	-52.9	-50.9			-41.8	-41.45	0.3
	VHT80 Beam Forming, M0 to M7, M0 to M9 1ss	3	9	-56.9	-54.8	-56.0		-42.0	-41.45	0.6
	VHT80 Beam Forming, M0 to M7, M0 to M9 1ss	4	10	-59.1	-57.5	-58.6	-60.1	-42.7	-41.45	1.3
	VHT80 Beam Forming, M8 to M15, M0 to M9 2ss	2	4	-50.8	-48.6			-42.6	-41.45	1.1
	VHT80 Beam Forming, M8 to M15, M0 to M9 2ss	3	6	-54.3	-52.1	-53.1		-42.3	-41.45	0.9
	VHT80 Beam Forming, M8 to M15, M0 to M9 2ss	4	7	-56.1	-54.0	-55.2	-56.3	-42.3	-41.45	0.8
	VHT80 Beam Forming, M16 to M23, M0 to M9 3ss	3	4	-52.1	-49.5	-51.0		-42.0	-41.45	0.5
	VHT80 Beam Forming, M16 to M23, M0 to M9 3ss	4	5	-54.3	-52.1	-53.1	-53.4	-42.1	-41.45	0.7
	VHT80 STBC, M0 to M9 2ss	2	4	-50.8	-48.6			-42.6	-41.45	1.1
	VHT80 STBC, M0 to M9 2ss	3	4	-52.1	-49.5	-51.0		-42.0	-41.45	0.5
	VHT80 STBC, M0 to M9 2ss	4	4	-52.9	-50.9	-51.8	-52.3	-41.9	-41.45	0.4

Page No: 43 of 72



Conducted Bandedge Average, 5180 MHz, HT/VHT20 Beam Forming, M8 to M15, M0 to M9 2ss





Antenna A



Antenna B



Antenna C Antenna D



Peak Measurements

	Peak Measurements									
Frequency (MHz)	Mode	Tx Paths	Correlated Antenna Gain (dBi)	Tx 1 Bandedge Level (dBm)	Tx 2 Bandedge Level (dBm)	Tx 3 Bandedge Level (dBm)	Tx 4 Bandedge Level (dBm)	Total Tx Bandedge Level (dBm)	Limit (dBm)	Margin (dB)
	Non HT20, 6 to 54 Mbps	1	4	-34.6				-30.6	-21.25	9.4
	Non HT20, 6 to 54 Mbps	2	4	-34.6	-32.8			-26.6	-21.25	5.3
	Non HT20, 6 to 54 Mbps	3	4	-34.6	-32.8	-34.2		-25.0	-21.25	3.8
	Non HT20, 6 to 54 Mbps	4	4	-34.6	-32.8	-34.2	-34.4	-23.9	-21.25	2.7
	Non HT20 Beam Forming, 6 to 54 Mbps	2	7	-34.6	-32.8			-23.6	-21.25	2.3
	Non HT20 Beam Forming, 6 to 54 Mbps	3	9	-35.7	-35.9	-36.4		-22.2	-21.25	1.0
	Non HT20 Beam Forming, 6 to 54 Mbps	4	10	-38.4	-39.3	-38.7	-39.5	-22.9	-21.25	1.7
	HT/VHT20, M0 to M7, M0 to M9 1ss	1	4	-33.9				-29.9	-21.25	8.7
	HT/VHT20, M0 to M7, M0 to M9 1ss	2	4	-33.9	-33.2			-26.5	-21.25	5.3
	HT/VHT20, M0 to M7, M0 to M9 1ss	3	4	-33.9	-33.2	-33.0		-24.6	-21.25	3.3
	HT/VHT20, M0 to M7, M0 to M9 1ss	4	4	-33.9	-33.2	-33.0	-32.4	-23.1	-21.25	1.8
	HT/VHT20, M8 to M15, M0 to M9 2ss	2	4	-33.9	-33.2	0010		-26.5	-21.25	5.3
_	HT/VHT20, M8 to M15, M0 to M9 2ss	3	4	-33.9	-33.2	-33.0		-24.6	-21.25	3.3
5180	HT/VHT20, M8 to M15, M0 to M9 2ss	4	4	-33.9	-33.2	-33.0	-32.4	-23.1	-21.25	1.8
5	HT/VHT20, M16 to M23, M0 to M9 3ss	3	4	-33.9	-33.2	-33.0		-24.6	-21.25	3.3
	HT/VHT20, M16 to M23, M0 to M9 3ss	4	4	-33.9	-33.2	-33.0	-32.4	-23.1	-21.25	1.8
	HT/VHT20 Beam Forming, M0 to M7, M0 to M9 1ss	2	7	-33.9	-33.2			-23.5	-21.25	2.3
	HT/VHT20 Beam Forming, M0 to M7, M0 to M9 1ss	3	9	-34.9	-35.6	-34.9		-21.3	-21.25	0.1
	HT/VHT20 Beam Forming, M0 to M7, M0 to M9 1ss	4	10	-38.7	-38.9	-37.7	-37.4	-22.1	-21.25	0.9
	HT/VHT20 Beam Forming, M8 to M15, M0 to M9 2ss	2	4	-33.9	-33.2			-26.5	-21.25	5.3
	HT/VHT20 Beam Forming, M8 to M15, M0 to M9 2ss	3	6	-33.9	-33.2	-33.0		-22.6	-21.25	1.3
	HT/VHT20 Beam Forming, M8 to M15, M0 to M9 2ss	4	7	-34.9	-32.9	-35.5	-34.7	-21.4	-21.25	0.1
	HT/VHT20 Beam Forming, M16 to M23, M0 to M9 3ss	3	4	-33.9	-33.2	-33.0		-24.6	-21.25	3.3
	HT/VHT20 Beam Forming, M16 to M23, M0 to M9 3ss	4	5	-33.9	-33.2	-33.0	-32.4	-22.1	-21.25	0.8
	HT/VHT20 STBC, M0 to M7	2	4	-33.9	-33.2			-26.5	-21.25	5.3
	HT/VHT20 STBC, M0 to M7	3	4	-33.9	-33.2	-33.0		-24.6	-21.25	3.3
	HT/VHT20 STBC, M0 to M7	4	4	-33.9	-33.2	-33.0	-32.4	-23.1	-21.25	1.8
	· · · · · · · · · · · · · · · · · · ·	-	-	00,0			<u> </u>			
	Non HT40 Duplicate, 6 to 54 Mbps	1	4	-28.6				-24.6	-21.35	3.3
	Non HT40 Duplicate, 6 to 54 Mbps	2	4	-40.3	-30.8			-26.3	-21.35	5.0
	Non HT40 Duplicate, 6 to 54 Mbps	3	4	-40.3	-30.8	-30.7		-23.5	-21.35	2.2
5190	Non HT40 Duplicate, 6 to 54 Mbps	4	4	-40.3	-30.8	-30.7	-37.0	-23.0	-21.35	1.7
5	HT/VHT40, M0 to M7, M0 to M9 1ss	1	4	-28.0				-24.0	-21.35	2.7
	HT/VHT40, M0 to M7, M0 to M9 1ss	2	4	-28.0	-31.2			-22.3	-21.35	1.0
	HT/VHT40, M0 to M7, M0 to M9 1ss	3	4	-36.4	-36.1	-34.8		-26.9	-21.35	5.6
	, , , , , , , , , , , , , , , , , , , ,									

Page No: 45 of 72



	HT/VHT40, M0 to M7, M0 to M9 1ss	4	4	-36.4	-36.1	-34.8	-29.6	-23.2	-21.35	1.9
	HT/VHT40, M8 to M15, M0 to M9 2ss	2	4	-28.0	-31.2			-22.3	-21.35	1.0
	HT/VHT40, M8 to M15, M0 to M9 2ss	3	4	-36.4	-36.1	-34.8		-26.9	-21.35	5.6
	HT/VHT40, M8 to M15, M0 to M9 2ss	4	4	-36.4	-36.1	-34.8	-29.6	-23.2	-21.35	1.9
	HT/VHT40, M16 to M23, M0 to M9 3ss	3	4	-36.4	-36.1	-34.8		-26.9	-21.35	5.6
	HT/VHT40, M16 to M23, M0 to M9 3ss	4	4	-36.4	-36.1	-34.8	-29.6	-23.2	-21.35	1.9
	HT/VHT40 Beam Forming, M0 to M7, M0 to M9 1ss	2	7	-37.0	-33.2			-24.7	-21.35	3.3
	HT/VHT40 Beam Forming, M0 to M7, M0 to M9 1ss	3	9	-37.3	-36.0	-37.6		-23.1	-21.35	1.8
	HT/VHT40 Beam Forming, M0 to M7, M0 to M9 1ss	4	10	-43.8	-37.7	-45.2	-39.8	-24.6	-21.35	3.3
	HT/VHT40 Beam Forming, M8 to M15, M0 to M9 2ss	2	4	-28.0	-31.2			-22.3	-21.35	1.0
	HT/VHT40 Beam Forming, M8 to M15, M0 to M9 2ss	3	6	-37.0	-33.2	-35.8		-24.3	-21.35	2.9
	HT/VHT40 Beam Forming, M8 to M15, M0 to M9 2ss	4	7	-37.3	-36.0	-37.6	-34.5	-23.2	-21.35	1.8
	HT/VHT40 Beam Forming, M16 to M23, M0 to M9 3ss	3	4	-36.4	-36.1	-34.8		-26.9	-21.35	5.6
	HT/VHT40 Beam Forming, M16 to M23, M0 to M9 3ss	4	5	-37.0	-33.2	-35.8	-35.5	-24.1	-21.35	2.8
	HT/VHT40 STBC, M0 to M7	2	4	-28.0	-31.2			-22.3	-21.35	1.0
	HT/VHT40 STBC, M0 to M7	3	4	-36.4	-36.1	-34.8		-26.9	-21.35	5.6
	HT/VHT40 STBC, M0 to M7	4	4	-36.4	-36.1	-34.8	-29.6	-23.2	-21.35	1.9
	Non HT80 Duplicate, 6 to 54 Mbps	1	4	-31.5				-27.5	-21.45	6.1
	Non HT80 Duplicate, 6 to 54 Mbps	2	4	-31.3	-30.8			-24.0	-21.45	2.6
	Non HT80 Duplicate, 6 to 54 Mbps	3	4	-36.9	-32.9	-38.5		-26.7	-21.45	5.2
	Non HT80 Duplicate, 6 to 54 Mbps	4	4	-36.9	-32.9	-38.5	-38.0	-25.9	-21.45	4.5
	VHT80, M0 to M9 1ss	1	4	-36.8				-32.8	-21.45	11.4
	VHT80, M0 to M9 1ss	2	4	-36.8	-34.3			-28.4	-21.45	6.9
	VHT80, M0 to M9 1ss	3	4	-36.2	-32.4	-35.6		-25.6	-21.45	4.2
	VHT80, M0 to M9 1ss	4	4	-31.7	-37.0	-34.8	-36.7	-24.5	-21.45	3.0
	VHT80, M0 to M9 2ss	2	4	-36.8	-34.3			-28.4	-21.45	6.9
	VHT80, M0 to M9 2ss	3	4	-36.2	-32.4	-35.6		-25.6	-21.45	4.2
	VHT80, M0 to M9 2ss	4	4	-31.7	-37.0	-34.8	-36.7	-24.5	-21.45	3.0
210	VHT80, M0 to M9 3ss	3	4	-36.2	-32.4	-35.6		-25.6	-21.45	4.2
52	VHT80, M0 to M9 3ss	4	4	-31.7	-37.0	-34.8	-36.7	-24.5	-21.45	3.0
	VHT80 Beam Forming, M0 to M7, M0 to M9 1ss	2	7	-31.7	-37.0			-23.6	-21.45	2.1
	VHT80 Beam Forming, M0 to M7, M0 to M9 1ss	3	9	-40.4	-39.6	-43.8		-27.2	-21.45	5.7
	VHT80 Beam Forming, M0 to M7, M0 to M9 1ss	4	10	-41.5	-41.4	-42.4	-41.8	-25.7	-21.45	4.3
	VHT80 Beam Forming, M8 to M15, M0 to M9 2ss	2	4	-36.8	-34.3			-28.4	-21.45	6.9
	VHT80 Beam Forming, M8 to M15, M0 to M9 2ss	3	6	-38.3	-36.8	-36.1		-26.2	-21.45	4.8
	VHT80 Beam Forming, M8 to M15, M0 to M9 2ss	4	7	-39.6	-39.7	-40.0	-39.0	-26.5	-21.45	5.1
	VHT80 Beam Forming, M16 to M23, M0 to M9 3ss	3	4	-36.2	-32.4	-35.6		-25.6	-21.45	4.2
	VHT80 Beam Forming, M16 to M23, M0 to M9 3ss	4	5	-38.3	-36.8	-36.1	-36.4	-25.8	-21.45	4.4
	VHT80 STBC, M0 to M9 2ss	2	4	-36.8	-34.3			-28.4	-21.45	6.9
	VHT80 STBC, M0 to M9 2ss	3	4	-36.2	-32.4	-35.6		-25.6	-21.45	4.2
	VHT80 STBC, M0 to M9 2ss	4	4	-31.7	-37.0	-34.8	-36.7	-24.5	-21.45	3.0
	777700 0 1D0, 100 to 100 200	-	Т	01.7	07.0	0 1.0	00.1	2 1.0	21.40	0.0

Page No: 46 of 72



Conducted Bandedge Peak, 5180 MHz, HT/VHT20 Beam Forming, M0 to M7, M0 to M9 1ss





Antenna A

Antenna B



Antenna C

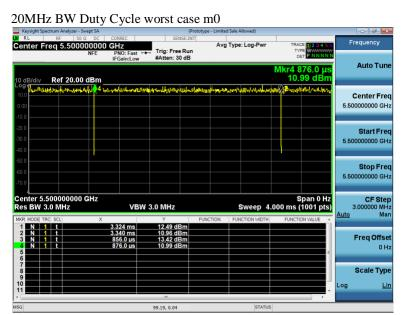


# A.5 Duty Cycle

The zero-span mode on a spectrum analyzer or EMI receiver if the response time and spacing between bins on the sweep are sufficient to permit accurate measurements of the ON and OFF times of the transmitted signal:

- 1)Set the center frequency of the instrument to the center frequency of the transmission.
- 2)Set RBW ≥ OBW if possible; otherwise, set RBW to the largest available value.
- 3)Set VBW ≥ RBW. Set detector = peak or average.

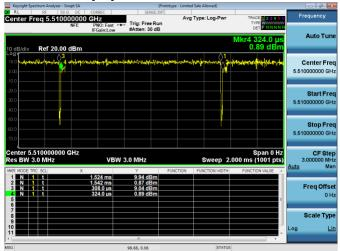
Add [10 log (1 / D)], where D is the duty cycle, to the measured value where it is needed For example, add [10 log (1/0.25)] = 6 dB if the duty cycle is 25%



The Duty cycle is 99.2%, no correction is needed for measurments of 20MHz BW.



40MHz BW Duty Cycle worst case m0



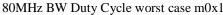
The Duty cycle of 40MHz BW is 98.7%, a 0.1dB CF is added to measurements.

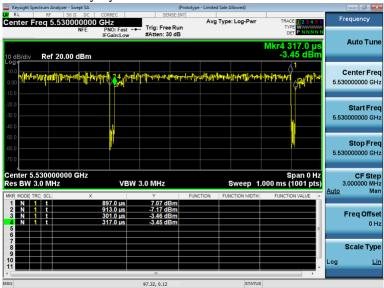
Time ON = 1.524ms - 0.324ms = 1.2 ms

Period = 1.524ms - 0.308ms = 1.216ms

Duty Cycle = Time ON / Period = 1.2/1.216ms = 0.9868

Duty Cycle Correction factor =  $10 \log (1/D) = 0.06 dB$ 





The Duty cycle of 80MHz BW is 97.3%, a 0.2dB CF is added to measurements.

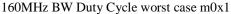
Time ON = 897us - 317us = 580us

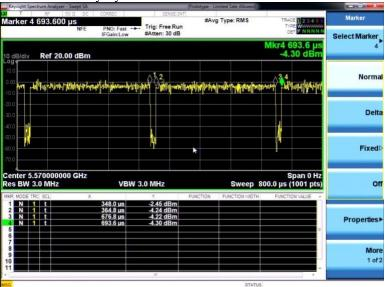
Period = 897us - 301us = 596us

**Duty Cycle = Time ON / Period = 580/596us = 0.9732** 

**Duty Cycle Correction factor =**  $10 \log (1/D) = 0.12 dB$ 







The Duty cycle of 160MHz BW is 95%, a 0.2dB CF is added to measurements.


Time ON = 676.8us - 364.8us = 311.8us

Period = 676.8us - 348us = 328.8us

Duty Cycle = Time ON / Period = 311.8/328.8us = 0.9482

Duty Cycle Correction factor =  $10 \log (1/D) = 0.2dB$ 





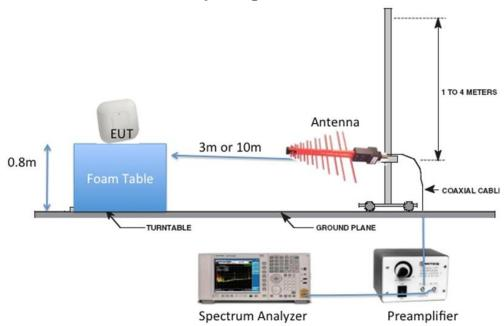
This is a dual band 2.4GHz / 5GHz device. All ports in this test set up photo are connected as all testing is automated. Section 2.6 of this test report given an overview of the different Tx antenna combinations used by this device.



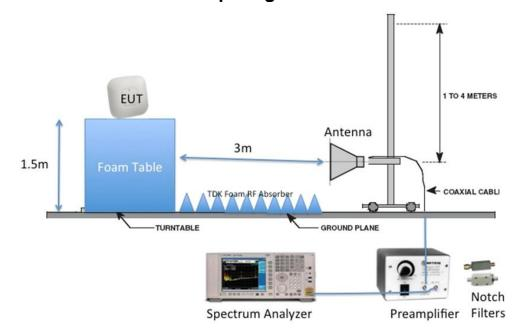
### **Appendix B: Emission Test Results**

Testing Laboratory: Cisco Systems, Inc., 125 West Tasman Drive, San Jose, CA 95134, USA

# **Radiated Emission Setup Diagram-Below 1G**



# **Radiated Emission Setup Diagram-Above 1G**





### **B.1 Radiated Spurious Emissions**

FCC 15.205 / 15.407 Radiated emissions which fall in the restricted bands, as defined in Section 15.205(a), must also comply with the radiated emission limits specified in Section 15.209(a) (see Section 15.205(c)).

Ref. ANSI C63.10: 2013 section 12.7.6 (peak) & 12.7.7.3 (average)

Using Vasona, configure the spectrum analyzer as shown below (be sure to enter all losses between the transmitter output and the spectrum analyzer). Place the radio in continuous transmit mode.

Span: 1GHz – 18 GHz/18GHz-26G/26GHz-40GHz

Reference Level: 80 dBuV
Attenuation: 10 dB
Sweep Time: Coupled
Resolution Bandwidth: 1MHz
Video Bandwidth: 3 MHz

Detector: Peak / Average

Terminate the access Point RF ports with 50 ohm loads.

Maximize Turntable (find worst case table angle), Maximize Antenna (find worst case height)

Save 2 plots: 1) Average plot (Vertical and Horizontal), Limit= 54dBuV/m @3m

2) Peak plot (Vertical and Horizontal), Limit = 74dBuV/m @3m

Place a marker at the end of the restricted band closest to the transmit frequency to show compliance. Also measure any emissions in the restricted bands.

This report represents the worst case data for all supported operating modes and antennas. The 20MHz Channel plan is worst case. There are no measurable emissions above 18 GHz.

System Number	Description	Samples	System under test	Support equipment
4	EUT	S01	$\checkmark$	
1	Support	S02		$\triangleright$

Tested By :	Date of testing:
Jose Aguirre	10-Feb-18 - 16-Feb-18
Test Result · PASS	

See Appendix C for list of test equipment



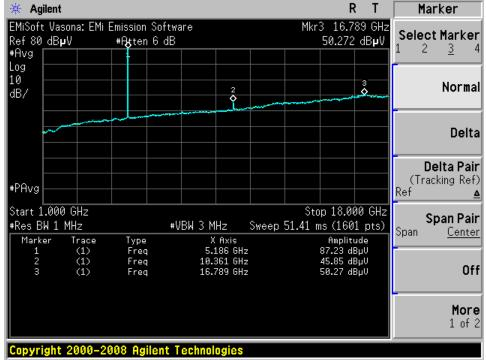
**B.1.A Transmitter Radiated Spurious Emissions-Average Worst Case** 

Frequency (MHz)	Mode	Data Rate (Mbps)	Spurious Emission Level (dBuV/m)	Limit (dBuV/m)	Margin (MHz)
5180	Non HT20, 6 to 54 Mbps	6	50.3	54.0	-3.7
5220	Non HT20, 6 to 54 Mbps	6	50.2	54.0	-3.8
5240	Non HT20, 6 to 54 Mbps	6	50.3	54.0	-3.7

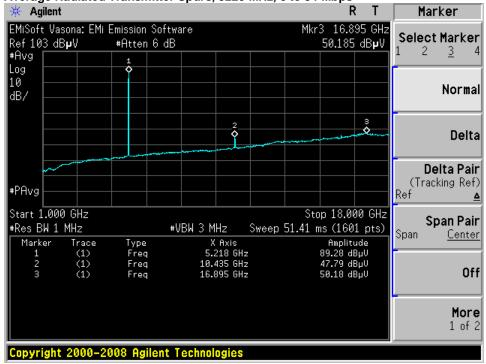
Page No: 54 of 72



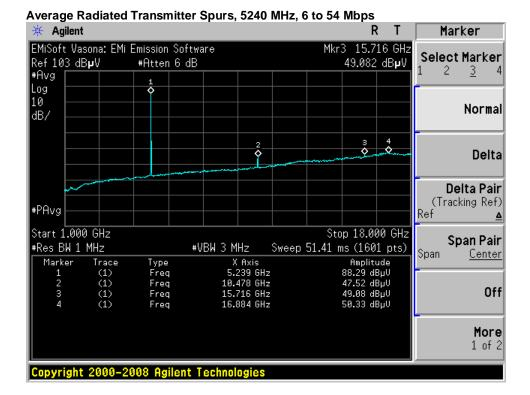




### Average Radiated Transmitter Spurs, 5220 MHz, 6 to 54 Mbps









Average Radiated Transmitter Spurs, All rates, All Modes 18GHz to 26.5GHz







No emissions seen above 18GHz. The plots above are representative of all modes tested.

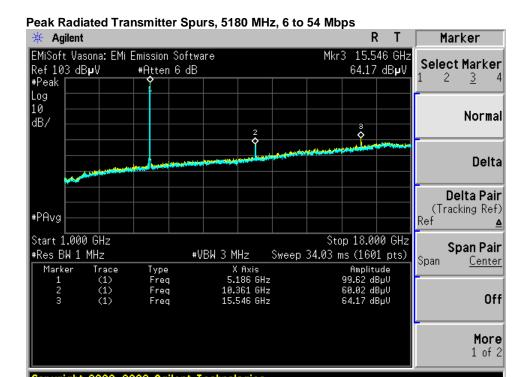


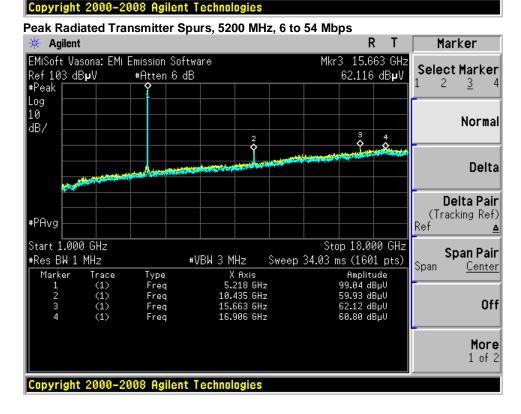
# **B.1.P Transmitter Radiated Spurious Emissions-Peak Worst Case**

Frequency (MHz)	Mode	Data Rate (Mbps)	Spurious Emission Level (dBuV/m)	Limit (dBuV/m)	Margin (MHz)
5180	Non HT20, 6 to 54 Mbps	6	64.2	74	-9.8
5220	Non HT20, 6 to 54 Mbps	6	62.2	74	-11.8
5240	Non HT20, 6 to 54 Mbps	6	64.4	74	-9.6

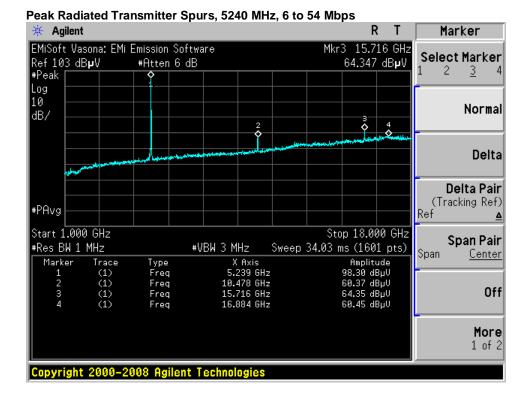
Page No: 58 of 72





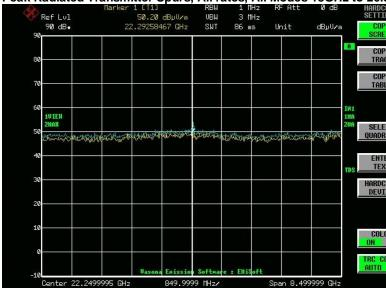













### Peak Radiated Transmitter Spurs, All rates, All Modes 26.5GHz to 40GHz



No emissions seen above 18GHz. The plots above are representative of all modes tested.







### **B.2 Radiated Emissions 30MHz to 1GHz**

FCC 15.209 / 15.205 / 15.407 Radiated emissions which fall in the restricted bands, as defined in Section 15.205(a), must also comply with the radiated emission limits specified in Section 15.209(a) (see Section 15.205(c)).

Ref. ANSI C63.10: 2013 section 6.5

Using Vasona, configure the spectrum analyzer as shown below (be sure to enter all losses between the transmitter output and the spectrum analyzer). Place the radio in continuous transmit mode.

Span: 30MHz – 1GHz
Reference Level: 80 dBuV
Attenuation: 10 dB
Sweep Time: Coupled
Resolution Bandwidth: 100kHz
Video Bandwidth: 300kHz

Detector: Peak for Pre-scan, Quasi-Peak

Compliance shall be determined using CISPR quasi-peak detection; however, peak

detection is permitted as an alternative to quasi-peak detection.

Terminate the access Point RF ports with 50 ohm loads.

Maximize Turntable (find worst case table angle), Maximize Antenna (find worst case height)

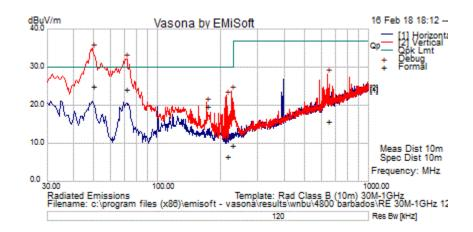
This report represents the worst case data for all supported operating modes and antennas.

System Number	Description	Samples	System under test	Support equipment
•	EUT	S01	N	
1	Support	S02		<b>S</b>

Tested By :	Date of testing:
Jose Aguirre	16-Feb-18
Test Result : PASS	

See Appendix C for list of test equipment





Frequency MHz	Raw dBuV	Cable Loss	AF dB	Level dBuV/m	Measurement Type	Pol	Hgt cm	Azt Deg	Limit dBuV/m	Margin dB	Pass /Fail
213.304	21.6	1.6	-16.6	6.6	Quasi Max	V	122	25	30	-23.4	Pass
644.369	21.7	2.8	-8.6	15.8	Quasi Max	V	240	25	37	-21.2	Pass
225.013	23.8	1.6	-16.1	9.3	Quasi Max	V	172	28	30	-20.7	Pass
71.218	42.8	0.9	-19.5	24.2	Quasi Max	V	192	128	30	-5.8	Pass
171.816	33.9	1.4	-15.6	19.7	Quasi Max	V	284	245	30	-10.3	Pass
49.436	43.5	0.8	-19.4	24.9	Quasi Max	V	202	338	30	-5.1	Pass



Page No: 64 of 72

RadioTest Report No: EDCS - 12749692



### **B.3 AC Conducted Emissions**

**FCC 15.207** Except when the requirements applicable to a given device state otherwise, for any radio apparatus equipped to operate from the public utility AC power supply, either directly or indirectly (such as with a battery charger), the radio frequency voltage of emissions conducted back onto the AC power lines in the frequency range of 0.15 MHz to 30 MHz shall not exceed the limits shown in the table in these sections. The more stringent limit applies at the frequency range boundaries.

Measurement Procedure Accordance with ANSI C63.10:2013 section 6.2

Using Vasona, configure the spectrum analyzer as shown below (be sure to enter all losses between the transmitter output and the spectrum analyzer). Place the radio in continuous transmit mode.

Span: 150 KHz – 30 MHz

Attenuation: 10 dB
Sweep Time: Coupled
Resolution Bandwidth: 9 KHz
Video Bandwidth: 30 KHz

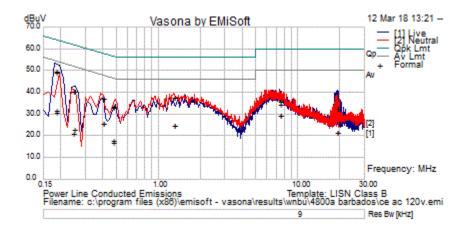
Detector: Quasi-Peak / Average

System Number	Description	Samples	System under test	Support equipment
4	EUT	S01	<b>\</b>	
1	Support	S02		N

Tested By :	Date of testing:
Jose Aguirre	12-Mar-18
Test Result : PASS	

See separate EMC test report for test data.






#### **Test Results Table**

Frequency		Cable	Factors	Level	Measurement	Line	Limit	Margin	Pass /Fail
	dBuV				Туре			dB	
0.405	17.1	20.1	0	37.2	Quasi Peak	Live	57.8	-20.6	Pass
0.185	28.4	20.9	0.1	49.3	Quasi Peak	Live	64.2	-14.9	Pass
1.297	17.9	19.9	0	37.9	Quasi Peak	Live	56	-18.1	Pass
0.477	13.4	19.9	0	33.4	Quasi Peak	Live	56.4	-23	Pass
0.25	20.1	20.5	0	40.7	Quasi Peak	Live	61.8	-21.1	Pass
7.45	14	20.1	0.1	34.3	Quasi Peak	Live	60	-25.7	Pass
19.18	12	20.4	0.3	32.7	Quasi Peak	Live	60	-27.3	Pass
0.186	28.6	20.9	0.1	49.5	Quasi Peak	Neutral	64.2	-14.7	Pass
7.445	15.5	20.1	0.1	35.8	Quasi Peak	Neutral	60	-24.2	Pass
0.248	19.7	20.6	0	40.3	Quasi Peak	Neutral	61.8	-21.5	Pass
19.166	11.8	20.4	0.3	32.5	Quasi Peak	Neutral	60	-27.5	Pass
1.297	17.7	19.9	0	37.7	Quasi Peak	Neutral	56	-18.3	Pass
0.405	16.9	20.1	0	37	Quasi Peak	Neutral	57.7	-20.7	Pass
0.478	13.1	19.9	0	33	Quasi Peak	Neutral	56.4	-23.3	Pass
0.405	5.5	20.1	0	25.6	Average	Live	47.8	-22.1	Pass
0.185	10	20.9	0.1	31	Average	Live	54.2	-23.3	Pass
1.297	4.8	19.9	0	24.8	Average	Live	46	-21.2	Pass
0.477	-2	19.9	0	18	Average	Live	46.4	-28.4	Pass
0.25	2.1	20.5	0	22.7	Average	Live	51.8	-29.1	Pass
7.45	8.9	20.1	0.1	29.2	Average	Live	50	-20.8	Pass
19.18	1	20.4	0.3	21.7	Average	Live	50	-28.3	Pass
0.186	10.6	20.9	0.1	31.5	Average	Neutral	54.2	-22.7	Pass
7.445	9.1	20.1	0.1	29.3	Average	Neutral	50	-20.7	Pass
0.248	0.2	20.6	0	20.8	Average	Neutral	51.8	-31	Pass
19.166	0.7	20.4	0.3	21.4	Average	Neutral	50	-28.6	Pass
1.297	4.6	19.9	0	24.6	Average	Neutral	46	-21.4	Pass
0.405	5.4	20.1	0	25.4	Average	Neutral	47.7	-22.3	Pass
0.478	-3.2	19.9	0	16.8	Average	Neutral	46.4	-29.6	Pass

Page No: 66 of 72





Title: Conducted Emissions Configuration Photograph



# Appendix C: List of Test Equipment Used to perform the test

Test Equipment used for Radiated Emissions							
Equip No	Model Manufacturer	Description	Last Cal	Next Cal	Test Item		
CIS008447	NSA 10m Chamber Cisco	NSA 10m Chamber	17-Oct-17	17-Oct-18	B.2		
CIS021116	UFB311A-0-3540-520520 Micro-Coax	RF Coaxial Cable, to 18GHz, 354 in	19-Jan-18	19-Jan-19	B.2		
CIS027233	CNE V York	Comparison Noise Emitter	Cal not required		B.2		
CIS032806	JB1 Sunol Sciences	Combination Antenna	7-Jun-17	7-Jun-18	B.2		
CIS037236	50CB-015 JFW	GPIB Control Box	Cal not required		B.2		
CIS041979	1840 Cisco	18-40GHz EMI Test Head/Verification Fixture	30-Aug-17	30-Aug-18	B.2		
CIS043124	Above 1GHz Site Cal Cisco	Above 1GHz Cispr Site Verification	15-Jan-18	15-Jan-19	B.2		
CIS044940	ESU40 Rohde & Schwarz	EMI Test Receiver, 20Hz-40GHz	28-Nov-17	28-Nov-18	B.2		
CIS047410	N9038A Agilent	MXE EMI Receiver 20Hz to 26.5 Ghz	31-Mar-17	31-Mar-18	B.2		
CIS056154	Sucoflex 104PEA Huber + Suhner	RF N-Type cable 2 meter 18GHz	18-Jan-18	18-Jan-19	B.2		
CIS001937	NSA 5m Chamber Cisco	NSA 5m Chamber	6-Feb-18	6-Feb-19	B.1		
CIS007295	NSP1800-25-S1 Miteq	Broadband RF Preamplifier (1.0-18.0GHz,35-40dB)	13-Oct-17	13-Oct-18	B.1		
CIS008024	SF106A Huber + Suhner	3 meter Sucoflex cable	10-Nov-17	10-Nov-18	B.1		
CIS030443	UFB311A-0-1560-520520 Micro-Coax	RF Coaxial Cable, to 18GHz, 156 In.	10-Nov-17	10-Nov-18	B.1		
CIS034075	RSG 2000 Schaffner	Reference Spectrum Generator, 1-18GHz	Cal not required		B.1		
CIS037581	3117 ETS-Lindgren	Double Ridged Waveguide Horn Antenna	7-Dec-17	7-Dec-18	B.1		
CIS041979	1840 Cisco	18-40GHz EMI Test Head/Verification Fixture	30-Aug-17	30-Aug-18	B.1		
CIS042000	E4440A Agilent	Spectrum Analyzer	22-Aug-17	22-Aug-18	B.1		
CIS044940	ESU40 Rohde & Schwarz	EMI Test Receiver, 20Hz-40GHz	28-Nov-17	28-Nov-18	B.1		
CIS049413	iBTHP-5-DB9 Newport	5 inch Temp/RH/Press Sensor w/20ft cable	28-Dec-17	28-Dec-18	B.1		
CIS049535	Above 1GHz Site Cal Cisco	Above 1GHz CISPR Site Validation	7-Feb-18	7-Feb-19	B.1		
CIS055937	Sucoflex 106PA Huber + Suhner	N-Type 8m 18GHz Antenna Cable	10-Nov-17	10-Nov-18	B.1		

Page No: 68 of 72



Test Equipment used for AC Mains Conducted Emissions								
Equip No	Manufacturer	Model	Description	Last Cal	Next Cal	Test Item		
45167	Stanley 33-428		8m Tape Measure	Cal not req	Cal not req	B.3		
5687	Fluke 73 III		Digital Multimeter	11/1/2017	11/1/2018	B.3		
45999	FCC F-090527-1009-2		Lisn Adapter	6/8/2017	6/8/2018	B.3		
45050	Rohde & Schwarz ESCI		EMI Test Receiver	11/16/2017	11/16/2018	B.3		
45998	FCC F-090527-1009-1		Line Impedance Stabilization Network	6/8/2017	6/8/2018	B.3		
37229	Coleman RG-223		25ft BNC cable	4/12/2017	4/12/2018	B.3		
49559	Bird 5-T-MB		5W 50 Ohm BNC Termination 4GHz	8/10/2017	8/10/2018	B.3		
18963	York CNE V		Comparison Noise Emitter, 30 - 1000MHz	Cal not req	Cal not req	B.3		
54228	Newport iBTHP-5-DB9		5 inch Temp/RH/Press Sensor w/20ft cable	2/10/2018	2/10/2019	B.3		
46006	FCC F-090527-1009-1		Line Impedance Stabilization Network	6/8/2017	6/8/2018	B.3		
8510	FCC FCC-450B-2.4-N		Instrumentation Limiter	5/16/2017	5/16/2018	B.3		
46007	FCC F-090527-1009-2		Lisn Adapter	6/8/2017	6/8/2018	B.3		
49531	TTE H785-150K-50-213	378	High Pass Filter	5/3/2017	5/3/2018	B.3		

Page No: 69 of 72



Test Equipment used for RF Conducted Tests							
Equip No	Model Manufacturer	Description	Last Cal	Next Cal	Test Item		
CIS053615	N9030A-550 Keysight	PXA Signal Analyzer 50 GHz	4-Apr-17	4-Apr-18	Appendix A		
CIS055352	BRC50704-02 Micro-Tronics	Notch Filter 5.42 - 5.725GHz	5-Apr-17	5-Apr-18	Appendix A		
CIS055579	BWS20-W2 Aeroflex	SMA 20dB Attenuator	20-Jul-17	20-Jul-18	Appendix A		
CIS055577	BWS20-W2 Aeroflex	SMA 20dB Attenuator	20-Jul-17	20-Jul-18	Appendix A		
CIS055353	BRC50703-02 Micro-Tronics	Notch Filter 5.15 - 5.35GHz	27-Jul-17	27-Jul-18	Appendix A		
CIS055112	BRM50702-02 Micro-Tronics	Reject Band Filter	27-Jul-17	27-Jul-18	Appendix A		
CIS054693	BRC50705-02 Micro-Tronics	Band Reject Filter	27-Jul-17	27-Jul-18	Appendix A		
CIS054620	RA08-S1S1-12 Megaphase	SMA cable 12"	27-Jul-17	27-Jul-18	Appendix A		
CIS054619	RA08-S1S1-12 Megaphase	SMA cable 12"	27-Jul-17	27-Jul-18	Appendix A		
CIS054617	RA08-S1S1-12 Megaphase	SMA cable 12"	27-Jul-17	27-Jul-18	Appendix A		
CIS054616	RA08-S1S1-12 Megaphase	SMA cable 12"	27-Jul-17	27-Jul-18	Appendix A		
CIS054615	RA08-S1S1-12 Megaphase	SMA cable 12"	27-Jul-17	27-Jul-18	Appendix A		
CIS054614	RA08-S1S1-12 Megaphase	SMA cable 12"	27-Jul-17	27-Jul-18	Appendix A		
CIS054611	RA08-S1S1-12 Megaphase	SMA cable 12"	27-Jul-17	27-Jul-18	Appendix A		
CIS054610	RA08-S1S1-12 MegaPhase	SMA cable 12"	27-Jul-17	27-Jul-18	Appendix A		
CIS054633	F120-S1S1-48 Megaphase	SMA cable 48"	21-Sep-17	21-Sep-18	Appendix A		
CIS054634	F120-S1S1-48 Megaphase	SMA cable 48"	29-Sep-17	29-Sep-18	Appendix A		
CIS055929	SMSM-A2PH-012 Dynawave	12" SMA Cable	23-Oct-17	23-Oct-18	Appendix A		
CIS055921	SMSM-A2PH-012 Dynawave	12" SMA Cable	23-Oct-17	23-Oct-18	Appendix A		
CIS055868	SMSM-A2PH-024 Dynawave	24" SMA Cable	23-Oct-17	23-Oct-18	Appendix A		
CIS055170	RFLT4WDC40GK RF Lambda	4 Way Power Divider 40GHz	22-Dec-17	22-Dec-18	Appendix A		
CIS055872	SMSM-A2PH-024 Dynawave	24" SMA Cable	27-Jul-17	27-Jul-18	Appendix A		
CIS055867	SMSM-A2PH-024 Dynawave	24" SMA Cable	27-Jul-17	27-Jul-18	Appendix A		



### Appendix E: Abbreviation Key and Definitions

The following table defines abbreviations used within this test report.

Abbreviation	Description	Abbreviation	Description	
EMC	Electro Magnetic Compatibility	°F	Degrees Fahrenheit	
EMI	Electro Magnetic Interference	°C	Degrees Celsius	
EUT	Equipment Under Test	Temp	Temperature	
ITE	Information Technology Equipment	S/N	Serial Number	
TAP	Test Assessment Schedule	Qty	Quantity	
ESD	Electro Static Discharge	emf	Electromotive force	
EFT	Electric Fast Transient	RMS	Root mean square	
EDCS	Engineering Document Control System	Qp	Quasi Peak	
Config	Configuration	Av	Average	
CIS#	Cisco Number (unique identification number for Cisco test equipment)	Pk	Peak	
Cal	Calibration	kHz	Kilohertz (1x10 <sup>3</sup> )	
EN	European Norm	MHz	MegaHertz (1x10 <sup>6</sup> )	
IEC	International Electro technical Commission	GHz	Gigahertz (1x10 <sup>9</sup> )	
CISPR	International Special Committee on Radio Interference	Н	Horizontal	
CDN	Coupling/Decoupling Network	V	Vertical	
LISN	Line Impedance Stabilization Network	dB	decibel	
PE	Protective Earth	V	Volt	
GND	Ground	kV	Kilovolt (1x10 <sup>3</sup> )	
L1	Line 1	μV	Microvolt (1x10 <sup>-6</sup> )	
L2	Line2	Α	Amp	
L3	Line 3	μА	Micro Amp (1x10 <sup>-6</sup> )	
DC	Direct Current	mS	Milli Second (1x10 <sup>-3</sup> )	
RAW	Uncorrected measurement value, as indicated by the measuring device	μS	Micro Second (1x10 <sup>-6</sup> )	
RF	Radio Frequency	μS	Micro Second (1x10 <sup>-6</sup> )	
SLCE	Signal Line Conducted Emissions	m	Meter	
Meas dist	Measurement distance	Spec dist	Specification distance	
N/A or NA	Not Applicable	SL	Signal Line (or Telecom Line)	
Р	Power Line	L	Live Line	
N	Neutral Line	R	Return	
S	Supply	AC	Alternating Current	

Page No: 71 of 72



# **End**

Page No: 72 of 72