

Appendix A. Test Photos

Page No. : A1 of A7 FCC ID : LDK89450476

1 Photographs of Conducted Emissions Test Configuration




FRONT VIEW



REAR VIEW

Page No. : A2 of A7 FCC ID : LDK89450476




SIDE VIEW


Page No. : A3 of A7 FCC ID : LDK89450476

2 Photographs of Radiated Emissions Test Configuration

For radiated emissions 9kHz~30MHz



FRONT VIEW




REAR VIEW


Page No. : A4 of A7 FCC ID : LDK89450476

For radiated emissions 30MHz~1GHz

Adapter Mode




FRONT VIEW




REAR VIEW

Page No. : A5 of A7 FCC ID : LDK89450476

POE Mode



FRONT VIEW




REAR VIEW


Page No. : A6 of A7 FCC ID : LDK89450476

For radiated emissions above 1GHz

Adapter Mode



FRONT VIEW



REAR VIEW

Page No. : A7 of A7 FCC ID : LDK89450476