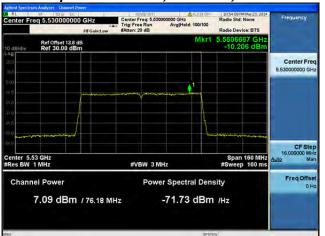
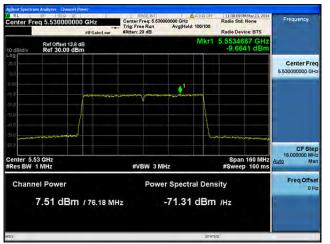


Peak Output Power / PSD, 5530 MHz, HT/VHT80 Beam Forming, M8 to M15, M0.2 to M9.2





Antenna B



Antenna C



Peak Output Power / PSD, 5530 MHz, HT/VHT80 Beam Forming, M16 to M23, M0.3 to M9.3





Antenna B

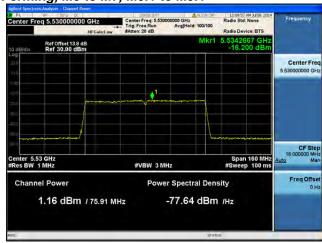


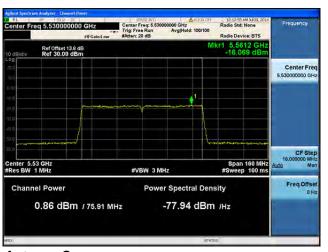
Antenna C



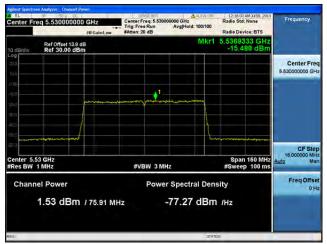
Peak Output Power / PSD, 5530 MHz, HT/VHT80 Beam Forming, M0 to M7, M0.1 to M9.1







Antenna B



Antenna C

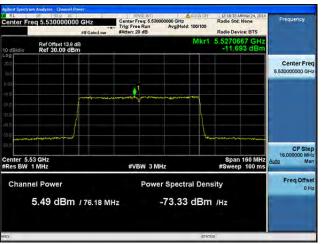
Antenna D



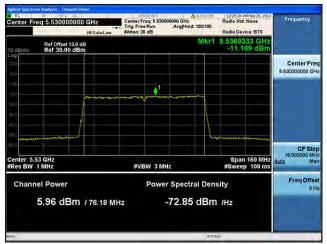
Peak Output Power / PSD, 5530 MHz, HT/VHT80 Beam Forming, M8 to M15, M0.2 to M9.2







Antenna B

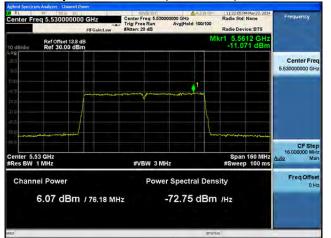


Antenna C

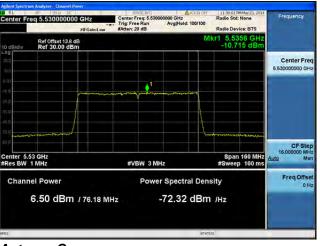
Antenna D



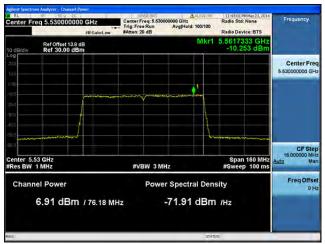
Peak Output Power / PSD, 5530 MHz, HT/VHT80 Beam Forming, M16 to M23, M0.3 to M9.3







Antenna B

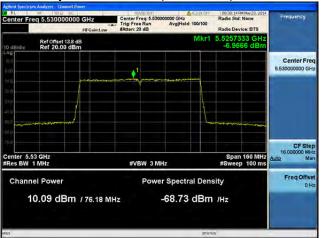


Antenna C

Antenna D



Peak Output Power / PSD, 5530 MHz, HT/VHT80 STBC, M0 to M7, M0.1 to M9.1



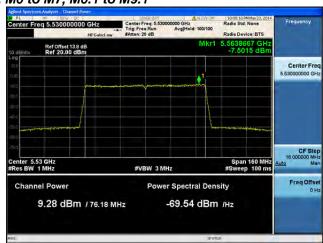


Antenna A Antenna B



Peak Output Power / PSD, 5530 MHz, HT/VHT80 STBC, M0 to M7, M0.1 to M9.1





Antenna A



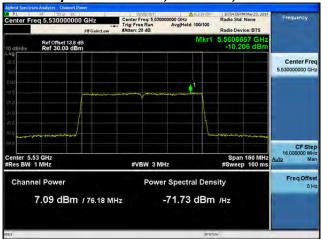
Antenna C

Page No: 107 of 810

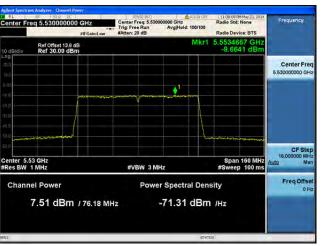
Antenna B



Peak Output Power / PSD, 5530 MHz, HT/VHT80 STBC, M0 to M7, M0.1 to M9.1







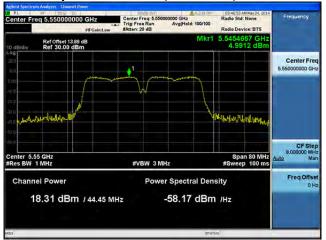
Antenna B



Antenna C

Antenna D



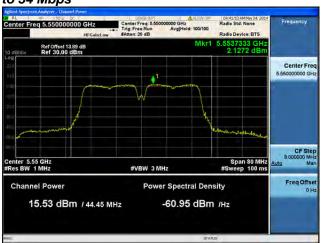


Antenna A

Page No: 109 of 810





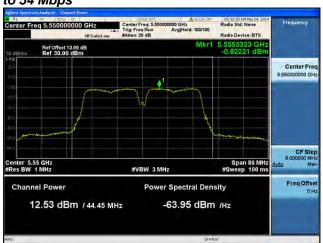


Antenna A Antenna B

Page No: 110 of 810







Antenna B



Antenna C









Antenna B



Antenna C

Antenna D



Peak Output Power / PSD, 5550 MHz, HT/VHT40, M0 to M7, M0.1 to M9.1

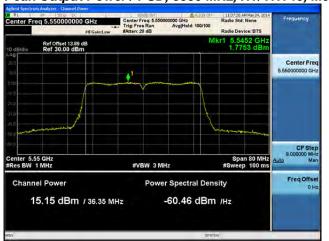


Antenna A

Page No: 113 of 810



Peak Output Power / PSD, 5550 MHz, HT/VHT40, M0 to M7, M0.1 to M9.1

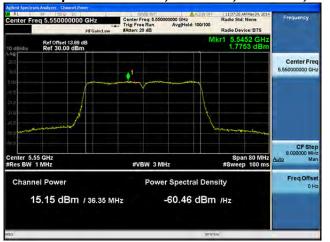




Antenna A Antenna B



Peak Output Power / PSD, 5550 MHz, HT/VHT40, M8 to M15, M0.2 to M9.2





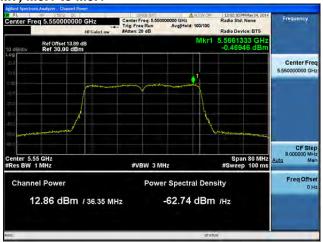
Antenna A Antenna B

Page No: 115 of 810



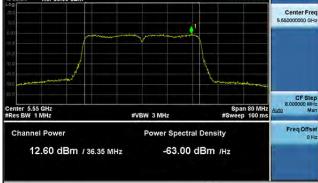
Peak Output Power / PSD, 5550 MHz, HT/VHT40, M0 to M7, M0.1 to M9.1





Antenna A





Antenna C

Antenna B

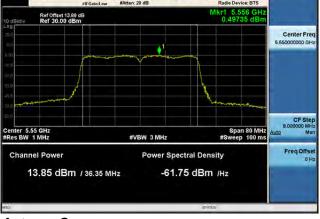


Peak Output Power / PSD, 5550 MHz, HT/VHT40, M8 to M15, M0.2 to M9.2





Antenna A



Antenna C

Antenna B

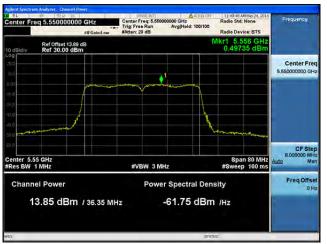


Peak Output Power / PSD, 5550 MHz, HT/VHT40, M16 to M23, M0.3 to M9.3





Antenna B



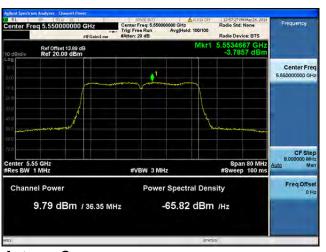
Antenna C



Peak Output Power / PSD, 5550 MHz, HT/VHT40, M0 to M7, M0.1 to M9.1







Antenna B



Antenna C

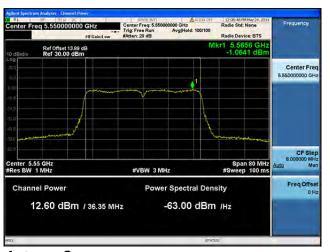
Antenna D



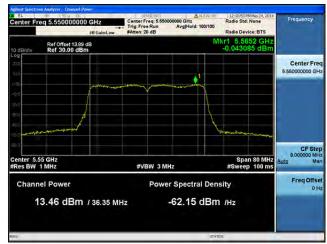
Peak Output Power / PSD, 5550 MHz, HT/VHT40, M8 to M15, M0.2 to M9.2







Antenna B



Antenna C

Antenna D



Peak Output Power / PSD, 5550 MHz, HT/VHT40, M16 to M23, M0.3 to M9.3







Antenna B



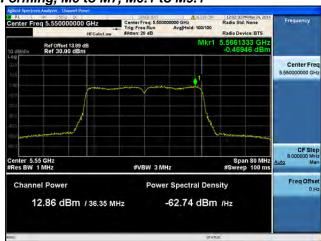
Antenna C

Antenna D



Peak Output Power / PSD, 5550 MHz, HT/VHT40 Beam Forming, M0 to M7, M0.1 to M9.1





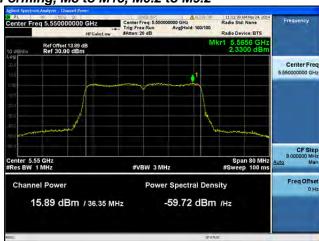
Antenna A Antenna B

Page No: 122 of 810



Peak Output Power / PSD, 5550 MHz, HT/VHT40 Beam Forming, M8 to M15, M0.2 to M9.2

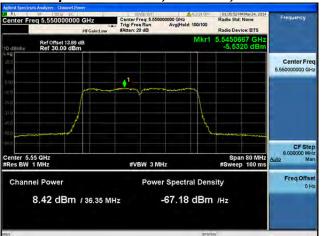


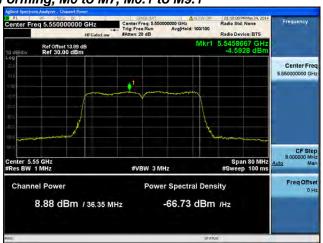


Antenna A Antenna B

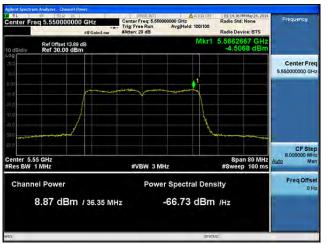


Peak Output Power / PSD, 5550 MHz, HT/VHT40 Beam Forming, M0 to M7, M0.1 to M9.1





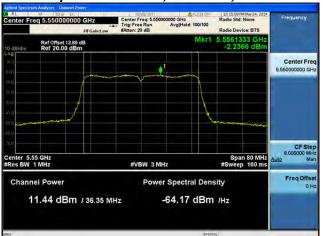
Antenna B

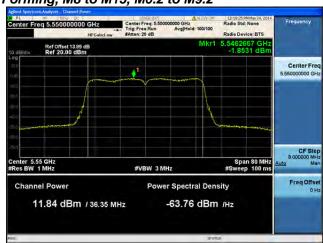


Antenna C



Peak Output Power / PSD, 5550 MHz, HT/VHT40 Beam Forming, M8 to M15, M0.2 to M9.2





Antenna A

Conter Freq 5.550000000 GHz

Freq 5.550000000 GHz

Freq 5.550000000 GHz

Freq 5.550000000 GHz

Trig Free Run

Avglided: toorloo

Radio Device: BTS

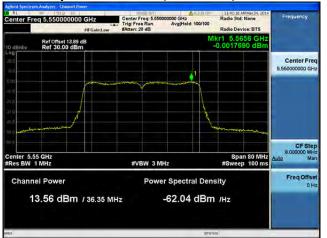
Antenna C

Page No: 125 of 810

Antenna B

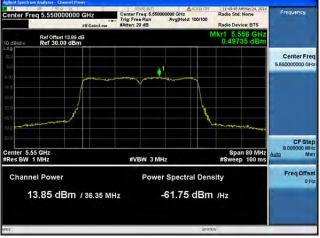


Peak Output Power / PSD, 5550 MHz, HT/VHT40 Beam Forming, M16 to M23, M0.3 to M9.3





Antenna B

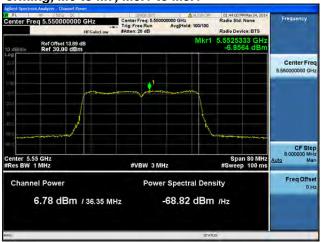


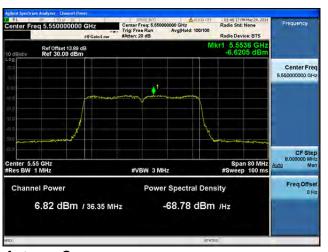
Antenna C



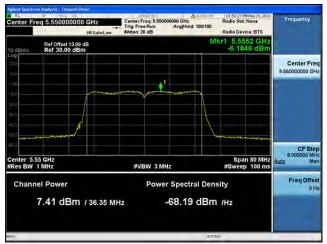
Peak Output Power / PSD, 5550 MHz, HT/VHT40 Beam Forming, M0 to M7, M0.1 to M9.1







Antenna B

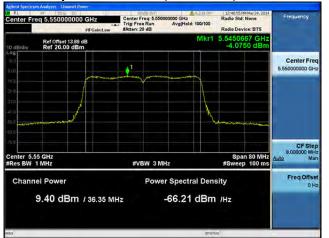


Antenna C

Antenna D



Peak Output Power / PSD, 5550 MHz, HT/VHT40 Beam Forming, M8 to M15, M0.2 to M9.2







Antenna B



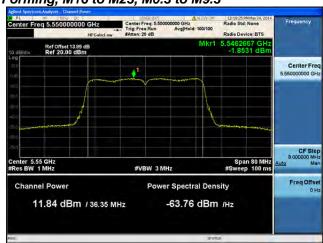
Antenna C

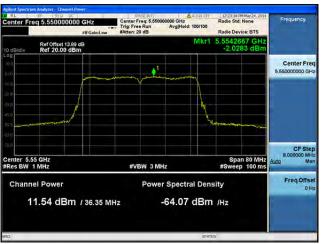
Antenna D



Peak Output Power / PSD, 5550 MHz, HT/VHT40 Beam Forming, M16 to M23, M0.3 to M9.3







Antenna B

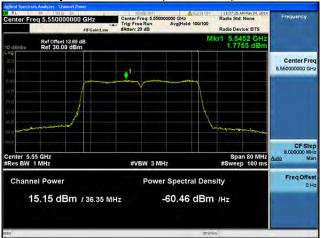


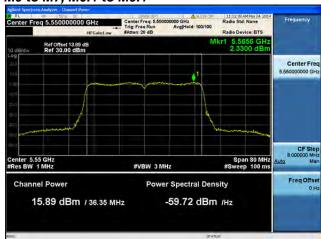
Antenna C

Antenna D



Peak Output Power / PSD, 5550 MHz, HT/VHT40 STBC, M0 to M7, M0.1 to M9.1





Antenna A Antenna B

Page No: 130 of 810



Peak Output Power / PSD, 5550 MHz, HT/VHT40 STBC, M0 to M7, M0.1 to M9.1





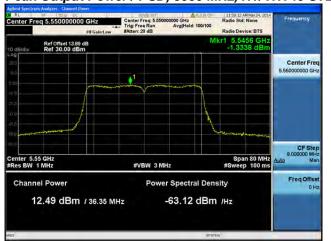
Antenna B



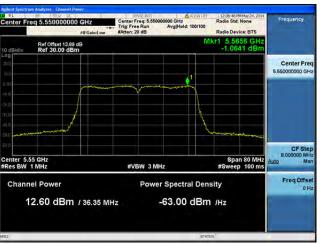
Antenna C



Peak Output Power / PSD, 5550 MHz, HT/VHT40 STBC, M0 to M7, M0.1 to M9.1







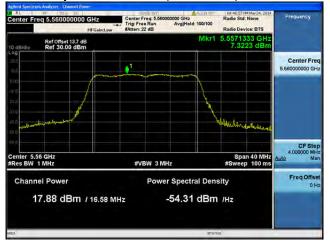
Antenna B



Antenna C

Antenna D



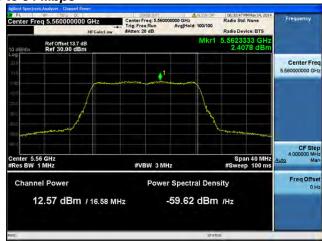


Antenna A

Page No: 133 of 810







Antenna A Antenna B

Page No: 134 of 810







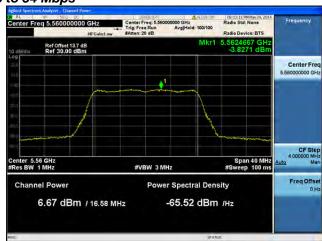
Antenna B

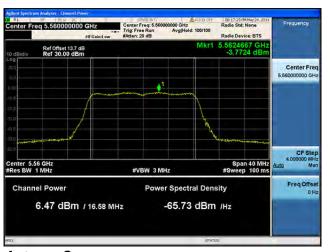


Antenna C

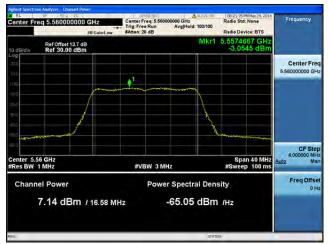








Antenna B



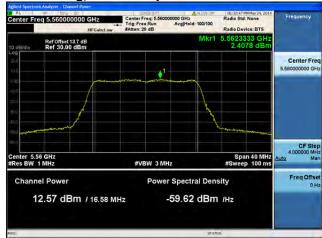
Antenna C

Antenna D



Peak Output Power / PSD, 5560 MHz, Non HT/VHT20 Beam Forming, 6 to 54 Mbps

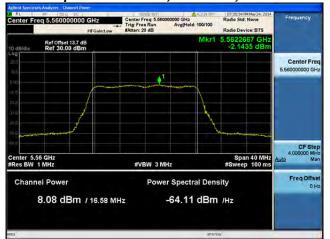




Antenna A Antenna B



Peak Output Power / PSD, 5560 MHz, Non HT/VHT20 Beam Forming, 6 to 54 Mbps





Antenna B

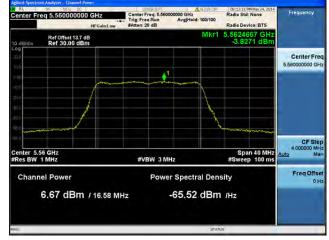


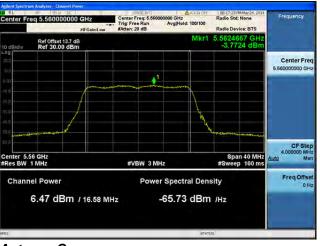
Antenna C



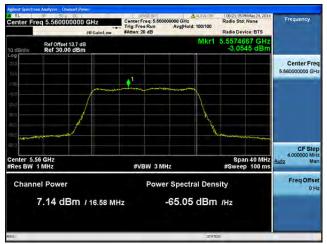
Peak Output Power / PSD, 5560 MHz, Non HT/VHT20 Beam Forming, 6 to 54 Mbps







Antenna B

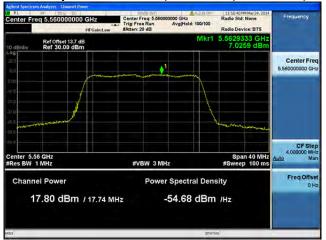


Antenna C

Antenna D



Peak Output Power / PSD, 5560 MHz, HT/VHT20, M0 to M7, M0.1 to M9.1



Antenna A

Page No: 140 of 810



Peak Output Power / PSD, 5560 MHz, HT/VHT20, M0 to M7, M0.1 to M9.1



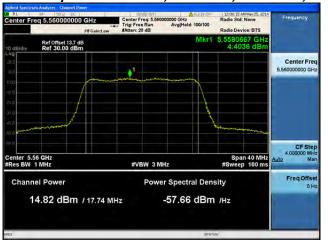


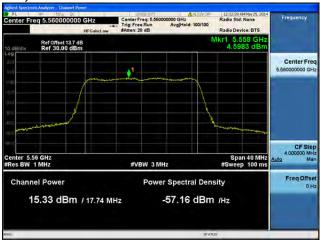
Antenna A Antenna B

Page No: 141 of 810



Peak Output Power / PSD, 5560 MHz, HT/VHT20, M8 to M15, M0.2 to M9.2



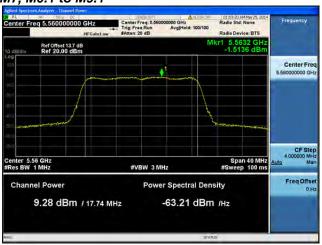


Antenna A Antenna B



Peak Output Power / PSD, 5560 MHz, HT/VHT20, M0 to M7, M0.1 to M9.1





Antenna B

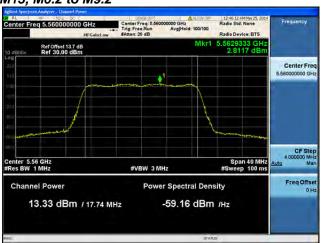


Antenna C

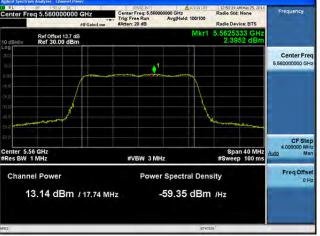


Peak Output Power / PSD, 5560 MHz, HT/VHT20, M8 to M15, M0.2 to M9.2





Antenna B

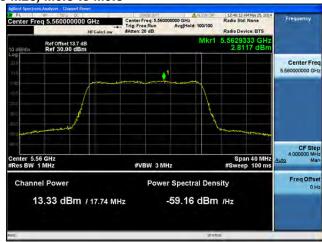


Antenna C



Peak Output Power / PSD, 5560 MHz, HT/VHT20, M16 to M23, M0.3 to M9.3





Antenna B



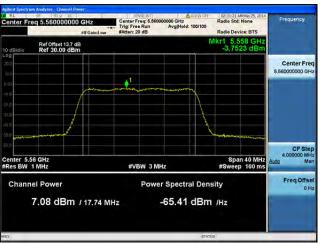
Antenna C



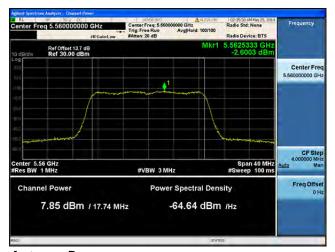
Peak Output Power / PSD, 5560 MHz, HT/VHT20, M0 to M7, M0.1 to M9.1







Antenna B



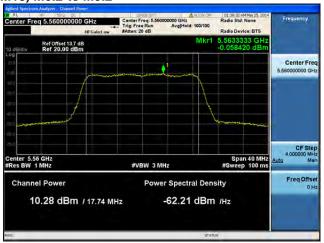
Antenna C

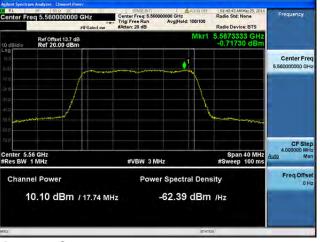
Antenna D



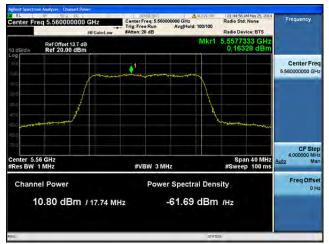
Peak Output Power / PSD, 5560 MHz, HT/VHT20, M8 to M15, M0.2 to M9.2







Antenna B



Antenna C

Antenna D



Peak Output Power / PSD, 5560 MHz, HT/VHT20, M16 to M23, M0.3 to M9.3







Antenna B



Antenna C

Antenna D



Peak Output Power / PSD, 5560 MHz, HT/VHT20 Beam Forming, M0 to M7, M0.1 to M9.1

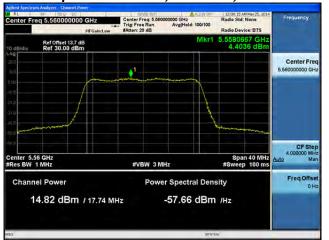


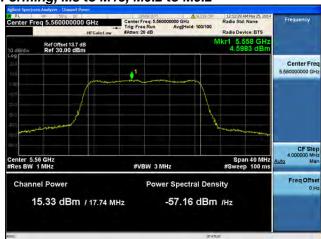


Antenna A Antenna B



Peak Output Power / PSD, 5560 MHz, HT/VHT20 Beam Forming, M8 to M15, M0.2 to M9.2





Antenna A Antenna B

Page No: 150 of 810



Peak Output Power / PSD, 5560 MHz, HT/VHT20 Beam Forming, M0 to M7, M0.1 to M9.1





Antenna B

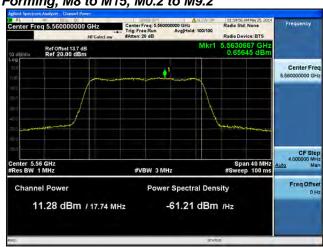


Antenna C



Peak Output Power / PSD, 5560 MHz, HT/VHT20 Beam Forming, M8 to M15, M0.2 to M9.2





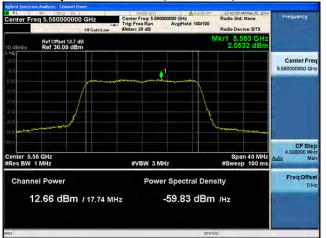
Antenna B

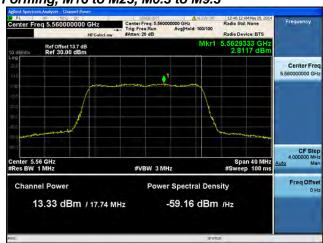


Antenna C

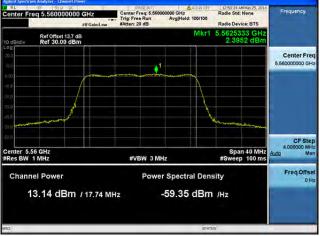


Peak Output Power / PSD, 5560 MHz, HT/VHT20 Beam Forming, M16 to M23, M0.3 to M9.3





Antenna B

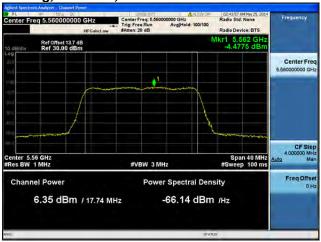


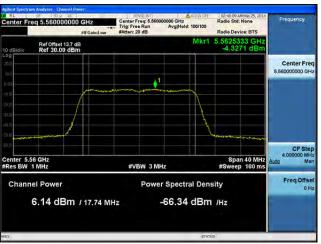
Antenna C



Peak Output Power / PSD, 5560 MHz, HT/VHT20 Beam Forming, M0 to M7, M0.1 to M9.1







Antenna B

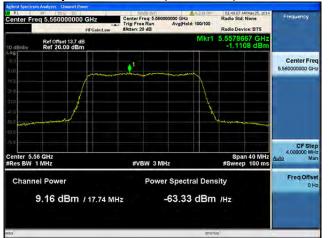


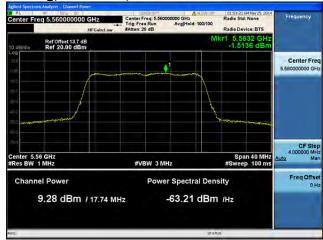
Antenna C

Antenna D



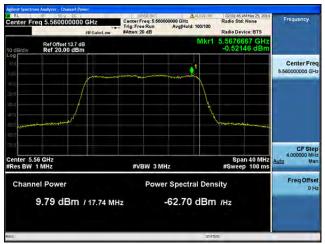
Peak Output Power / PSD, 5560 MHz, HT/VHT20 Beam Forming, M8 to M15, M0.2 to M9.2







Antenna B



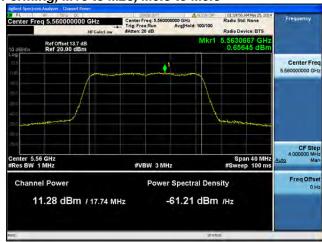
Antenna C

Antenna D



Peak Output Power / PSD, 5560 MHz, HT/VHT20 Beam Forming, M16 to M23, M0.3 to M9.3







Antenna B

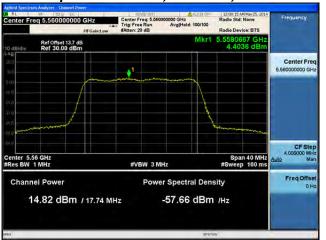


Antenna C

Antenna D



Peak Output Power / PSD, 5560 MHz, HT/VHT20 STBC, M0 to M7, M0.1 to M9.1



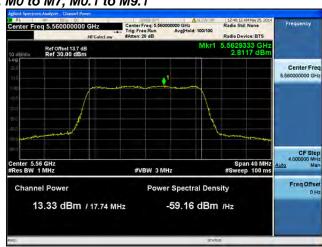


Antenna A Antenna B



Peak Output Power / PSD, 5560 MHz, HT/VHT20 STBC, M0 to M7, M0.1 to M9.1





Antenna A



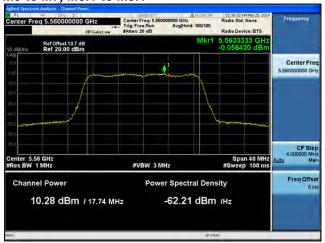
Antenna C

Page No: 158 of 810



Peak Output Power / PSD, 5560 MHz, HT/VHT20 STBC, M0 to M7, M0.1 to M9.1







Antenna B



Antenna C

Antenna D

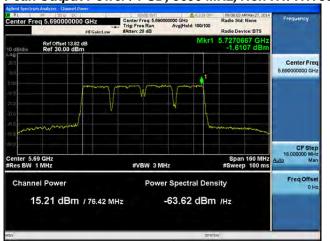


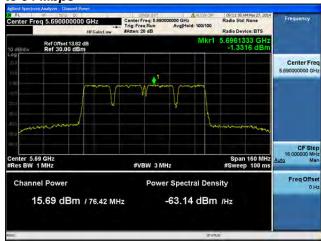


Antenna A

Page No: 160 of 810

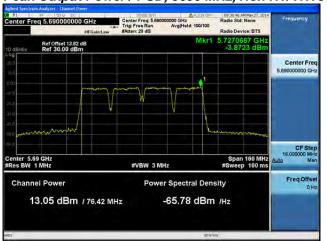


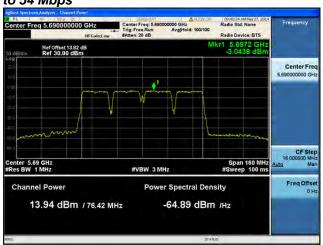




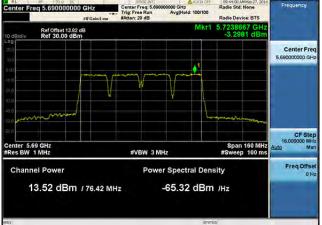
Antenna A Antenna B





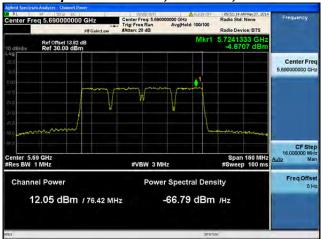


Antenna B

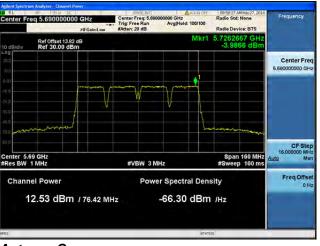


Antenna C









Antenna B

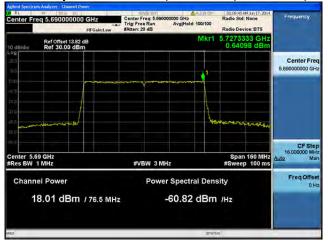


Antenna C

Antenna D



Peak Output Power / PSD, 5690 MHz, HT/VHT80, M0 to M7, M0.1 to M9.1

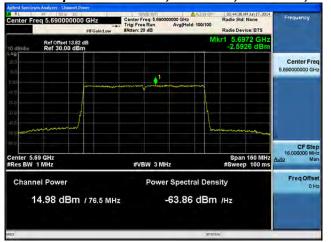


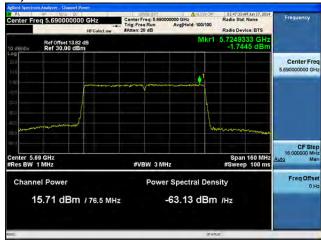
Antenna A

Page No: 164 of 810



Peak Output Power / PSD, 5690 MHz, HT/VHT80, M0 to M7, M0.1 to M9.1

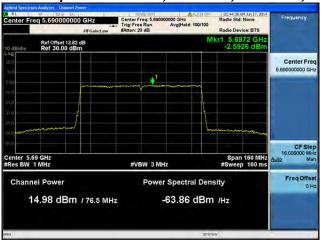




Antenna A Antenna B



Peak Output Power / PSD, 5690 MHz, HT/VHT80, M8 to M15, M0.2 to M9.2



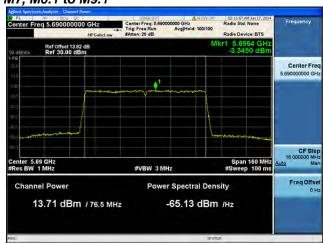


Antenna A Antenna B



Peak Output Power / PSD, 5690 MHz, HT/VHT80, M0 to M7, M0.1 to M9.1





Antenna A



Antenna C

Page No: 167 of 810



Peak Output Power / PSD, 5690 MHz, HT/VHT80, M8 to M15, M0.2 to M9.2





Antenna A

AND THE PROPERTY OF THE PROPER



Antenna C



Peak Output Power / PSD, 5690 MHz, HT/VHT80, M16 to M23, M0.3 to M9.3





Antenna A

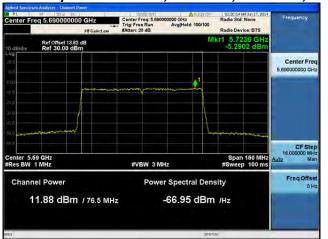


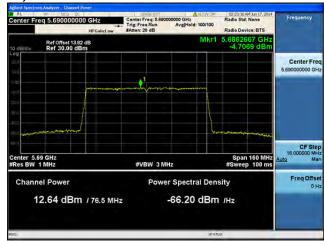
Antenna C

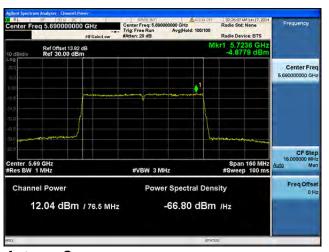
Page No: 169 of 810



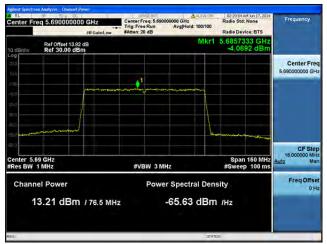
Peak Output Power / PSD, 5690 MHz, HT/VHT80, M0 to M7, M0.1 to M9.1







Antenna B



Antenna C

Antenna D




Peak Output Power / PSD, 5690 MHz, HT/VHT80, M8 to M15, M0.2 to M9.2







Antenna B



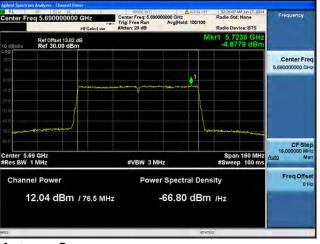
Antenna C

Antenna D




Peak Output Power / PSD, 5690 MHz, HT/VHT80, M16 to M23, M0.3 to M9.3





Antenna B

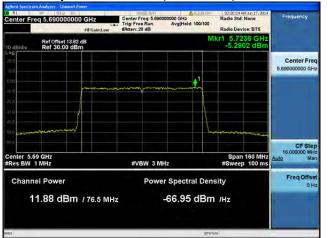


Antenna C

Antenna D



Peak Output Power / PSD, 5690 MHz, HT/VHT80 Beam Forming, M0 to M7, M0.1 to M9.1

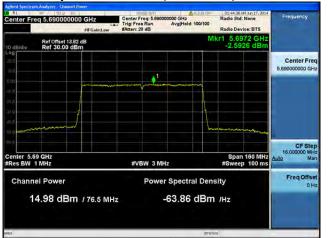




Antenna A Antenna B



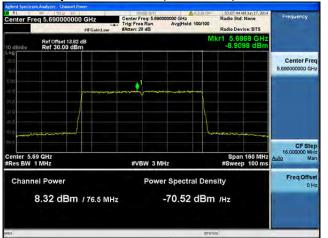
Peak Output Power / PSD, 5690 MHz, HT/VHT80 Beam Forming, M8 to M15, M0.2 to M9.2

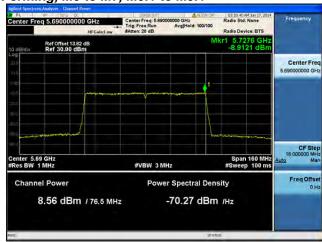




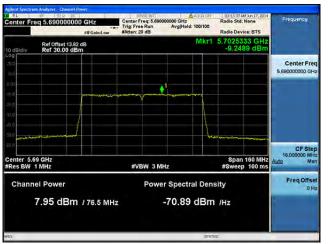


Peak Output Power / PSD, 5690 MHz, HT/VHT80 Beam Forming, M0 to M7, M0.1 to M9.1





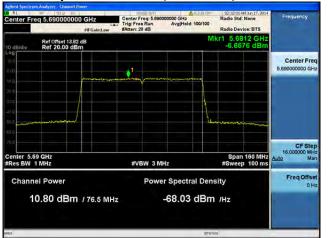
Antenna B



Antenna C



Peak Output Power / PSD, 5690 MHz, HT/VHT80 Beam Forming, M8 to M15, M0.2 to M9.2





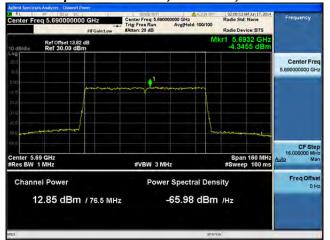
Antenna B



Antenna C

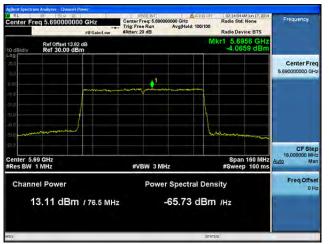


Peak Output Power / PSD, 5690 MHz, HT/VHT80 Beam Forming, M16 to M23, M0.3 to M9.3





Antenna B

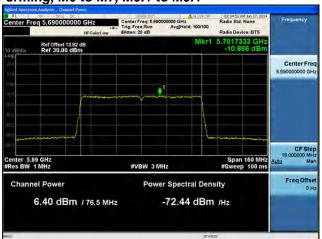


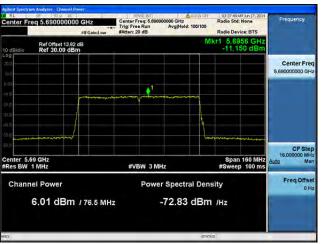
Antenna C



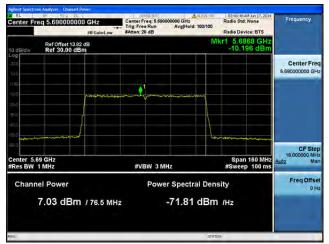
Peak Output Power / PSD, 5690 MHz, HT/VHT80 Beam Forming, M0 to M7, M0.1 to M9.1







Antenna B



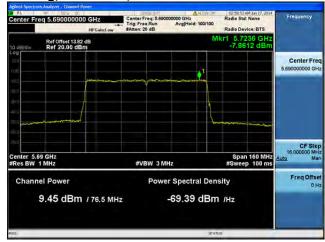
Antenna C

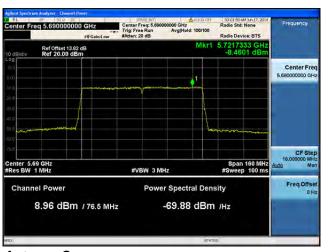
Antenna D



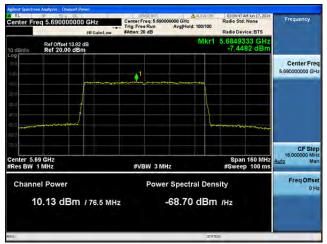
Peak Output Power / PSD, 5690 MHz, HT/VHT80 Beam Forming, M8 to M15, M0.2 to M9.2







Antenna B



Antenna C

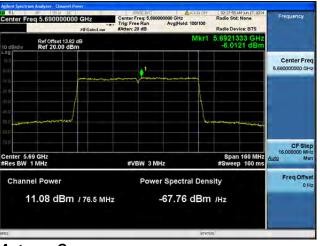
Antenna D



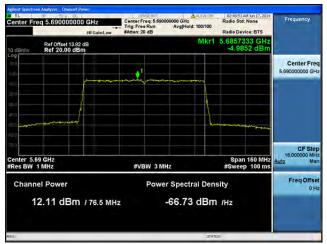
Peak Output Power / PSD, 5690 MHz, HT/VHT80 Beam Forming, M16 to M23, M0.3 to M9.3







Antenna B

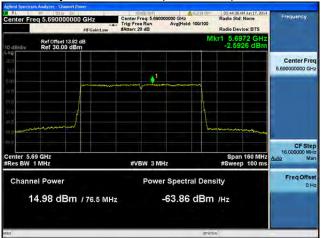


Antenna C

Antenna D



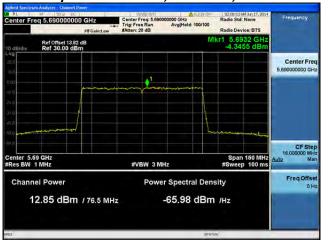
Peak Output Power / PSD, 5690 MHz, HT/VHT80 STBC, M0 to M7, M0.1 to M9.1

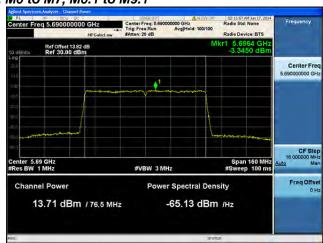






Peak Output Power / PSD, 5690 MHz, HT/VHT80 STBC, M0 to M7, M0.1 to M9.1





Antenna A



Antenna C

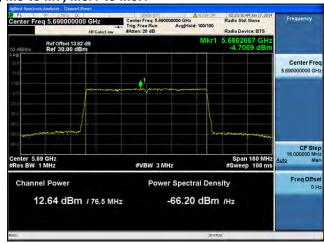
Page No: 182 of 810

Antenna B




Peak Output Power / PSD, 5690 MHz, HT/VHT80 STBC, M0 to M7, M0.1 to M9.1







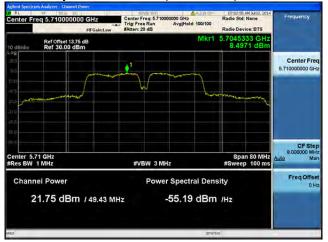
Antenna B



Antenna C

Antenna D



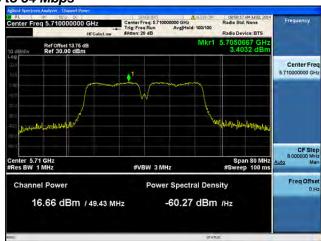


Antenna A

Page No: 184 of 810

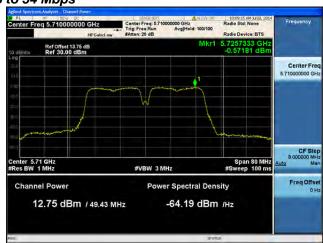




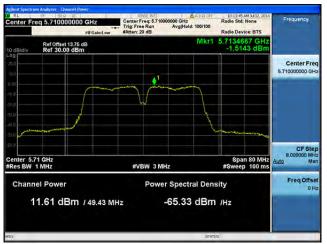








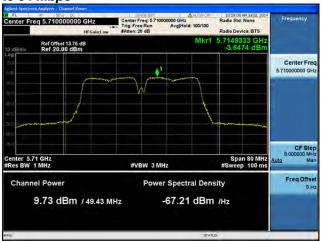
Antenna B



Antenna C









Antenna B



Antenna C

Antenna D



Peak Output Power / PSD, 5710 MHz, HT/VHT40, M0 to M7, M0.1 to M9.1

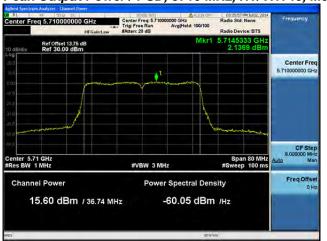


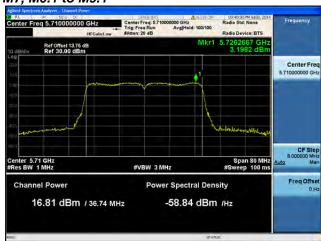
Antenna A

Page No: 188 of 810



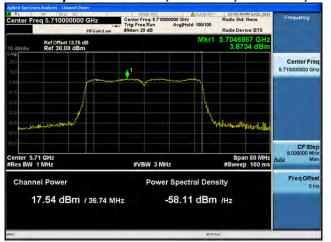
Peak Output Power / PSD, 5710 MHz, HT/VHT40, M0 to M7, M0.1 to M9.1







Peak Output Power / PSD, 5710 MHz, HT/VHT40, M8 to M15, M0.2 to M9.2

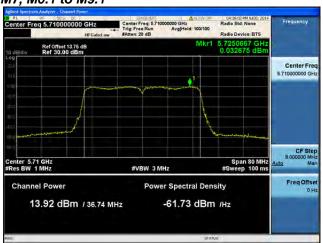






Peak Output Power / PSD, 5710 MHz, HT/VHT40, M0 to M7, M0.1 to M9.1





Antenna A



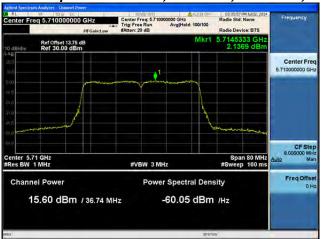
Antenna C

Page No: 191 of 810

Antenna B

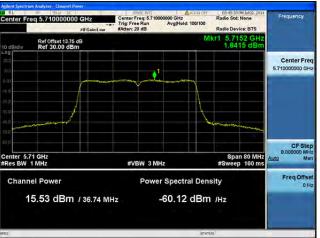


Peak Output Power / PSD, 5710 MHz, HT/VHT40, M8 to M15, M0.2 to M9.2





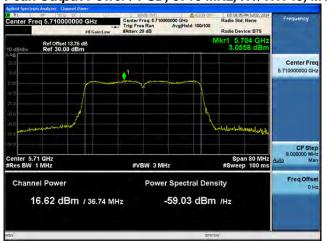


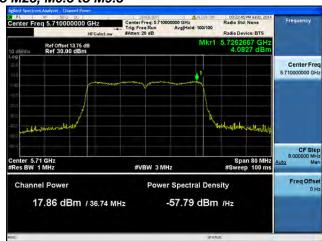


Antenna C



Peak Output Power / PSD, 5710 MHz, HT/VHT40, M16 to M23, M0.3 to M9.3





Antenna A



Antenna C

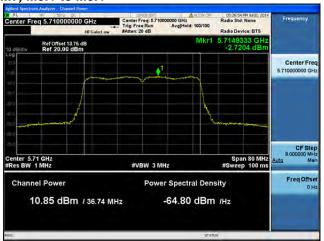
Page No: 193 of 810

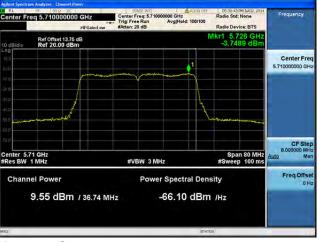
Antenna B



Peak Output Power / PSD, 5710 MHz, HT/VHT40, M0 to M7, M0.1 to M9.1







Antenna B



Antenna C

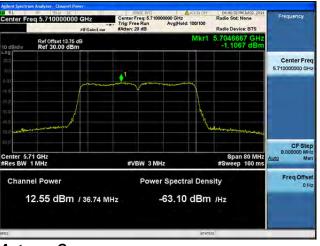
Antenna D



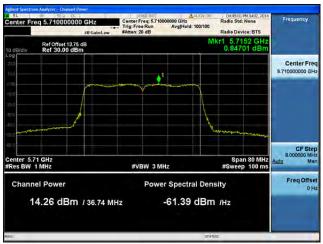
Peak Output Power / PSD, 5710 MHz, HT/VHT40, M8 to M15, M0.2 to M9.2







Antenna B



Antenna C

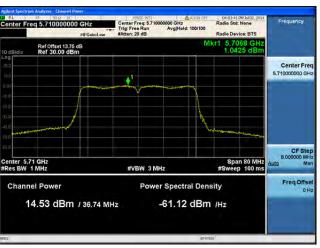
Antenna D



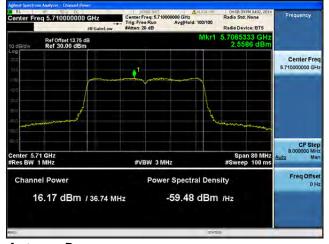
Peak Output Power / PSD, 5710 MHz, HT/VHT40, M16 to M23, M0.3 to M9.3







Antenna B

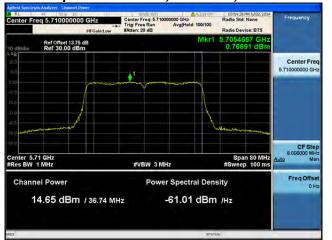


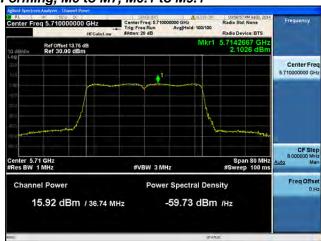
Antenna C

Antenna D



Peak Output Power / PSD, 5710 MHz, HT/VHT40 Beam Forming, M0 to M7, M0.1 to M9.1

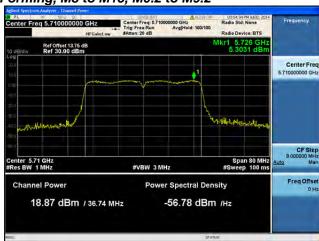






Peak Output Power / PSD, 5710 MHz, HT/VHT40 Beam Forming, M8 to M15, M0.2 to M9.2





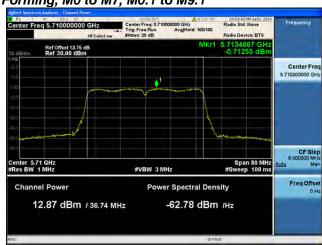
Antenna A Antenna B

Page No: 198 of 810

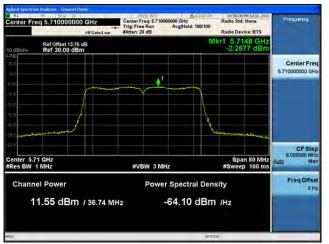


Peak Output Power / PSD, 5710 MHz, HT/VHT40 Beam Forming, M0 to M7, M0.1 to M9.1





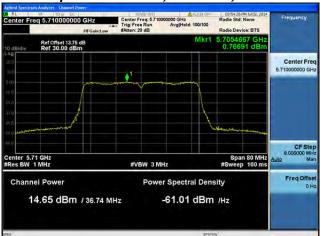
Antenna B

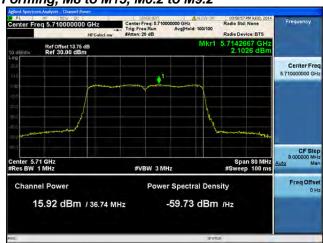


Antenna C



Peak Output Power / PSD, 5710 MHz, HT/VHT40 Beam Forming, M8 to M15, M0.2 to M9.2





Antenna A

Conter Freq 5.710000000 GHz

##Galled.com

| Frequency | Frequency

-61.12 dBm /Hz

Antenna C

14.53 dBm / 36.74 MHz

Page No: 200 of 810

Antenna B