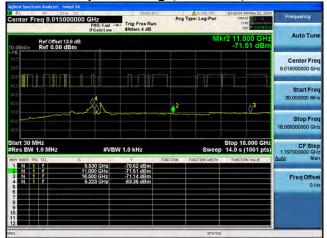
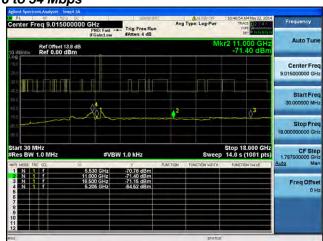


Antenna A Antenna B







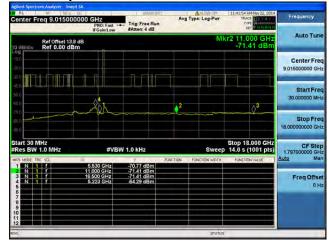
Antenna B



Antenna C









Antenna B

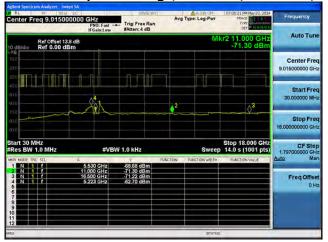


Antenna C

Antenna D



Conducted Spurs Average, 5530 MHz, HT/VHT80, M0 to M7, M0.1 to M9.1

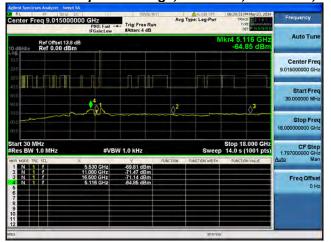


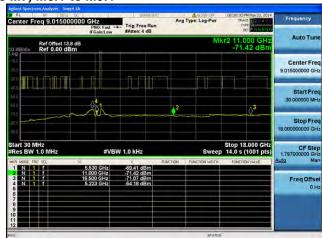
Antenna A

Page No: 304 of 810



Conducted Spurs Average, 5530 MHz, HT/VHT80, M0 to M7, M0.1 to M9.1




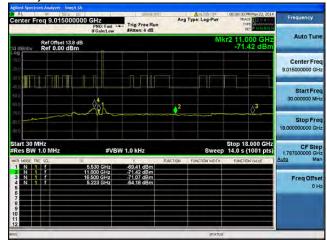


Antenna A Antenna B



Conducted Spurs Average, 5530 MHz, HT/VHT80, M8 to M15, M0.2 to M9.2



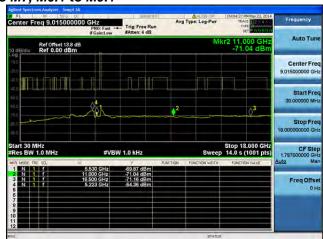


Antenna A Antenna B



Conducted Spurs Average, 5530 MHz, HT/VHT80, M0 to M7, M0.1 to M9.1





Antenna B

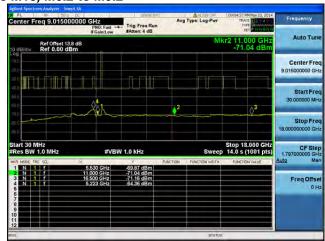


Antenna C



Conducted Spurs Average, 5530 MHz, HT/VHT80, M8 to M15, M0.2 to M9.2





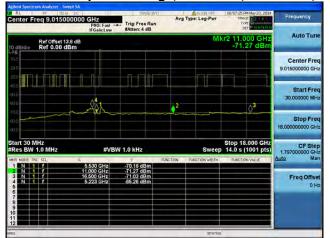
Antenna B

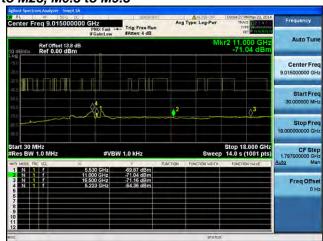


Antenna C



Conducted Spurs Average, 5530 MHz, HT/VHT80, M16 to M23, M0.3 to M9.3





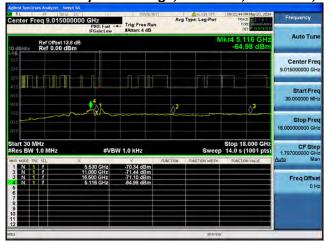
Antenna B

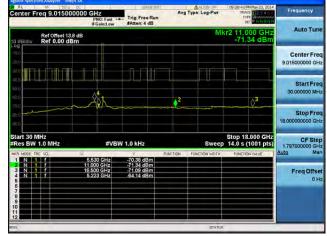


Antenna C



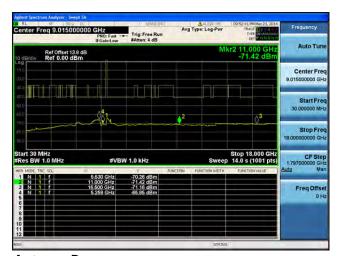
Conducted Spurs Average, 5530 MHz, HT/VHT80, M0 to M7, M0.1 to M9.1







Antenna B



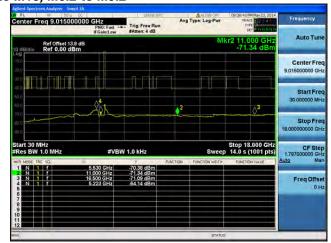
Antenna C

Antenna D



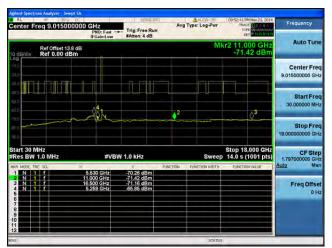
Conducted Spurs Average, 5530 MHz, HT/VHT80, M8 to M15, M0.2 to M9.2







Antenna B



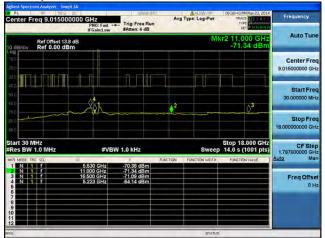
Antenna C

Antenna D



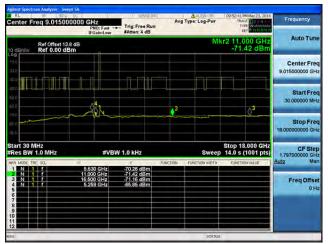
Conducted Spurs Average, 5530 MHz, HT/VHT80, M16 to M23, M0.3 to M9.3







Antenna B



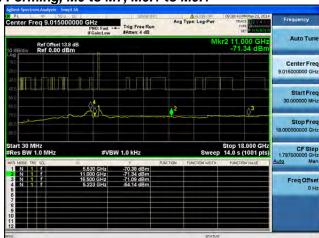
Antenna C

Antenna D



Conducted Spurs Average, 5530 MHz, HT/VHT80 Beam Forming, M0 to M7, M0.1 to M9.1

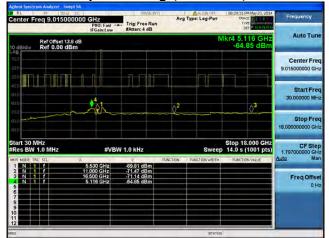




Antenna A Antenna B



Conducted Spurs Average, 5530 MHz, HT/VHT80 Beam Forming, M8 to M15, M0.2 to M9.2



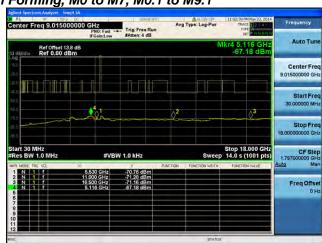


Antenna A Antenna B



Conducted Spurs Average, 5530 MHz, HT/VHT80 Beam Forming, M0 to M7, M0.1 to M9.1





Antenna B

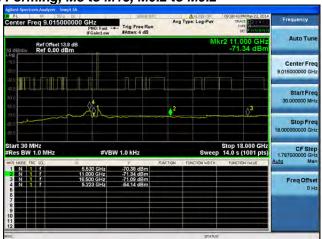


Antenna C



Conducted Spurs Average, 5530 MHz, HT/VHT80 Beam Forming, M8 to M15, M0.2 to M9.2





Antenna B

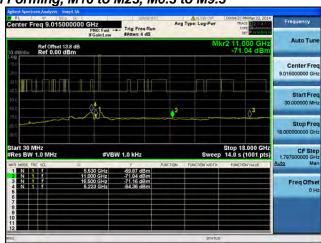


Antenna C



Conducted Spurs Average, 5530 MHz, HT/VHT80 Beam Forming, M16 to M23, M0.3 to M9.3





Antenna B

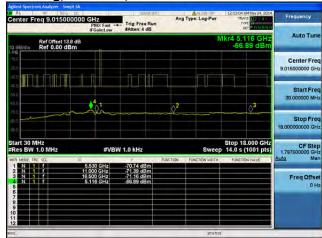


Antenna C



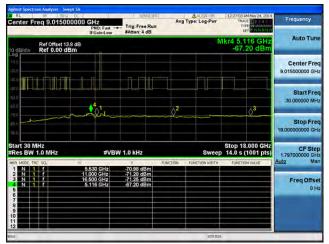
Conducted Spurs Average, 5530 MHz, HT/VHT80 Beam Forming, M0 to M7, M0.1 to M9.1







Antenna B

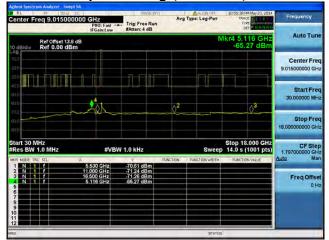


Antenna C

Antenna D



Conducted Spurs Average, 5530 MHz, HT/VHT80 Beam Forming, M8 to M15, M0.2 to M9.2







Antenna B



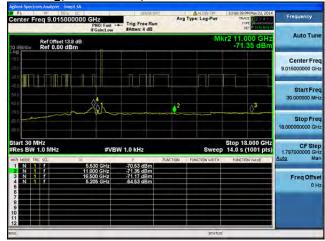
Antenna C

Antenna D



Conducted Spurs Average, 5530 MHz, HT/VHT80 Beam Forming, M16 to M23, M0.3 to M9.3







Antenna B

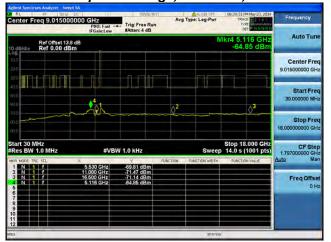


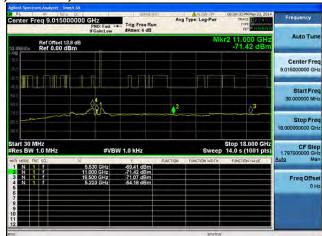
Antenna C

Antenna D



Conducted Spurs Average, 5530 MHz, HT/VHT80 STBC, M0 to M7, M0.1 to M9.1

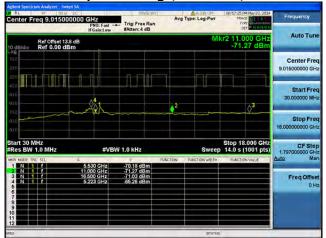


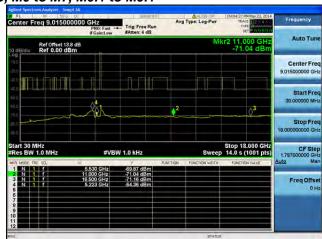


Antenna A Antenna B



Conducted Spurs Average, 5530 MHz, HT/VHT80 STBC, M0 to M7, M0.1 to M9.1





Antenna B

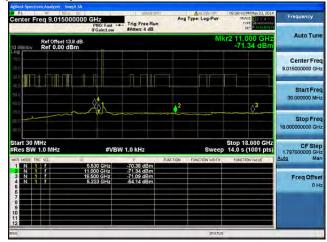


Antenna C



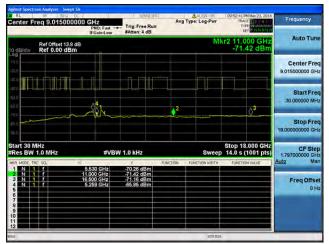
Conducted Spurs Average, 5530 MHz, HT/VHT80 STBC, M0 to M7, M0.1 to M9.1







Antenna B



Antenna C

Antenna D

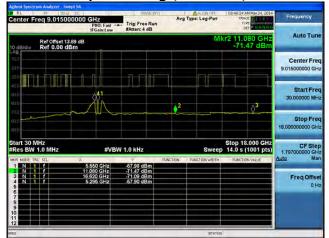




Antenna A

Page No: 324 of 810

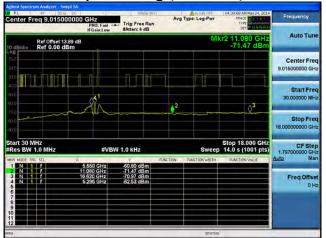


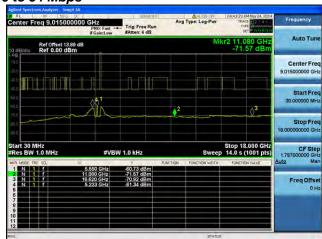




Antenna A Antenna B





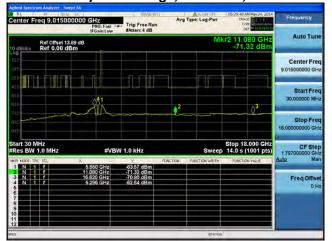


Antenna B

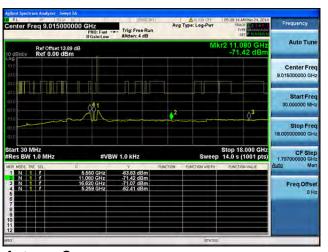


Antenna C









Antenna B

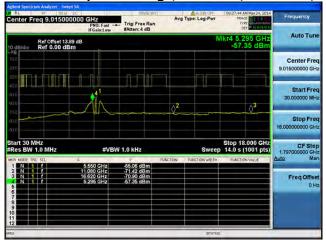


Antenna C

Antenna D



Conducted Spurs Average, 5550 MHz, HT/VHT40, M0 to M7, M0.1 to M9.1



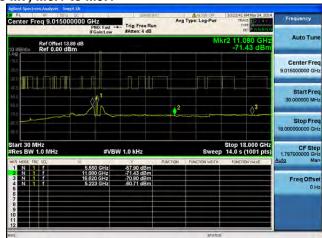
Antenna A

Page No: 328 of 810



Conducted Spurs Average, 5550 MHz, HT/VHT40, M0 to M7, M0.1 to M9.1

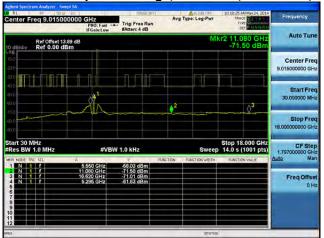


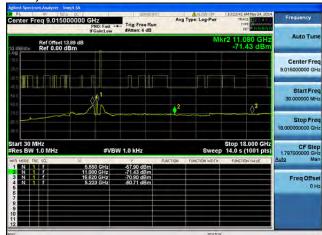


Antenna A Antenna B



Conducted Spurs Average, 5550 MHz, HT/VHT40, M8 to M15, M0.2 to M9.2

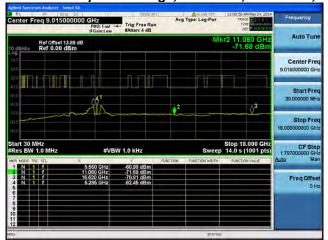


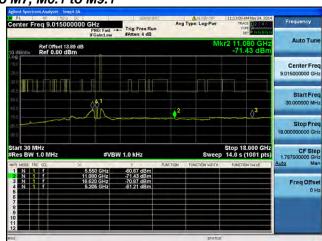


Antenna A Antenna B



Conducted Spurs Average, 5550 MHz, HT/VHT40, M0 to M7, M0.1 to M9.1





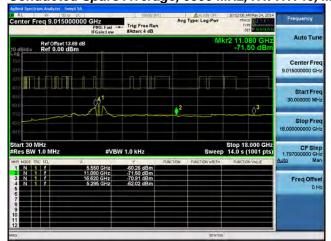
Antenna B

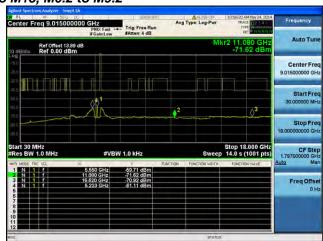


Antenna C



Conducted Spurs Average, 5550 MHz, HT/VHT40, M8 to M15, M0.2 to M9.2





Antenna B

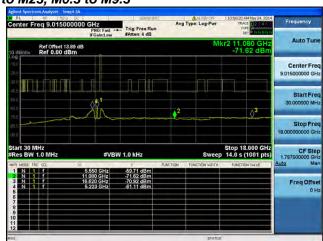


Antenna C



Conducted Spurs Average, 5550 MHz, HT/VHT40, M16 to M23, M0.3 to M9.3





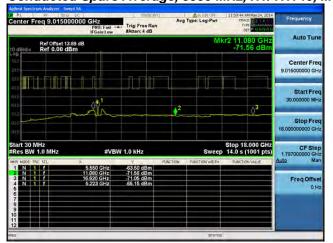
Antenna B



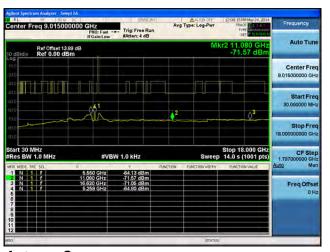
Antenna C



Conducted Spurs Average, 5550 MHz, HT/VHT40, M0 to M7, M0.1 to M9.1







Antenna B



Antenna C

Antenna D



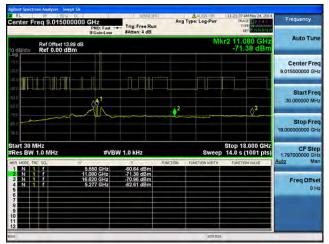
Conducted Spurs Average, 5550 MHz, HT/VHT40, M8 to M15, M0.2 to M9.2



| April | Specimen Analyses | Supple |



Antenna B

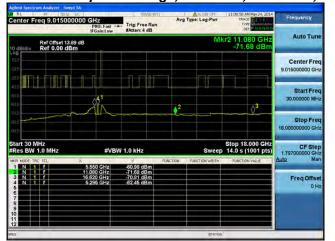


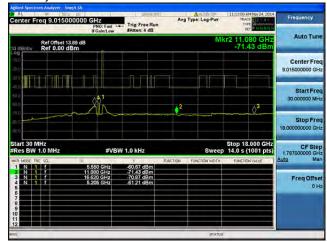
Antenna C

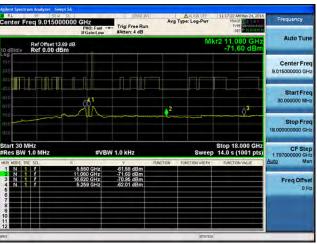
Antenna D



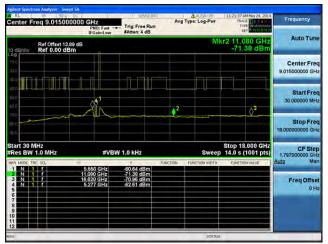
Conducted Spurs Average, 5550 MHz, HT/VHT40, M16 to M23, M0.3 to M9.3







Antenna B

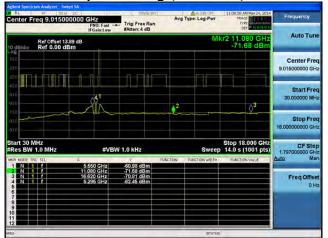


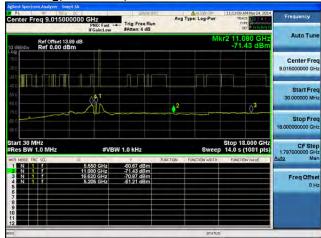
Antenna C

Antenna D



Conducted Spurs Average, 5550 MHz, HT/VHT40 Beam Forming, M0 to M7, M0.1 to M9.1

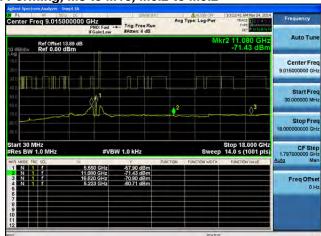






Conducted Spurs Average, 5550 MHz, HT/VHT40 Beam Forming, M8 to M15, M0.2 to M9.2

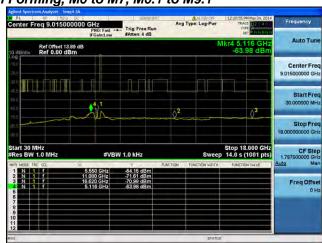






Conducted Spurs Average, 5550 MHz, HT/VHT40 Beam Forming, M0 to M7, M0.1 to M9.1





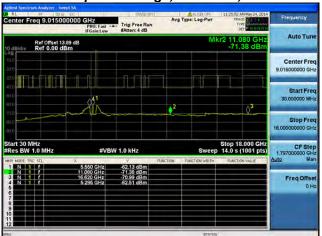
Antenna B



Antenna C



Conducted Spurs Average, 5550 MHz, HT/VHT40 Beam Forming, M8 to M15, M0.2 to M9.2





Antenna B

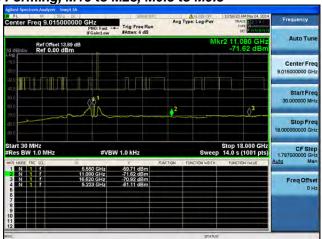


Antenna C



Conducted Spurs Average, 5550 MHz, HT/VHT40 Beam Forming, M16 to M23, M0.3 to M9.3





Antenna B

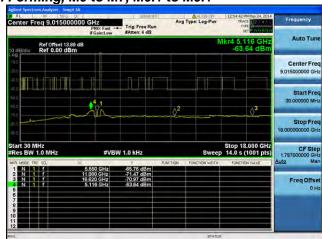


Antenna C



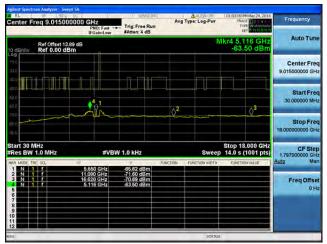
Conducted Spurs Average, 5550 MHz, HT/VHT40 Beam Forming, M0 to M7, M0.1 to M9.1







Antenna B

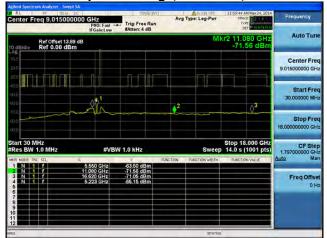


Antenna C

Antenna D



Conducted Spurs Average, 5550 MHz, HT/VHT40 Beam Forming, M8 to M15, M0.2 to M9.2







Antenna B

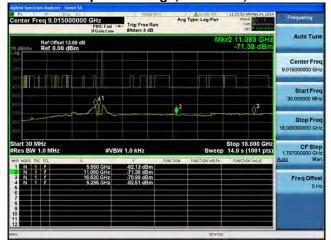


Antenna C

Antenna D



Conducted Spurs Average, 5550 MHz, HT/VHT40 Beam Forming, M16 to M23, M0.3 to M9.3







Antenna B



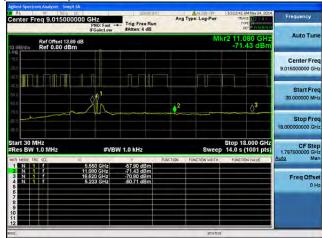
Antenna C

Antenna D



Conducted Spurs Average, 5550 MHz, HT/VHT40 STBC, M0 to M7, M0.1 to M9.1

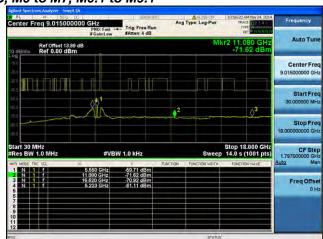






Conducted Spurs Average, 5550 MHz, HT/VHT40 STBC, M0 to M7, M0.1 to M9.1





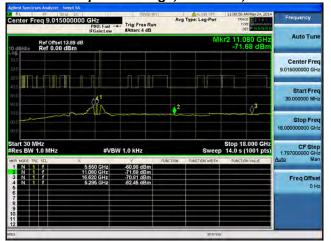
Antenna B

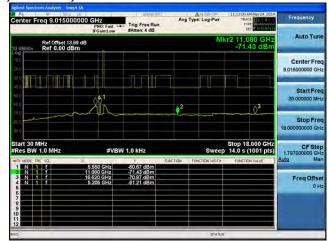


Antenna C



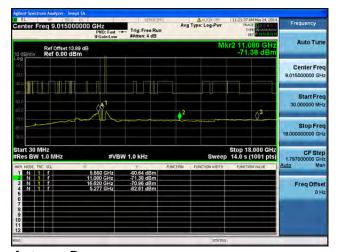
Conducted Spurs Average, 5550 MHz, HT/VHT40 STBC, M0 to M7, M0.1 to M9.1







Antenna B



Antenna C

Antenna D

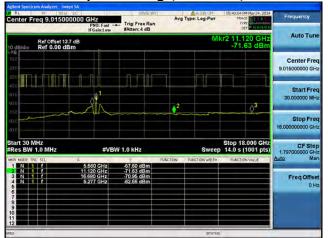


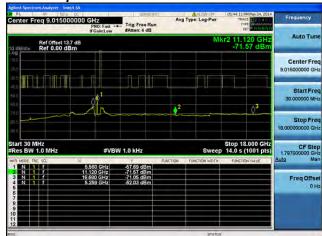


Antenna A

Page No: 348 of 810

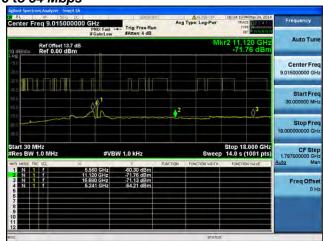












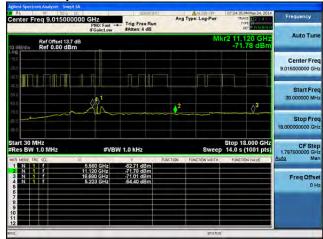
Antenna B



Antenna C









Antenna B



Antenna C

Antenna D

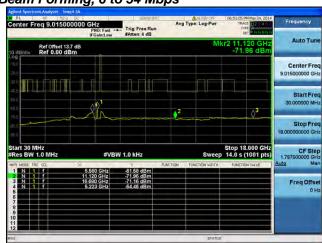












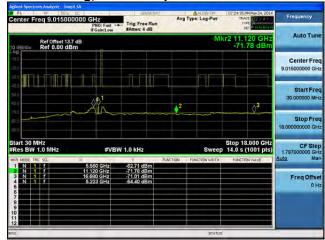
Antenna B



Antenna C

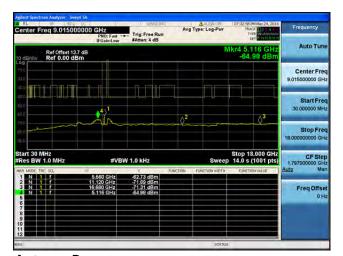








Antenna B

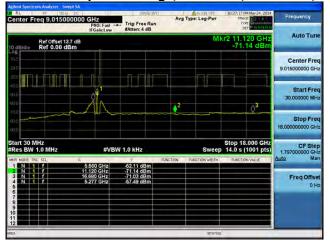


Antenna C

Antenna D



Conducted Spurs Average, 5560 MHz, HT/VHT20, M0 to M7, M0.1 to M9.1



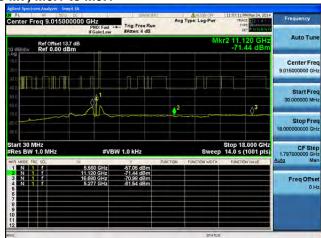
Antenna A

Page No: 355 of 810



Conducted Spurs Average, 5560 MHz, HT/VHT20, M0 to M7, M0.1 to M9.1

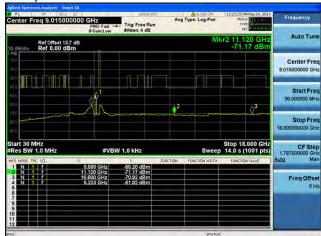






Conducted Spurs Average, 5560 MHz, HT/VHT20, M8 to M15, M0.2 to M9.2

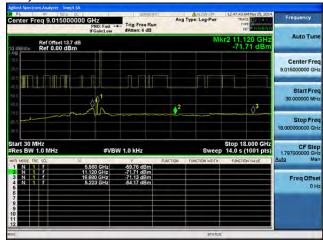






Conducted Spurs Average, 5560 MHz, HT/VHT20, M0 to M7, M0.1 to M9.1





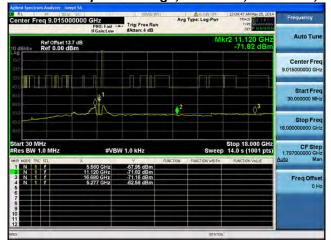
Antenna B

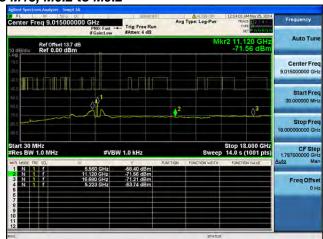


Antenna C



Conducted Spurs Average, 5560 MHz, HT/VHT20, M8 to M15, M0.2 to M9.2





Antenna B

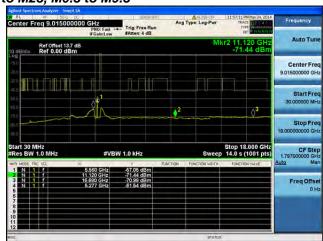


Antenna C



Conducted Spurs Average, 5560 MHz, HT/VHT20, M16 to M23, M0.3 to M9.3





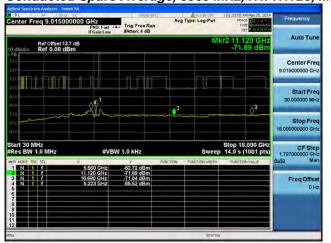
Antenna B



Antenna C



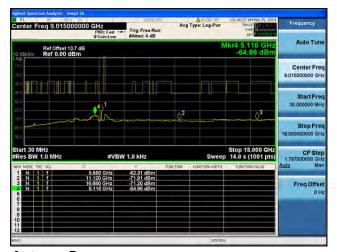
Conducted Spurs Average, 5560 MHz, HT/VHT20, M0 to M7, M0.1 to M9.1







Antenna B



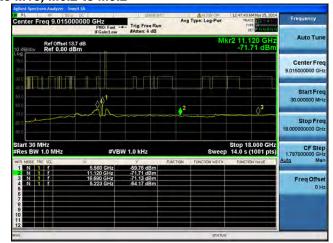
Antenna C

Antenna D



Conducted Spurs Average, 5560 MHz, HT/VHT20, M8 to M15, M0.2 to M9.2







Antenna B

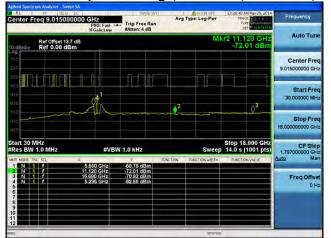


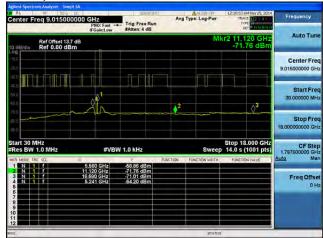
Antenna C

Antenna D



Conducted Spurs Average, 5560 MHz, HT/VHT20, M16 to M23, M0.3 to M9.3







Antenna B

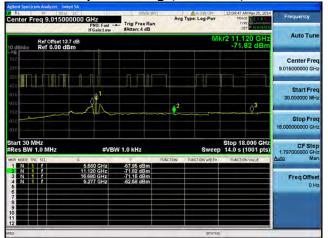


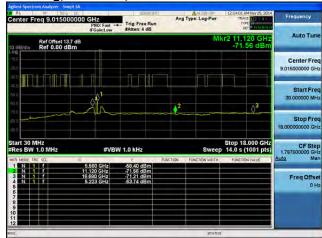
Antenna C

Antenna D



Conducted Spurs Average, 5560 MHz, HT/VHT20 Beam Forming, M0 to M7, M0.1 to M9.1

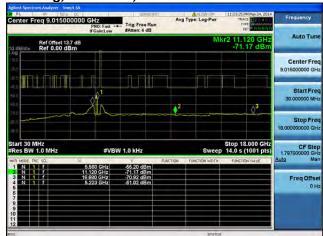






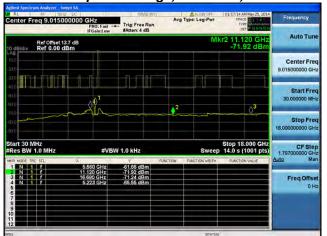
Conducted Spurs Average, 5560 MHz, HT/VHT20 Beam Forming, M8 to M15, M0.2 to M9.2

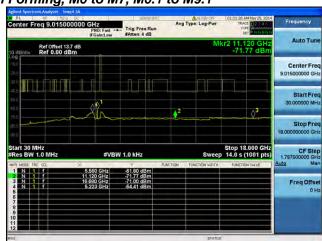






Conducted Spurs Average, 5560 MHz, HT/VHT20 Beam Forming, M0 to M7, M0.1 to M9.1





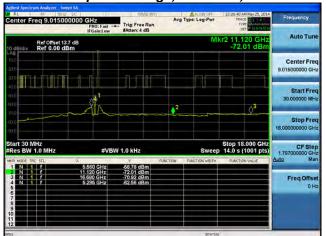
Antenna B

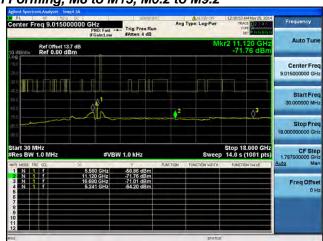


Antenna C



Conducted Spurs Average, 5560 MHz, HT/VHT20 Beam Forming, M8 to M15, M0.2 to M9.2





Antenna B

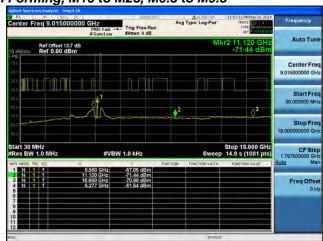


Antenna C



Conducted Spurs Average, 5560 MHz, HT/VHT20 Beam Forming, M16 to M23, M0.3 to M9.3





Antenna B



Antenna C



Conducted Spurs Average, 5560 MHz, HT/VHT20 Beam Forming, M0 to M7, M0.1 to M9.1







Antenna B



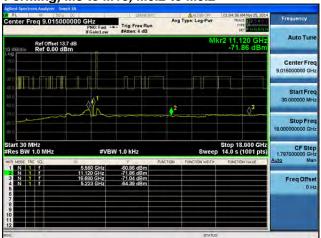
Antenna C

Antenna D



Conducted Spurs Average, 5560 MHz, HT/VHT20 Beam Forming, M8 to M15, M0.2 to M9.2







Antenna B

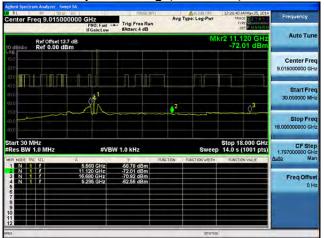


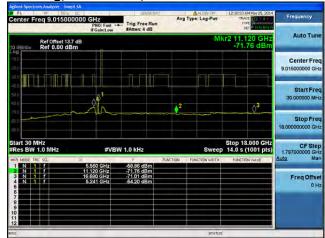
Antenna C

Antenna D



Conducted Spurs Average, 5560 MHz, HT/VHT20 Beam Forming, M16 to M23, M0.3 to M9.3







Antenna B

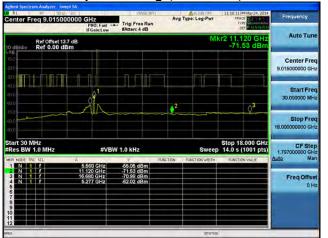


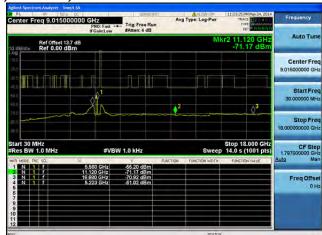
Antenna C

Antenna D



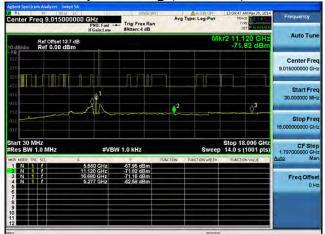
Conducted Spurs Average, 5560 MHz, HT/VHT20 STBC, M0 to M7, M0.1 to M9.1

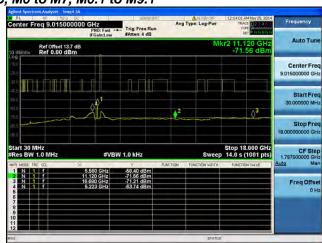






Conducted Spurs Average, 5560 MHz, HT/VHT20 STBC, M0 to M7, M0.1 to M9.1





Antenna B



Antenna C



Conducted Spurs Average, 5560 MHz, HT/VHT20 STBC, M0 to M7, M0.1 to M9.1





Fast +- Trig: Free Run

Antenna A



Antenna B

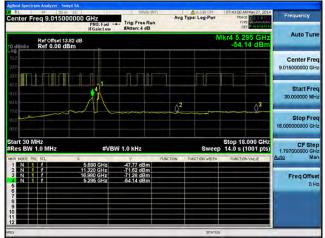
Ref Offset 13.7 dB Ref 0.00 dBm



Antenna C

Antenna D

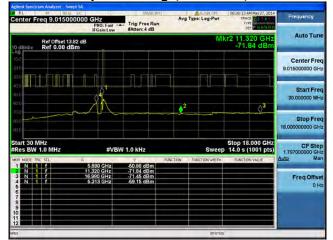


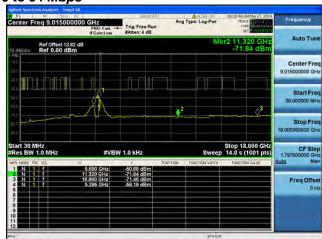


Antenna A

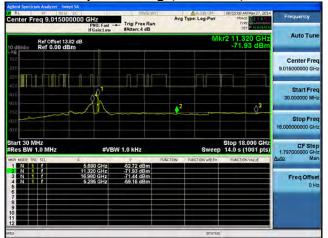
Page No: 375 of 810





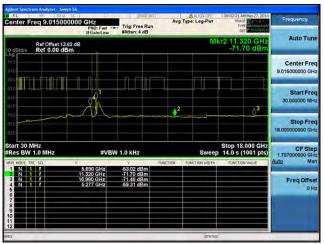






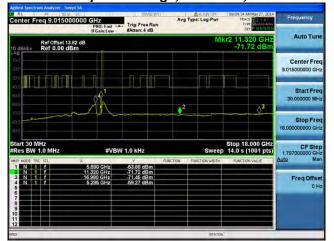


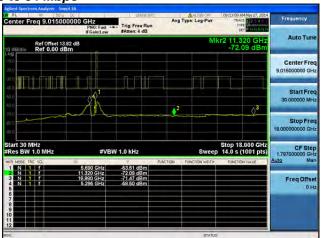
Antenna B

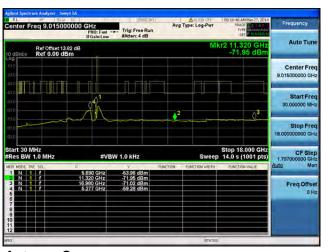


Antenna C

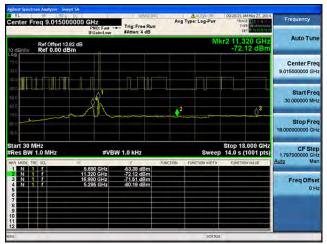








Antenna B

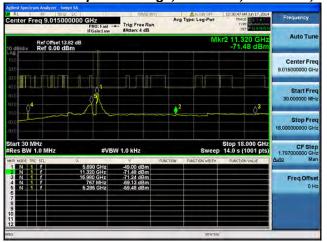


Antenna C

Antenna D



Conducted Spurs Average, 5690 MHz, HT/VHT80, M0 to M7, M0.1 to M9.1

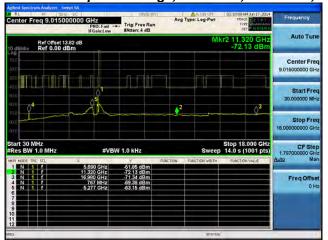


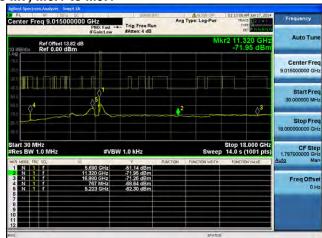
Antenna A

Page No: 379 of 810



Conducted Spurs Average, 5690 MHz, HT/VHT80, M0 to M7, M0.1 to M9.1

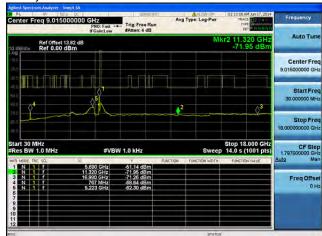






Conducted Spurs Average, 5690 MHz, HT/VHT80, M8 to M15, M0.2 to M9.2

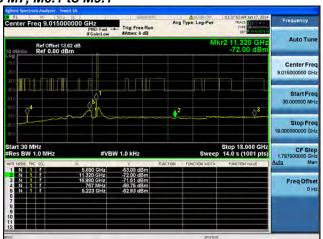




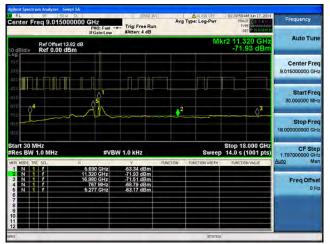


Conducted Spurs Average, 5690 MHz, HT/VHT80, M0 to M7, M0.1 to M9.1





Antenna B

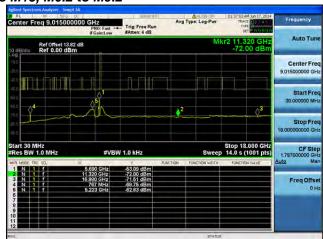


Antenna C



Conducted Spurs Average, 5690 MHz, HT/VHT80, M8 to M15, M0.2 to M9.2





Antenna B

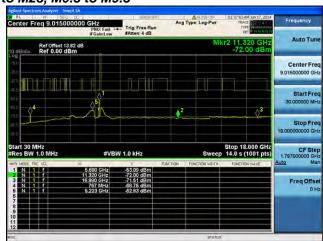


Antenna C

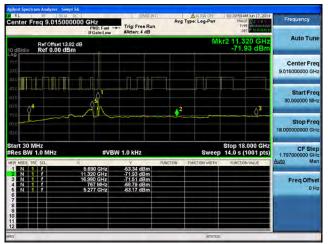


Conducted Spurs Average, 5690 MHz, HT/VHT80, M16 to M23, M0.3 to M9.3





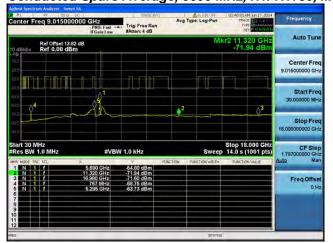
Antenna B



Antenna C



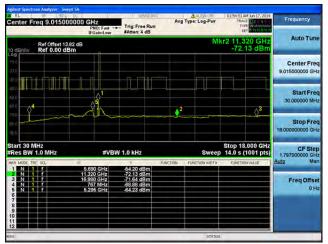
Conducted Spurs Average, 5690 MHz, HT/VHT80, M0 to M7, M0.1 to M9.1







Antenna B



Antenna C

Antenna D



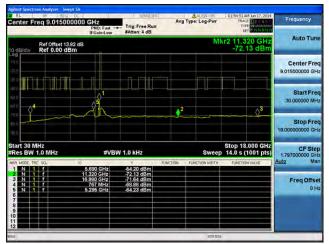
Conducted Spurs Average, 5690 MHz, HT/VHT80, M8 to M15, M0.2 to M9.2







Antenna B



Antenna C

Antenna D



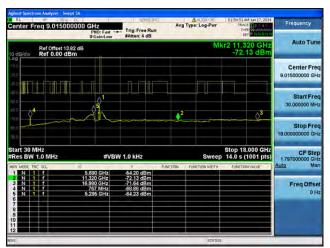
Conducted Spurs Average, 5690 MHz, HT/VHT80, M16 to M23, M0.3 to M9.3







Antenna B

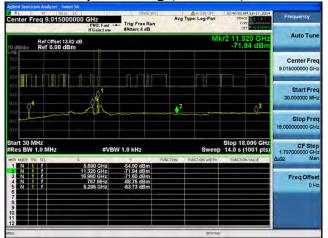


Antenna C

Antenna D



Conducted Spurs Average, 5690 MHz, HT/VHT80 Beam Forming, M0 to M7, M0.1 to M9.1

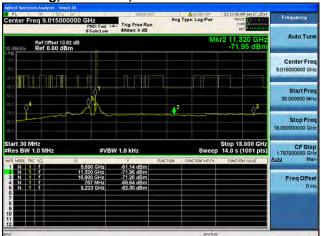






Conducted Spurs Average, 5690 MHz, HT/VHT80 Beam Forming, M8 to M15, M0.2 to M9.2







Conducted Spurs Average, 5690 MHz, HT/VHT80 Beam Forming, M0 to M7, M0.1 to M9.1





Antenna B



Antenna C



Conducted Spurs Average, 5690 MHz, HT/VHT80 Beam Forming, M8 to M15, M0.2 to M9.2





Antenna B

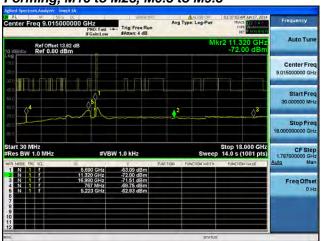


Antenna C



Conducted Spurs Average, 5690 MHz, HT/VHT80 Beam Forming, M16 to M23, M0.3 to M9.3





Antenna B



Antenna C



Conducted Spurs Average, 5690 MHz, HT/VHT80 Beam Forming, M0 to M7, M0.1 to M9.1







Antenna B



Antenna C

Antenna D



Conducted Spurs Average, 5690 MHz, HT/VHT80 Beam Forming, M8 to M15, M0.2 to M9.2







Antenna B



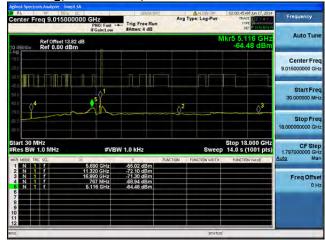
Antenna C

Antenna D



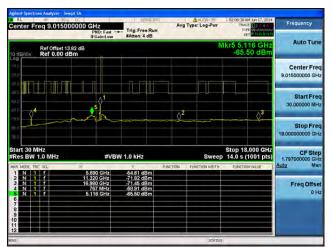
Conducted Spurs Average, 5690 MHz, HT/VHT80 Beam Forming, M16 to M23, M0.3 to M9.3







Antenna B

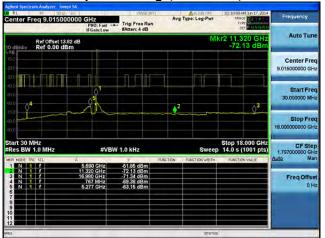


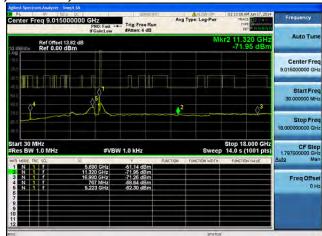
Antenna C

Antenna D



Conducted Spurs Average, 5690 MHz, HT/VHT80 STBC, M0 to M7, M0.1 to M9.1

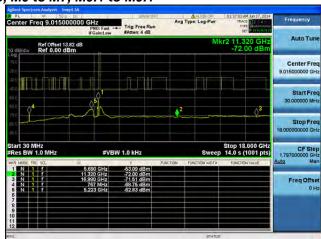






Conducted Spurs Average, 5690 MHz, HT/VHT80 STBC, M0 to M7, M0.1 to M9.1





Antenna B



Antenna C



Conducted Spurs Average, 5690 MHz, HT/VHT80 STBC, M0 to M7, M0.1 to M9.1







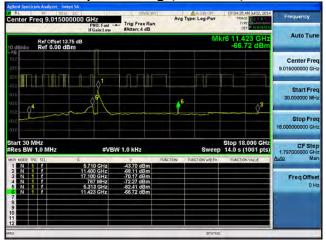
Antenna B



Antenna C

Antenna D

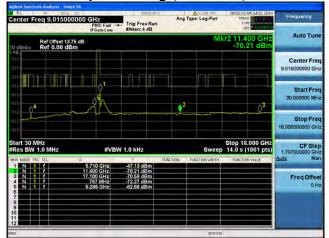


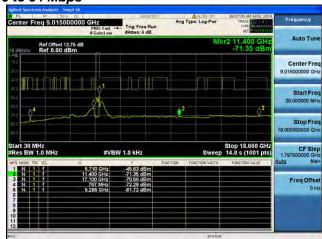


Antenna A

Page No: 399 of 810







Antenna A Antenna B

Page No: 400 of 810