



Title: Conducted Measurement Setup






Title: 26dB BW Setup






Title: Conducted Test Setup





Title: Conducted Test Setup





Title: Conducted Test Setup





Title: 2.4GHz 10dBi Yagi Antenna



Physical Test arrangement Photograph:

Title: 2.4GHz 9dBi Patch Antenna



Physical Test arrangement Photograph:

Title: 2.4GHz 5.2dBi Omnidirectional Antenna





Title: 1-18GHz Radiated Setup, 2.4GHz, 10dBi Yagi Antenna



Physical Test arrangement Photograph:

Title: 1-18GHz Radiated Setup, 2.4GHz 9dBi Patch Antenna




Title: 1-18GHz Radiated Setup, 2.4GHz 5.2dBi Omnidirectional Antenna






Title: 18-40GHz Radiated, 2.4GHz 10dBi Yagi Antenna






Title: Conducted Test Setup






Title: Conducted Test Setup






Title: Conducted Test Setup





Title: Conducted Test Setup





Title: Conducted Test Setup



Physical Test arrangement Photograph:

Title: 5GHz 9.5dBi Patch Antenna

Title: 5GHz 6.0 dBi Omnidirectional Antenna



Physical Test arrangement Photograph:

| Cite Strict
| Cit



Title: 1-18GHz Radiated, 5GHz 9.5dBi Patch Antenna



Title: 1-18GHz Radiated, 5GHz 6dBi Omnidirectional Antenna



Title: 18-40GHz Radiated, 5GHz 9.5dBi Patch Antenna





Title: Colocation Tests with 2.4GHz 10dBi Yagin and 5GHz 9.5dBi Patch Antennas





Title: 30MHz-1GHz Radiated Emissions





Title: AC Mains Conducted Emissions