

**EMI Test Setup Photos** 

FCC ID: L6ARCV70UW IC: 2503A-RCV70UW Model: RCV71UW & RCV72UW

#### RF Conducted Emission Test-Setup Photos

RF Conducted Bluetooth Setup



RF Conducted Wi-Fi Setup





**EMI Test Setup Photos** 

FCC ID: L6ARCV70UW IC: 2503A-RCV70UW Model: RCV71UW & RCV72UW

#### RF Conducted Emission Test-Setup Photos cont'd

RF Conducted GSM/UMTS Setup



# Test report no.: 1-2031-01-14\_10\_ANNEX\_B




## Annex B: Photographs of the EUT and test set-up

Photo 1: setup of conducted Emission on AC



Photo 2: setup of radiated Emission < 1 GHz (set. 2)



2010-03-26 Page 1 of 17

Annex to Test report no.: 1-2031-01-06/10




# 4 Photographs of the Test Set-up

Photo documentation

Photo 1:



Photo 2:



2010-03-26 Page 7 of 14


### Test report no.: 1-2031-01-14\_10\_ANNEX\_B



Photo 7: wiring of the setup of radiated Emission (set. 3)



Photo 8: setup of radiated Emission < 1 GHz (set. 4)



2010-03-26 Page 4 of 17