
SECTION 3 PHOTOGRAPHS

PHOTOS OF THE TESTED EUT

The following photos are attached:

- Transmitter Board Top, Mounted on Test Board Transmitter Board Top, RF Shields On Photo 1.
- Photo 2.
- Photo 3. Transmitter Board Bottom
- Transmitter Board Top, RF Shields Removed Photo 4.






Photo 2. Transmitter Board, RF Shields On

Photo 3. Transmitter Board Bottom






Photo 4. Transmitter Board Top, RF Shields Removed