
## SECTION 3 PHOTOGRAPHS

## PHOTOS OF THE TESTED EUT

The following photos are attached:


- Photo 1.
- Transmitter Board Top Transmitter Board Bottom Photo 2.
- Photo 3. Transmitter Board Top, RF Shields Removed

## Photo 1. Transmitter Board Top



1611-1618 Transmitter Portion

GPS Receiver Portion



## Photo 2. Transmitter Board, Bottom




Photo 3. Transmitter Board RF Shields Removed