

CENTRE OF TESTING SERVICE INTERNATIONAL

OPERATE ACCORDING TO ISO/IEC 17025

FCC ID TEST REPORT

TEST REPORT NUMBER: CGZ3150210-00173-EF



CENTRE OF TESTING SERVICE CO., LTD.

A101, No.65, Zhuji Highway, Tianhe District, Guangzhou, China





TEST REPORT For FCC ID 47 CFR PART 15 OCT, 2014 Report Reference No. CGZ3150210-00173-EF Date of issue...... 12 February 2015 Testing Laboratory NameCENTRE OF TESTING SERVICE CO., LTD. Testing location/ procedureFull application of Harmonised standards ■ Partial application of Harmonised standards □ Other standard testing method Applicant's name...... Capital Prospect Ltd. Test specification Test Report Form No. CTSEMC-1.0 TRF Originator......CENTRE OF TESTING SERVICE CO., LTD. Master TRF...... Dated 2009-01 CENTRE OF TESTING SERVICE CO., LTD. All rights reserved. This publication may be reproduced in whole or in part for non-commercial purposes as long as the CENTRE OF TESTING SERVICE CO., LTD is acknowledged as copyright owner and source of the material. CENTRE OF TESTING SERVICE CO., LTD takes no responsibility for and will not assume liability for damages resulting from the reader's interpretation of the reproduced material due to its placement and context. Test item description: Plug-in Remote Control Trade Mark Skylink Manufacturer...... Capital Prospect Ltd.

Compiled by: Supervised by:

Duke yang / Technique principal

Vincent yao / Manager

Approved by:

Copyright of this report is owned by Centre of Testing Service and may not be reproduced other than in full except with the written approval of the issuing Company.

CENTRE OF TESTING SERVICE CO., LTD.

Kate zhang / Fileadministrators

A101, No.65, Zhuji Highway, Tianhe District, Guangzhou, China

Model/Type reference...... PA-318

ResultPASSED

Tel: +86-20-85543113 (32 lines) Complaint line: +86-20-85533471 Fax: +86-20-38780406 E-mail: cts@cts-lab.com.cn

See Reverse For Terms And Conditions of Service

Report No.: CGZ3150210-00173-EF





FCCID-TEST REPORT

Test Report No.: CGZ3150210-00173-EF

Type / Model	PA-318
EUT	Plug-in Remote Control
Applicant	Capital Prospect Ltd.
Address	1303, Blk B, Veristrong Ind center, 36 Apuiwan Street, Fotan, HK
Telephone	+852-2602-1318
Fax	+852-2602-4684
Contact	Joe Ng
Manufacturer	Capital Prospect Ltd.
Address	1303, Blk B, Veristrong Ind center, 36 Apuiwan Street, Fotan, HK
Telephone	+852-2602-1318
Fax	+852-2602-4684
Contact	Joe Ng
Factory	Capital Prospect Ltd.
Address	1303, Blk B, Veristrong Ind center, 36 Apuiwan Street, Fotan, HK
Telephone	+852-2602-1318
Fax	+852-2602-4684
Contact	Joe Ng

The test report merely corresponds to the test sample.

It is not permitted to copy extracts of these test result without the written permission of the test laboratory.

Copyright of this report is owned by Centre of Testing Service and may not be reproduced other than in full except with the written approval of the issuing Company.

CENTRE OF TESTING SERVICE CO., LTD.

A101, No.65, Zhuji Highway, Tianhe District, Guangzhou, China

Tel: +86-20-85543113 (32 lines) Complaint line: +86-20-85533471 Fax: +86-20-38780406 E-mail: cts@cts-lab.com.cn





TABLE OF CONTENTS

Description	Page
1. TEST STANDARDS	5
1. TEST STANDARDS	
2. SUMMARY	5
	_
2.1 GENERAL REMARKS	
2.2 FINAL ASSESSMENT	
3. EQUIPMENT UNDER TEST	6
3.1 Power supply system utilised	6
3.2 SHORT DESCRIPTION OF THE EQUIPMENT UNDER TEST (EUT)	
3.3 EUT OPERATION MODE	
3.4 EUT CONFIGURATION	
4. TEST ENVIRONMENT	8
4.1 Address of the test laboratory	
4.2 Test facility	
4.3 ENVIRONMENTAL CONDITIONS	
4.4 DEFINITIONS OF SYMBOLS USED IN THIS TEST REPORT	
4.5 STATEMENT OF THE MEASUREMENT UNCERTAINTY	
4.6 MEASUREMENT UNCERTAINTY	
5. Summary of standards and results	9
5.1.DESCRIPTION OF STANDARDS AND RESULTS	9
6. Power Line Conducted Emission Test	10
6.1.1 DESCRIPTION OF THE TEST LOCATION	10
6.1.2Test Equipment	10
6.2.1 BLOCK DIAGRAM OF TEST SETUP	
6.2.2 DESCRIPTION OF THE TEST SET-UP	
6.2.3 LIMITS OF DISTURBANCE (CLASS B)	
6.2.4 Power Line Conducted Emission Test Results	11
7. Radiated disturbance (electric field)	14
7.1.Test Equipment	
7.2.BLOCK DIAGRAM OF TEST SETUP	
7.3.RADIATED EMISSION LIMIT STANDARD: FCC 109	
7.4.Test Procedure	
7.5.RADIATED EMISSION TEST RESULTS	15
8. TEST PHOTOGRAPHS	20

Copyright of this report is owned by Centre of Testing Service and may not be reproduced other than in full except with the written approval of the issuing Company.

CENTRE OF TESTING SERVICE CO., LTD.

A101, No.65, Zhuji Highway, Tianhe District, Guangzhou, China

Tel: +86-20-85543113 (32 lines) Complaint line: +86-20-85533471 Fax: +86-20-38780406 E-mail: cts@cts-lab.com.cn

CENTRE OF TESTING SERVICE



CT5

8.1. PHOTOS OF RX RADIATED EMISSION TEST (IN ANECHOIC CHAMBER)	
9. External and Internal Photos of the EUT	21

10. Manufacturer/ Approval holder Declaration24

Copyright of this report is owned by Centre of Testing Service and may not be reproduced other than in full except with the written approval of the issuing Company.

CENTRE OF TESTING SERVICE CO., LTD.

A101, No.65, Zhuji Highway, Tianhe District, Guangzhou, China

Tel: +86-20-85543113 (32 lines) Complaint line: +86-20-85533471 Fax: +86-20-38780406 E-mail: cts@cts-lab.com.cn





1. TEST STANDARDS

The tests were performed according to following standards:

- ■47 CFR PART 15 OCT, 2014
- ANSI C63.4-2009

2. SUMMARY

2.1 GENERAL REMARKS

Date of receipt of test sample	10 February 2015	
Testing commenced on	10~11 February 2015	
Testing concluded on	12 February 2015	

2.2 FINAL ASSESSMENT

The FCC requirements pertaining to the technical standards and tested operation modes are

alti	lle	d
	alti	ulfille

□ - **not** fulfilled.

The equipment under test

- fulfils the FCC requirements cited on page 1.
- **does not** fulfil the FCC requirements cited on page 1.

Copyright of this report is owned by Centre of Testing Service and may not be reproduced other than in full except with the written approval of the issuing Company.

CENTRE OF TESTING SERVICE CO., LTD.

A101, No.65, Zhuji Highway, Tianhe District, Guangzhou, China

Tel: +86-20-85543113 (32 lines) Complaint line: +86-20-85533471 Fax: +86-20-38780406 E-mail: cts@cts-lab.com.cn

CENTRE OF TESTING SERVICE





3. EQUIPMENT UNDER TEST

3.1 Power supply system utilised

Power supply voltage : ■ AC 120V/60Hz

☐ Other

3.2 Short description of the Equipment under Test (EUT)

Number of tested samples: 1

Serial number: Prototype EUT type: Receiver

3.3 EUT operation mode

The equipment under test was operated during the measurement under the following conditions: For Radiation emission:

■ -RX

Operation mode 1: RX

Note: X position of EUT is the worst case, so only these test results be recorded in the test report.

Copyright of this report is owned by Centre of Testing Service and may not be reproduced other than in full except with the written approval of the issuing Company.

CENTRE OF TESTING SERVICE CO., LTD.

A101, No.65, Zhuji Highway, Tianhe District, Guangzhou, China

Tel: +86-20-85543113 (32 lines) Fax: +86-20-38780406 Complaint line: +86-20-85533471 Fax: +86-20-38780406 E-mail: cts@cts-lab.com.cn

See Reverse For Terms And Conditions of Service

Report No.: CGZ3150210-00173-EF Page 6 of 24

CENTRE OF TESTING SERVICE





3.4 EUT configuration

3.4.1. Description of configuration (EUT)

Description	:	Plug-in Remote Control
Model Number	:	PA-318
Operation frequency	:	318.0MHz
Radio Technology	:	ASK
Modulation Technology	:	ASK modulation
Antenna	:	External Antenna

3.4.2. Tested Supporting System Details

3.4.1.Signal Generator

M/N :	SML03
S/N :	102986
Manufacturer :	R&S
FCC :	1

Copyright of this report is owned by Centre of Testing Service and may not be reproduced other than in full except with the written approval of the issuing Company.

CENTRE OF TESTING SERVICE CO., LTD.

A101, No.65, Zhuji Highway, Tianhe District, Guangzhou, China

Tel: +86-20-85543113 (32 lines) Complaint line: +86-20-85533471 Fax: +86-20-38780406 E-mail: cts@cts-lab.com.cn

See Reverse For Terms And Conditions of Service

Report No.: CGZ3150210-00173-EF Page 7 of 24





4. TEST ENVIRONMENT

4.1 Address of the test laboratory

A101, No.65, Zhuji Highway, Tianhe District, Guangzhou, China

Tel: +86-20-85543113 (32 lines) Fax: +86-20-38780406

4.2 Test facility

The test facility is recognized, certified, or accredited by the following organizations:

CNAS-Lab Code: L3394

CENTRE OF TESTING SERVICE CO., LTD has been assessed and proved to be in compliance with CNAS-CL01: 2006 Accreditation Criteria for Testing and Calibration Laboratories (identical to ISO/IEC 17025: 2005 General Requirements) for the Competence of Testing and Calibration Laboratories.

IC-Registration No.: 8374A

The 3m Alternate Test Site of CENTRE OF TESTING SERVICE CO., LTD has been registered by Certification and Engineering Bureau of Industry Canada for the performance of radiated measurements with Registration No. 8374A on May 22, 2014.

FCC-Registration No.: 971995

CENTRE OF TESTING SERVICE CO., LTD, EMC Laboratory has been registered and fully described in a report filed with the FCC (Federal Communications Commission). The acceptance letter from the FCC is maintained in our files. Registration No.791995, July 13,2012.

4.3 Environmental conditions

During the measurement the environmental conditions were within the listed ranges:

Temperature:	15~35 ° C
Humidity:	25~75 %
Atmospheric pressure:	86~106 kPa

4.4 Definitions of symbols used in this test report

- - The black square indicates that the listed condition, standard or equipment is applicable for this report.
- ☐ The empty square indicates that the listed condition, standard or equipment is **not** applicable for this report.

4.5 Statement of the measurement uncertainty

The data and results referenced in this document are true and accurate. The reader is cautioned that there may be errors within the calibration limits of the equipment and facilities. The measurement uncertainty was calculated for all measurements listed in this test report acc. to CISPR 16 - 4 "Specification for radio disturbance and immunity measuring apparatus and methods – Part 4: Uncertainty in EMC Measurements" and is documented in the CTS quality system acc. to DIN EN ISO/IEC 17025. Furthermore, component and process variability of devices similar to that tested may result in additional deviation. The manufacturer has the sole responsibility of continued compliance of the device.

Copyright of this report is owned by Centre of Testing Service and may not be reproduced other than in full except with the written approval of the issuing Company.

CENTRE OF TESTING SERVICE CO., LTD.

A101, No.65, Zhuji Highway, Tianhe District, Guangzhou, China

Tel: +86-20-85543113 (32 lines) Fax: +86-20-38780406 Complaint line: +86-20-85533471 E-mail: cts@cts-lab.com.cn

See Reverse For Terms And Conditions of Service

Report No.: CGZ3150210-00173-EF Page 8 of 24





4.6 Measurement Uncertainty

Test Item	Frequency Range	Uncertainty	Note
Conduction disturbance	150kHz~30MHz	±1.22dB	(1)
Power disturbance	30MHz~300MHz	±1.38dB	(1)
D :: :: (0)	30MHz~300MHz	±3.14dB	(1)
Radiation emission (3m)	300MHz~1000MHz	±3.18dB	(1)
	1GHz~18GHz	±3.54dB	(1)

^{(1).} This uncertainty represents an expanded uncertainty expressed at approximately the 95% confidence level using a coverage factor of k=2.

5. Summary of standards and results

5.1. Description of Standards and Results

The EUT have been tested according to the applicable standards as referenced below.

EMISSION				
Description of Test Item	Standard	Results		
Conducted Emission Test	ANSI C63.4-2009 FCC Part 15 B: 15.107	PASSED		
Radiated Emission Test	ANSI C63.4-2009 FCC Part 15 B: 109	PASSED		
N/A is an abbreviation for Not Applicable.				

Copyright of this report is owned by Centre of Testing Service and may not be reproduced other than in full except with the written approval of the issuing Company.

CENTRE OF TESTING SERVICE CO., LTD.

A101, No.65, Zhuji Highway, Tianhe District, Guangzhou, China

Tel: +86-20-85543113 (32 lines) Complaint line: +86-20-85533471 Fax: +86-20-38780406 E-mail: cts@cts-lab.com.cn

See Reverse For Terms And Conditions of Service

Report No.: CGZ3150210-00173-EF Page 9 of 24





6. Power Line Conducted Emission Test

6.1.1 Description of the test location

Test location : Shielding Room

6.1.2Test Equipment

Conduc	Conducted Disturbance					
Item	Test Equipment	Manufacturer	Model No.	Serial No.	Last Cal.	
1	EMI Test Receiver	ROHDE & SCHWARZ	ESHS10	842884/012	2014/11	
2	Artificial Mains	ROHDE & SCHWARZ	ESH3-Z5	832479/025	2014/11	
3	Artificial Mains	ROHDE & SCHWARZ	ESH3-Z5	832479/026	2014/11	
4	Pulse Limiter	ROHDE & SCHWARZ	ESHSZ2	100301	2014/11	
5	EMI Test Software	ROHDE & SCHWARZ	ESK1	N/A	2014/11	

6.2.1 Block Diagram of Test Setup

EUT(RX)

SG

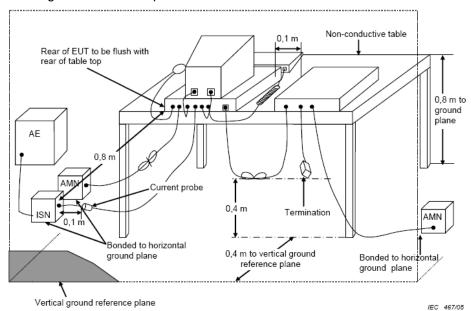
(EUT: Plug-in Remote Control)

6.2.2 Description of the test set-up

6.1.2.1 Operating Condition

The EUT is engraving during the test, and the results of the maximum emanation are recorded

6.1.2.2 Block Diagram of Test Setup



Copyright of this report is owned by Centre of Testing Service and may not be reproduced other than in full except with the written approval of the issuing Company.

CENTRE OF TESTING SERVICE CO., LTD.

A101, No.65, Zhuji Highway, Tianhe District, Guangzhou, China

Tel: +86-20-85543113 (32 lines) Complaint line: +86-20-85533471 Fax: +86-20-38780406 E-mail: cts@cts-lab.com.cn

See Reverse For Terms And Conditions of Service

Report No.: CGZ3150210-00173-EF Page 10 of 24







6.2.3 Limits of disturbance (Class B)

		Maximum RF Line Voltage	
Frequency		Quasi-Peak Level	Average Level
	,	dB(μV)	dB(μV)
150kHz	~ 500kHz	66 ~ 56*	56 ~ 46*
500kHz	~ 5MHz	56	46
5MHz	~ 30MHz	60	50

Note: (1) The tighter limit shall apply at the edge between two frequency bands.

6.2.4 Power Line Conducted Emission Test Results

Copyright of this report is owned by Centre of Testing Service and may not be reproduced other than in full except with the written approval of the issuing Company.

CENTRE OF TESTING SERVICE CO., LTD.

A101, No.65, Zhuji Highway, Tianhe District, Guangzhou, China

Tel: +86-20-85543113 (32 lines) Complaint line: +86-20-85533471 Fax: +86-20-38780406 E-mail: cts@cts-lab.com.cn

See Reverse For Terms And Conditions of Service

Report No.: CGZ3150210-00173-EF Page 11 of 24

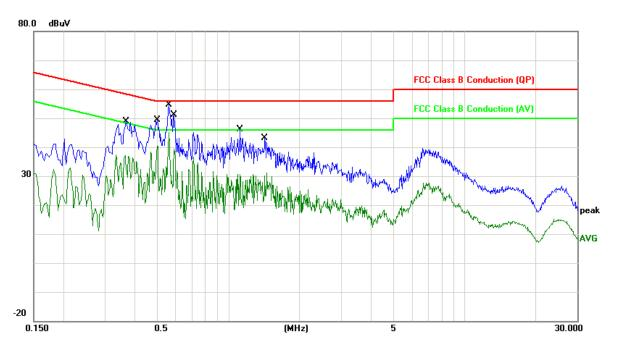
CENTRE OF TESTING SERVICE





Test point:	L	Result:	■ - passed
Frequency range:	0.15MHz~30MHz		☐ - not passed

EUT	Plug-in Remote Control			
Test Condition	Ambient Temperature: 25°C Humidity: 56%			
Test Date:	10~11 February 2015			
Operator	Duke			
MODEL NO	PA-318			



No.	Frequency	Factor	Reading	Level	Limit	Margin	Det.
	(MHz)	(dB)	(dBuV)	(dBuV/m)	(dBuV/m)	(dB)	
1	0.3700	9.81	35.52	45.33	58.50	-13.17	QP
2	0.3700	9.81	21.76	31.57	48.50	-16.93	AVG
3	0.5020	9.84	38.67	48.51	56.00	-7.49	QP
4	0.5020	9.84	29.87	39.71	46.00	-6.29	AVG
5	0.5620	9.84	43.40	53.24	56.00	-2.76	QP
6	0.5620	9.84	33.34	43.18	46.00	-2.82	AVG
7	0.5899	9.84	37.96	47.80	56.00	-8.20	QP
8	0.5899	9.84	28.04	37.88	46.00	-8.12	AVG
9	1.1220	9.83	28.38	38.21	56.00	-17.79	QP
10	1.1220	9.83	19.94	29.77	46.00	-16.23	AVG
11	1.4260	9.84	29.32	39.16	56.00	-16.84	QP
12	1.4260	9.84	19.73	29.57	46.00	-16.43	AVG
Remark:	Other frequen	icy mini ma	rgin all >6 dB	of Limit	•		

Copyright of this report is owned by Centre of Testing Service and may not be reproduced other than in full except with the written approval of the issuing Company.

CENTRE OF TESTING SERVICE CO., LTD.

A101, No.65, Zhuji Highway, Tianhe District, Guangzhou, China

Tel: +86-20-85543113 (32 lines) Complaint line: +86-20-85533471 Fax: +86-20-38780406 E-mail: cts@cts-lab.com.cn

See Reverse For Terms And Conditions of Service

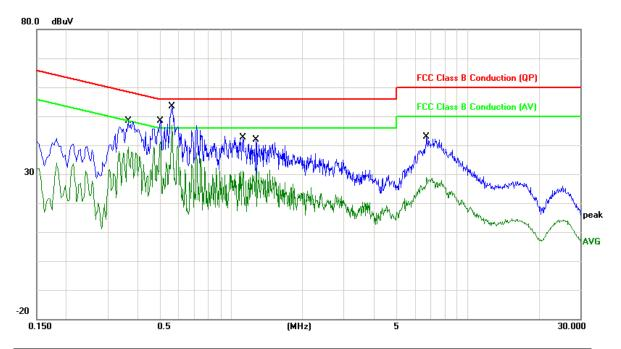
Report No.: CGZ3150210-00173-EF

CENTRE OF TESTING SERVICE









No.	Frequency (MHz)	Factor (dB)	Reading (dBuV)	Level (dBuV/m)	Limit (dBuV/m)	Margin (dB)	Det.
1	0.3660	9.81	34.94	44.75	58.59	-13.84	QP
2	0.3660	9.81	28.66	38.47	48.59	-10.12	AVG
3	0.5020	9.84	36.72	46.56	56.00	-9.44	QP
4	0.5020	9.84	31.15	40.99	46.00	-5.01	AVG
5	0.5620	9.84	41.78	51.62	56.00	-4.38	QP
6	0.5620	9.84	33.58	43.42	46.00	-2.58	AVG
7	1.1220	9.83	29.41	39.24	56.00	-16.76	QP
8	1.1220	9.83	20.96	30.79	46.00	-15.21	AVG
9	1.2740	9.84	29.81	39.65	56.00	-16.35	QP
10	1.2740	9.84	20.86	30.70	46.00	-15.30	AVG
11	6.6980	9.89	27.31	37.20	60.00	-22.80	QP
12	6.6980	9.89	18.02	27.91	50.00	-22.09	AVG
Remark:	Other frequen	icy mini ma	rgin all >6 dB o	of Limit			

Copyright of this report is owned by Centre of Testing Service and may not be reproduced other than in full except with the written approval of the issuing Company.

CENTRE OF TESTING SERVICE CO., LTD.

A101, No.65, Zhuji Highway, Tianhe District, Guangzhou, China

Tel: +86-20-85543113 (32 lines) Complaint line: +86-20-85533471 Fax: +86-20-38780406 E-mail: cts@cts-lab.com.cn

See Reverse For Terms And Conditions of Service

Report No.: CGZ3150210-00173-EF Page 13 of 24





7. Radiated disturbance (electric field)

7.1.Test Equipment

Radiated disturbance (electric field)							
Item	Test Equipment	Manufacturer	Model No.	Serial No.	Last Cal.		
1	EMI Test Receiver	ROHDE & SCHWARZ	ESCI	100868	2014/11		
2	Biconical Antenna	ROHDE & SCHWARZ	HK116	100221	2014/03		
3	Log per Antenna	ROHDE & SCHWARZ	HL223	100226	2014/03		
4	Log per Antenna	ROHDE & SCHWARZ	HL050	100186	2014/03		
5	Signal analyzer	ROHDE & SCHWARZ	FSIQ26	100311	2014/03		
6	Loop Antenna	A.R.A	PLA-1030/B	1030	2014/11		

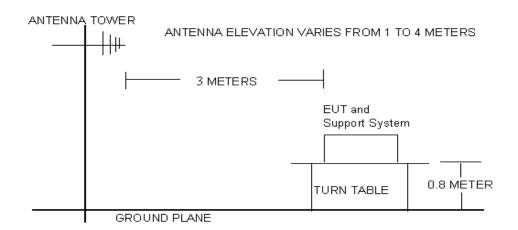
7.2.Block Diagram of Test Setup

7.2.1 Block Diagram of connection between EUT and simulators



(EUT:Plug-in Remote Control)

7.2.2 Anechoic Chamber Setup Diagram



Copyright of this report is owned by Centre of Testing Service and may not be reproduced other than in full except with the written approval of the issuing Company.

CENTRE OF TESTING SERVICE CO., LTD.

A101, No.65, Zhuji Highway, Tianhe District, Guangzhou, China

Tel: +86-20-85543113 (32 lines) Complaint line: +86-20-85533471 Fax: +86-20-38780406 E-mail: cts@cts-lab.com.cn





7.3. Radiated Emission Limit Standard: FCC 109

FR	FREQUENCY		DISTANCE	FIELD STRENGTHS LIMIT		
	MHz		Meters	μV/m	dB(μV)/m	
30	~	88	3	100	40.0	
88	~	216	3	150	43.5	
216	~	960	3	200	46.0	
960	~	1000	3	500	54.0	
Λ	Above 1000		Above 1000		Other:74.0 dB(μV)/m (Peak)	
	bove it	J00	3	54.0 dB(μV)/m (Average)		

Remark:

- (1) Emission level $dB\mu V = 20 \log Emission level \mu V/m$
- (2) The smaller limit shall apply at the cross point between two frequency bands.
- (3) Distance is the distance in meters between the measuring instrument, antenna and the closest point of any part of the device or system.

7.4.Test Procedure

Connect the EUT receiver antenna terminal to the Signal Generator power output port; Set the Signal Generator output power level to -60dBm, and turn on the output power.

The EUT and its simulators are placed on a turn table, which is 0.8 meter high above ground. The turn table can rotate 360 degrees to determine the position of the maximum emission level. The EUT is set 3 meters away from the receiving antenna, which is mounted on a antenna tower. The antenna can be moved up and down between 1 meter and 4 meters to find out the maximum emission level. Broadband antenna (calibrated bilog antenna) is used as receiving antenna. Both horizontal and vertical polarization of the antenna is set on Test. In order to find the maximum emission levels, all of the interface cables must be manipulated according to ANSI C63.4-2009 on radiated emission Test.

The frequency range from 30MHz to 1000MHz and above 1GHz. is investigated. Please see the following pages.

All measurements for radiated emissions within the restricted bands were performed using a Quasi-Peak detector with 120kHz RBW below 1GHz and a Peak and Average detector with 1MHz RBW above 1GHz,

All measurements for radiated emissions within the restricted bands were performed using a Quasi-Peak detector with 300kHz VBW below 1GHz and a Peak detector with 1MHz VBW above 1GHz, Pretest of EUT, final, select the worst case test and record the test results in the report.

The test modes is tested in Anechoic Chamber and all the scanning waveforms are reported on section 7.5

7.5.Radiated Emission Test Results PASSED.

Copyright of this report is owned by Centre of Testing Service and may not be reproduced other than in full except with the written approval of the issuing Company.

CENTRE OF TESTING SERVICE CO., LTD.

A101, No.65, Zhuji Highway, Tianhe District, Guangzhou, China

Tel: +86-20-85543113 (32 lines) Complaint line: +86-20-85533471 Fax: +86-20-38780406 E-mail: cts@cts-lab.com.cn

See Reverse For Terms And Conditions of Service

Report No.: CGZ3150210-00173-EF Page 15 of 24

CENTRE OF TESTING SERVICE

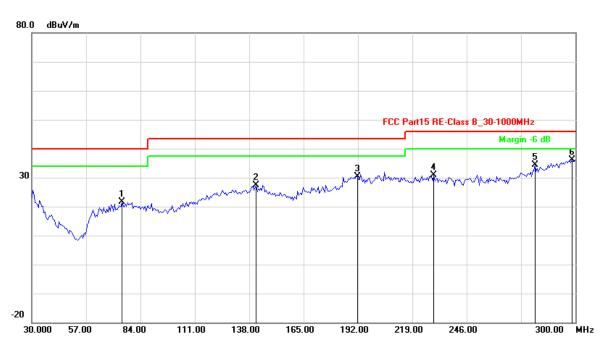




Channel:	318.0 MHz (RX)	Result:	■ - passed
Test point:	Horizontal		☐ - not passed
Frequency range:	30MHz ~18GHz		

EUT	Plug-in Remote Control
Test Condition	Ambient Temperature: 25°C Humidity: 56%
Test Date:	10~11 February 2015
Operator	Duke
MODEL NO	PA-318

Below 1GHz



No.	Frequency (MHz)	Factor (dB/m)	Reading (dBµV/m)	Level (dBµV/m)	Limit (dBµV/m)	Margin (dB)	Det.
1	74.9098	-27.48	49.12	21.64	40.00	-18.36	QP
2	141.4629	-22.52	50.00	27.48	43.50	-16.02	QP
3	191.7836	-18.13	48.43	30.30	43.50	-13.20	QP
4	229.6593	-18.34	49.28	30.94	46.00	-15.06	QP
5	279.9800	-15.35	49.82	34.47	46.00	-11.53	QP
6	298.3768	-12.23	48.32	36.09	46.00	-9.91	QP

Copyright of this report is owned by Centre of Testing Service and may not be reproduced other than in full except with the written approval of the issuing Company.

CENTRE OF TESTING SERVICE CO., LTD.

A101, No.65, Zhuji Highway, Tianhe District, Guangzhou, China

Tel: +86-20-85543113 (32 lines) Complaint line: +86-20-85533471 Fax: +86-20-38780406 E-mail: cts@cts-lab.com.cn

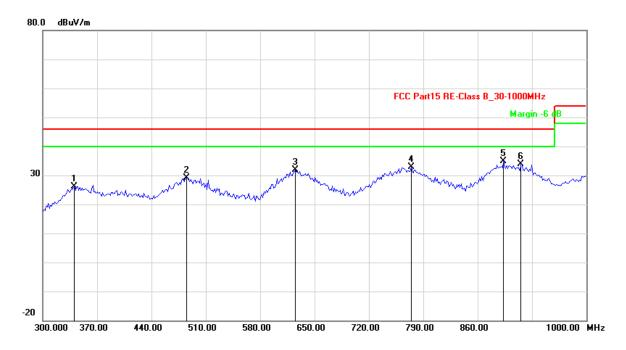
See Reverse For Terms And Conditions of Service

Report No.: CGZ3150210-00173-EF Page 16 of 24

CENTRE OF TESTING SERVICE







No.	Frequency (MHz)	Factor (dB/m)	Reading (dBµV/m)	Level (dBµV/m)	Limit (dBµV/m)	Margin (dB)	Det.
1	340.6814	-23.10	49.20	26.10	46.00	-19.90	QP
2	485.1703	-18.80	48.00	29.20	46.00	-16.80	QP
3	625.4509	-15.73	47.68	31.95	46.00	-14.05	QP
4	774.1483	-14.27	47.15	32.88	46.00	-13.12	QP
5	893.3868	-11.64	46.49	34.85	46.00	-11.15	QP
6	915.8317	-12.15	46.09	33.94	46.00	-12.06	QP

Above 1GHz

No.	Frequency (MHz)	Factor (dB/m)	Reading (dBµV/m)	Level (dBµV/m)	Limit (dBµV/m)	Margin (dB)	Det.
4							
1	1705.411	-10.95	56.98	46.03	74.00	-27.97	peak
2	1705.411	-10.95	43.53	32.58	59.00	-26.42	AVG
3	2653.307	-3.75	55.46	51.71	74.00	-22.29	peak
4	2653.307	-3.75	42.44	38.69	59.00	-20.31	AVG
5	4196.393	1.79	58.24	60.03	74.00	-13.97	peak
6	4196.393	1.79	46.83	48.62	59.00	-10.38	AVG

Copyright of this report is owned by Centre of Testing Service and may not be reproduced other than in full except with the written approval of the issuing Company.

CENTRE OF TESTING SERVICE CO., LTD.

A101, No.65, Zhuji Highway, Tianhe District, Guangzhou, China

Tel: +86-20-85543113 (32 lines) Complaint line: +86-20-85533471 Fax: +86-20-38780406 E-mail: cts@cts-lab.com.cn

See Reverse For Terms And Conditions of Service

Report No.: CGZ3150210-00173-EF Page 17 of 24



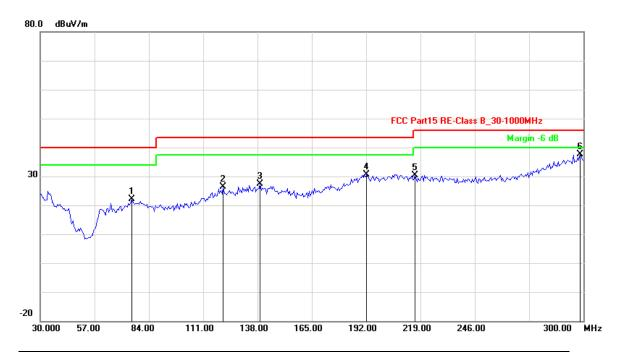




Channel:	318.0 MHz (RX)	Result:	■ - passed
Test point:	Vertical		☐ - not passed
Frequency range:	30MHz ~18GHz		

EUT	Plug-in Remote Control			
Test Condition	Ambient Temperature: 25°C Humidity: 56%			
Test Date:	10~11 February 2015			
Operator	Duke			
MODEL NO	PA-318			

Below 1GHz



No.	Frequency	Factor	Reading	Level	Limit	Margin	Det.
	(MHz)	(dB/m)	(dBµV/m)	(dBµV/m)	(dBµV/m)	(dB)	
1	75.4509	-27.45	49.50	22.05	40.00	-17.95	QP
2	120.9018	-24.03	50.32	26.29	43.50	-17.21	QP
3	139.2986	-22.43	49.77	27.34	43.50	-16.16	QP
4	192.3246	-18.16	48.80	30.64	43.50	-12.86	QP
5	216.1323	-18.29	48.72	30.43	46.00	-15.57	QP
6	298.3768	-12.23	49.75	37.52	46.00	-8.48	QP

Copyright of this report is owned by Centre of Testing Service and may not be reproduced other than in full except with the written approval of the issuing Company.

CENTRE OF TESTING SERVICE CO., LTD.

A101, No.65, Zhuji Highway, Tianhe District, Guangzhou, China

Tel: +86-20-85543113 (32 lines) Complaint line: +86-20-85533471 Fax: +86-20-38780406 E-mail: cts@cts-lab.com.cn

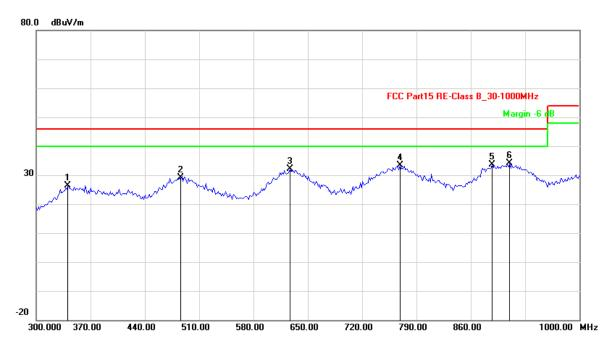
See Reverse For Terms And Conditions of Service

Report No.: CGZ3150210-00173-EF Page 18 of 24

CENTRE OF TESTING SERVICE







No.	Frequency (MHz)	Factor (dB/m)	Reading (dBµV/m)	Level (dBµV/m)	Limit (dBµV/m)	Margin (dB)	Det.
1	340.6814	-23.10	49.45	26.35	46.00	-19.65	QP
2	486.5731	-18.82	47.86	29.04	46.00	-16.96	QP
3	626.8537	-15.76	47.90	32.14	46.00	-13.86	QP
4	768.5371	-14.11	47.44	33.33	46.00	-12.67	QP
5	887.7756	-11.87	45.51	33.64	46.00	-12.36	QP
6	910.2204	-11.87	46.12	34.25	46.00	-11.75	QP

Above 1GHz

No.	Frequency (MHz)	Factor (dB/m)	Reading (dBµV/m)	Level (dBµV/m)	Limit (dBµV/m)	Margin (dB)	Det.
1	1749.499	-10.69	56.47	45.78	74.00	-28.22	peak
2	1749.499	-10.69	43.24	32.55	59.00	-26.45	AVG
3	2256.513	-6.84	58.30	51.46	74.00	-22.54	peak
4	2256.513	-6.84	45.25	38.41	59.00	-20.59	AVG
5	4328.657	2.10	58.45	60.55	74.00	-13.45	peak
6	4328.657	2.10	46.59	48.69	59.00	-10.31	AVG

Note:Level=Reading+Factor. Margin= Limit-Level

Remark: Others frequency Radiated Emission level margin all >10dB of Limit.

Copyright of this report is owned by Centre of Testing Service and may not be reproduced other than in full except with the written approval of the issuing Company.

CENTRE OF TESTING SERVICE CO., LTD.

A101, No.65, Zhuji Highway, Tianhe District, Guangzhou, China

Tel: +86-20-85543113 (32 lines) Complaint line: +86-20-85533471 Fax: +86-20-38780406 E-mail: cts@cts-lab.com.cn

See Reverse For Terms And Conditions of Service

Report No.: CGZ3150210-00173-EF Page 19 of 24







8. TEST PHOTOGRAPHS

8.1. Photos of RX Radiated Emission Test (In Anechoic Chamber)


Below 1GHz



Above 1GHz



8.2. Photos of Conduction Emission Test



Copyright of this report is owned by Centre of Testing Service and may not be reproduced other than in full except with the written approval of the issuing Company.

CENTRE OF TESTING SERVICE CO., LTD.

A101, No.65, Zhuji Highway, Tianhe District, Guangzhou, China


Tel: +86-20-85543113 (32 lines) Complaint line: +86-20-85533471 Fax: +86-20-38780406 E-mail: cts@cts-lab.com.cn

See Reverse For Terms And Conditions of Service

Report No.: CGZ3150210-00173-EF



9. External and Internal Photos of the EUT



External view-1



External view-2



External view-3

Copyright of this report is owned by Centre of Testing Service and may not be reproduced other than in full except with the written approval of the issuing Company.

CENTRE OF TESTING SERVICE CO., LTD.

A101, No.65, Zhuji Highway, Tianhe District, Guangzhou, China

Tel: +86-20-85543113 (32 lines) Complaint line: +86-20-85533471 Fax: +86-20-38780406 E-mail: cts@cts-lab.com.cn


See Reverse For Terms And Conditions of Service

Report No.: CGZ3150210-00173-EF






External view-4



External view-5



External view-6

Copyright of this report is owned by Centre of Testing Service and may not be reproduced other than in full except with the written approval of the issuing Company.

CENTRE OF TESTING SERVICE CO., LTD.

A101, No.65, Zhuji Highway, Tianhe District, Guangzhou, China

Tel: +86-20-85543113 (32 lines) Complaint line: +86-20-85533471 Fax: +86-20-38780406 E-mail: cts@cts-lab.com.cn

See Reverse For Terms And Conditions of Service

Report No.: CGZ3150210-00173-EF Page 22 of 24

CENTRE OF TESTING SERVICE





Plug-in Remote Control

Model:PA-318

FCC ID:KUTPA-318

This device complies with part 15 of the FCC rules. Operation is subject to the following two conditions: (1) This device may not cause harmful interference, and (2) this device must accept any interference received, including interference that may cause undesired operation.


Brand Name: Skylink

Capital Prospect Ltd.

Label



PCB Side 1 view



PCB Side 2 view

Copyright of this report is owned by Centre of Testing Service and may not be reproduced other than in full except with the written approval of the issuing Company.

CENTRE OF TESTING SERVICE CO., LTD.

A101, No.65, Zhuji Highway, Tianhe District, Guangzhou, China

Tel: +86-20-85543113 (32 lines) Complaint line: +86-20-85533471 Fax: +86-20-38780406 E-mail: cts@cts-lab.com.cn

See Reverse For Terms And Conditions of Service

Report No.: CGZ3150210-00173-EF Page 23 of 24





10. Manufacturer/ Approval holder Declaration

The following identical model(s):

N/A

Belong to the tested device:

Product description: Plug-in Remote Control

Model name: PA-318

Copyright of this report is owned by Centre of Testing Service and may not be reproduced other than in full except with the written approval of the issuing Company.

CENTRE OF TESTING SERVICE CO., LTD.

A101, No.65, Zhuji Highway, Tianhe District, Guangzhou, China

Tel: +86-20-85543113 (32 lines) Complaint line: +86-20-85533471 Fax: +86-20-38780406 E-mail: cts@cts-lab.com.cn

See Reverse For Terms And Conditions of Service

Report No.: CGZ3150210-00173-EF Page 24 of 24