



Radiated Emissions, Test Setup, Front View




Radiated Emissions, Rear View, X-Axis Setup



Radiated Emissions, Rear View, Y-Axis Setup



Radiated Emissions, Rear View, Z-Axis Setup




Radiated Emissions, Biconilog Antenna, Vertical Polarity, Test Distance



Radiated Emissions, Biconilog Antenna, Horizontal Polarity, Test Distance




Radiated Emissions, Double Ridged Guide Antenna, Vertical Polarity, Test Distance



Radiated Emissions, Double Ridged Guide Antenna, Horizontal Polarity, Test Distance



Conducted Emissions, Test Setup



Conducted Emissions, Cable Layout



Conducted Emissions, Test Setup, Measurement Location, 115 VAC, 60 Hz
Hot into Steam Controller PC Board



Conducted Emissions, Test Setup, Measurement Location, 115 VAC, 60 Hz Neutral into Steam Controller PC Board