



## Photograph No.1 Setup for spurious emission field strength measurements in the anechoic chamber below 30 MHz




## Photograph No.2 Setup for carrier field strength, spurious emission field strength, OBW measurements in the anechoic chamber in 30 – 1000 MHz range



## Photograph No.3 Setup for spurious emission field strength measurements in the anechoic chamber in 30 – 1000 MHz range, EUT close view



# Photograph No.4 Setup for spurious emission field strength measurements in the anechoic chamber above 1000 MHz



## Photograph No.5 Setup for OBW measurement

