


6. PHOTOGRAPHS

6.1. Photos of Powerline Conducted Measurement

Test Mode : 107KHz (1600x1200, 85Hz)




FRONT VIEW OF CONDUCTED TEST




BACK VIEW OF CONDUCTED TEST

Test Mode : TV Out



FRONT VIEW OF CONDUCTED TEST




BACK VIEW OF CONDUCTED TEST

6.2. Photos of Radiated Measurement at Open Field Test Site

Test Mode : 56KHz (1024x768, 70Hz)



FRONT VIEW OF RADIATED TEST



BACK VIEW OF RADIATED TEST



SETUP WITH MAXIMUM DETECTED EMISSION AT HORIZONTAL POLARIZATION




SETUP WITH MAXIMUM DETECTED EMISSION AT VERTICAL POLARIZATION

6.3. Photos of Radiated Measurement on Anechoic Chamber
Test Mode : 107KHz (1600x1200, 85Hz)



FRONT VIEW OF RADIATED TEST




BACK VIEW OF RADIATED TEST

Test Mode : TV Out



FRONT VIEW OF RADIATED TEST



BACK VIEW OF RADIATED TEST

Photographs

From Page 9 to Page 11

Photographs

EXHIBIT 2