





APPENDIX G - SAR TEST SETUP PHOTOGRAPHS




Back of LCD Display (Closed) - Antenna Parallel to Planar Phantom (Stowed Position)
1.5cm Separation Distance from Back of LCD to Planar Phantom













Back of LCD Display (Closed) - Antenna Perpendicular to Planar Phantom (180°) 1.5cm Separation Distance from Back of LCD to Planar Phantom











Bottom of Laptop PC (LCD Display Closed) - Antenna Parallel to Planar Phantom (Stowed Position)
0.0cm Separation Distance from Bottom of Laptop PC to Planar Phantom











Bottom of Laptop PC (LCD Display Closed) - Antenna Perpendicular to Planar Phantom (Extended Position)
0.0cm Separation Distance from Bottom of Laptop PC to Planar Phantom











Right Side of LCD Display (Closed) - Antenna Parallel to Planar Phantom (Stowed Position)
1.5cm Separation Distance from Antenna to Planar Phantom











Right Side of LCD Display (Closed) - Antenna Parallel to Planar Phantom (Extended Position)
1.5cm Separation Distance from Antenna to Planar Phantom



