

Date(s) of Evaluation November 02, 06, 2007

Test Report Issue Date March 20, 2008 <u>Test Report Serial No.</u> 102407KBC-T866-S15WB

<u>Description of Test(s)</u> Specific Absorption Rate <u>Test Report Revision No.</u> Rev. 1.0 (Initial Release)

RF Exposure Category
General Population



## **APPENDIX G - PROBE CALIBRATION**

Company:	Gene	eral Dynamics Itron	nix Corporation	FCC ID:	KBCIX-4965AGN	IC:	194	3A-4965AGN
Model(s):	IX350	DUT Type:	Tablet PC with	Tablet PC with 802.11a/b/g/n WLAN & Co-located Bluetooth			RAL DYNAMICS	
2008 Celltech La	ibs Inc.	This document is not to	o be reproduced in who	ole or in part witho	out the prior written permission	of Celltech La	abs Inc.	Page 71 of 72

## Calibration Laboratory of Schmid & Partner Engineering AG Zeughausstrasse 43, 8004 Zurich, Switzerland





Schweizerischer Kalibrierdienst Service sulsse d'étalonnage Servizio svizzero di taratura Swiss Calibration Service

Accredited by the Swiss Federal Office of Metrology and Accreditation
The Swiss Accreditation Service is one of the signatories to the EA
Multilateral Agreement for the recognition of calibration certificates

Accreditation No.: SCS 108

S

C

S

Client

Celitech

Certificate No: EX3-3600 Jan07

## **CALIBRATION CERTIFICATE**

Object EX3DV4 - SN:3600

Calibration procedure(s) QA CAL-01.v5 and QA CAL-14.v3

Calibration procedure for dosimetric E-field probes

Calibration date: January 24, 2007

Condition of the calibrated item In Tolerance

This calibration certificate documents the traceability to national standards, which realize the physical units of measurements (SI). The measurements and the uncertainties with confidence probability are given on the following pages and are part of the certificate.

All calibrations have been conducted in the closed laboratory facility: environment temperature (22 ± 3)°C and humidity < 70%.

Calibration Equipment used (M&TE critical for calibration)

ID#	Cal Date (Calibrated by, Certificate No.)	Scheduled Calibration
GB41293874	5-Apr-06 (METAS, No. 251-00557)	Apr-07
MY41495277	5-Apr-06 (METAS, No. 251-00557)	Apr-07
MY41498087	5-Apr-06 (METAS, No. 251-00557)	Apr-07
SN: S5054 (3c)	10-Aug-06 (METAS, No. 217-00592)	Aug-07
SN: S5086 (20b)	4-Apr-06 (METAS, No. 251-00558)	Apr-07
SN: S5129 (30b)	10-Aug-06 (METAS, No. 217-00593)	Aug-07
SN: 3013	4-Jan-07 (SPEAG, No. ES3-3013_Jan07)	Jan-08
SN: 654	21-Jun-06 (SPEAG, No. DAE4-654_Jun06)	Jun-07
ID#	Check Date (in house)	Scheduled Check
US3642U01700	4-Aug-99 (SPEAG, in house check Nov-05)	In house check: Nov-07
US37390585	18-Oct-01 (SPEAG, in house check Oct-06)	In house check: Oct-07
Name	Function	Signature
Katja Pokovic	Technical Manager	Her KA
	<b>7</b>	
Niels Kuster	Quality Manager	1 45
	GB41293874 MY41495277 MY41498087 SN: S5054 (3c) SN: S5086 (20b) SN: S5129 (30b) SN: 3013 SN: 654  ID # US3642U01700 US37390585  Name Katja Pokovic	GB41293874 5-Apr-06 (METAS, No. 251-00557) MY41495277 5-Apr-06 (METAS, No. 251-00557) MY41498087 5-Apr-06 (METAS, No. 251-00557) SN: S5054 (3c) 10-Aug-06 (METAS, No. 217-00592) SN: S5086 (20b) 4-Apr-06 (METAS, No. 251-00558) SN: S5129 (30b) 10-Aug-06 (METAS, No. 217-00593) SN: 3013 4-Jan-07 (SPEAG, No. ES3-3013_Jan07) SN: 654 21-Jun-06 (SPEAG, No. DAE4-654_Jun06)  ID # Check Date (in house) US3642U01700 4-Aug-99 (SPEAG, in house check Nov-05) US37390585 18-Oct-01 (SPEAG, in house check Oct-06)  Name Function  Katja Pokovic Technical Manager

Issued: January 24, 2007

This calibration certificate shall not be reproduced except in full without written approval of the laboratory.

Certificate No: EX3-3600\_Jan07

### **Calibration Laboratory of**

Schmid & Partner
Engineering AG
Zeughausstrasse 43, 8004 Zurich, Switzerland





S Schweizerischer Kalibrierdienst
C Service suisse d'étalonnage
Servizio svizzero di taratura

**Swiss Calibration Service** 

Accreditation No.: SCS 108

Accredited by the Swiss Federal Office of Metrology and Accreditation
The Swiss Accreditation Service is one of the signatories to the EA
Multilateral Agreement for the recognition of calibration certificates

Glossary:

TSL

tissue simulating liquid sensitivity in free space

NORMx,y,z ConF

sensitivity in TSL / NORMx,y,z

**DCP** 

diode compression point

Polarization φ

φ rotation around probe axis

Polarization 9

9 rotation around an axis that is in the plane normal to probe axis (at

measurement center), i.e.,  $\vartheta = 0$  is normal to probe axis

### Calibration is Performed According to the Following Standards:

- a) IEEE Std 1528-2003, "IEEE Recommended Practice for Determining the Peak Spatial-Averaged Specific Absorption Rate (SAR) in the Human Head from Wireless Communications Devices: Measurement Techniques", December 2003
- b) CENELEC EN 50361, "Basic standard for the measurement of Specific Absorption Rate related to human exposure to electromagnetic fields from mobile phones (300 MHz - 3 GHz), July 2001

#### Methods Applied and Interpretation of Parameters:

- NORMx,y,z: Assessed for E-field polarization 9 = 0 (f ≤ 900 MHz in TEM-cell; f > 1800 MHz: R22 waveguide). NORMx,y,z are only intermediate values, i.e., the uncertainties of NORMx,y,z does not effect the E²-field uncertainty inside TSL (see below ConvF).
- NORM(f)x,y,z = NORMx,y,z \* frequency\_response (see Frequency Response Chart). This linearization is implemented in DASY4 software versions later than 4.2. The uncertainty of the frequency response is included in the stated uncertainty of ConvF.
- DCPx,y,z: DCP are numerical linearization parameters assessed based on the data of power sweep (no uncertainty required). DCP does not depend on frequency nor media.
- ConvF and Boundary Effect Parameters: Assessed in flat phantom using E-field (or Temperature Transfer Standard for f ≤ 800 MHz) and inside waveguide using analytical field distributions based on power measurements for f > 800 MHz. The same setups are used for assessment of the parameters applied for boundary compensation (alpha, depth) of which typical uncertainty values are given. These parameters are used in DASY4 software to improve probe accuracy close to the boundary. The sensitivity in TSL corresponds to NORMx,y,z \* ConvF whereby the uncertainty corresponds to that given for ConvF. A frequency dependent ConvF is used in DASY version 4.4 and higher which allows extending the validity from ± 50 MHz to ± 100 MHz.
- Spherical isotropy (3D deviation from isotropy): in a field of low gradients realized using a flat phantom exposed by a patch antenna.
- Sensor Offset: The sensor offset corresponds to the offset of virtual measurement center from the probe tip (on probe axis). No tolerance required.

EX3DV4 SN:3600 January 24, 2007

# Probe EX3DV4

SN:3600

Manufactured:

January 10, 2007

Calibrated:

January 24, 2007

Calibrated for DASY Systems

(Note: non-compatible with DASY2 system!)

EX3DV4 SN:3600 January 24, 2007

## DASY - Parameters of Probe: EX3DV4 SN:3600

Sensitivity in Free Space <sup>A</sup>	Diode Compression <sup>B</sup>

NormX	<b>0.460</b> ± 10.1%	$\mu$ V/(V/m) <sup>2</sup>	DCP X	<b>90</b> mV
NormY	<b>0.470</b> ± 10.1%	μV/(V/m) <sup>2</sup>	DCP Y	88 mV
NormZ	<b>0.380</b> ± 10.1%	$\mu V/(V/m)^2$	DCP Z	<b>89</b> mV

Sensitivity in Tissue Simulating Liquid (Conversion Factors)

Please see Page 8.

## **Boundary Effect**

TSL 1810 MHz Typical SAR gradient: 10 % per mm

Sensor Center to	2.0 mm	3.0 mm	
SAR <sub>be</sub> [%]	Without Correction Algorithm	4.5	3.5
SAR <sub>be</sub> [%]	With Correction Algorithm	0.2	0.4

TSL 5800 MHz Typical SAR gradient: 30 % per mm

Sensor Cente	r to Phantom Surface Distance	2.0 mm	3.0 mm
SAR <sub>be</sub> [%]	Without Correction Algorithm	3.5	2.0
SAR <sub>be</sub> [%]	With Correction Algorithm	0.1	0.3

#### Sensor Offset

Probe Tip to Sensor Center 1.0 mm

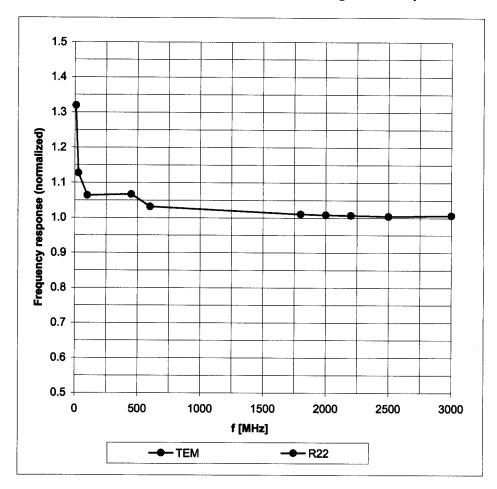
The reported uncertainty of measurement is stated as the standard uncertainty of measurement multiplied by the coverage factor k=2, which for a normal distribution corresponds to a coverage probability of approximately 95%.

<sup>&</sup>lt;sup>A</sup> The uncertainties of NormX,Y,Z do not affect the E<sup>2</sup>-field uncertainty inside TSL (see Page 8).

<sup>&</sup>lt;sup>B</sup> Numerical linearization parameter: uncertainty not required.

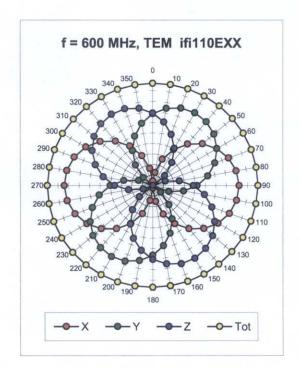
# Frequency Response of E-Field

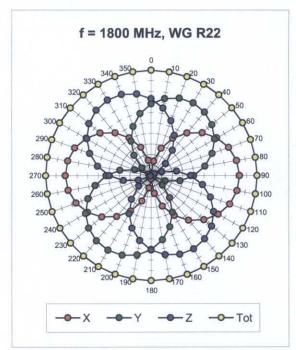
(TEM-Cell:ifi110 EXX, Waveguide: R22)

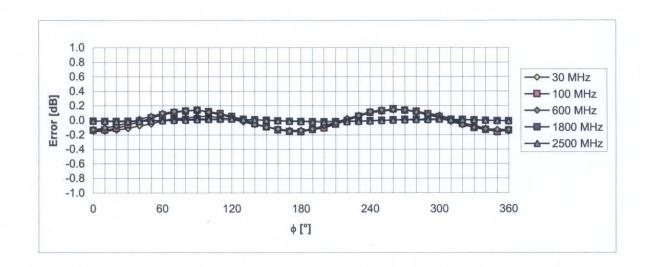


Uncertainty of Frequency Response of E-field: ± 6.3% (k=2)

# Receiving Pattern ( $\phi$ ), $\vartheta = 0^{\circ}$



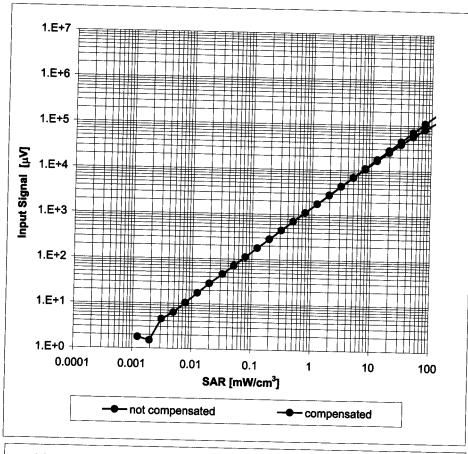


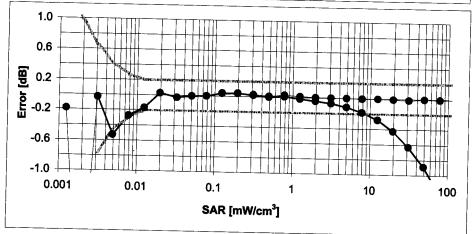


Uncertainty of Axial Isotropy Assessment: ± 0.5% (k=2)

# Dynamic Range f(SAR<sub>head</sub>)

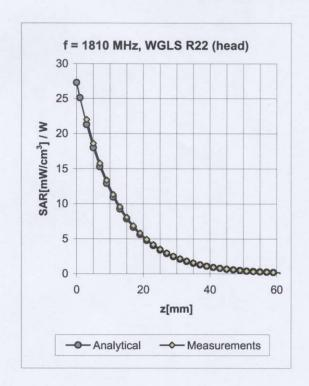
(Waveguide R22, f = 1800 MHz)

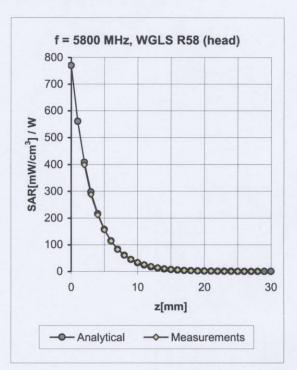




Uncertainty of Linearity Assessment: ± 0.6% (k=2)

## **Conversion Factor Assessment**






f [MHz]	Validity [MHz] <sup>C</sup>	TSL	Permittivity	Conductivity	Alpha	Depth	ConvF Uncertainty
1810	± 50 / ± 100	Head	40.0 ± 5%	1.40 ± 5%	0.20	1.01	7.02 ± 11.0% (k=2)
1950	± 50 / ± 100	Head	40.0 ± 5%	1.40 ± 5%	0.26	1.05	6.59 ± 11.0% (k=2)
2450	± 50 / ± 100	Head	39.2 ± 5%	1.80 ± 5%	0.44	1.00	6.37 ± 11.8% (k=2)
5800	± 50 / ± 100	Head	35.3 ± 5%	5.27 ± 5%	0.37	1.65	4.34 ± 13.1% (k=2)
1810	± 50 / ± 100	Body	53.3 ± 5%	1.52 ± 5%	0.24	1.06	6.85 ± 11.0% (k=2)
1950	± 50 / ± 100	Body	53.3 ± 5%	1.52 ± 5%	0.16	1.35	6.54 ± 11.0% (k=2)
2450	± 50 / ± 100	Body	52.7 ± 5%	1.95 ± 5%	0.42	1.00	6.31 ± 11.8% (k=2)
5200	± 50 / ± 100	Body	49.0 ± 5%	5.30 ± 5%	0.35	1.70	4.10 ± 13.1% (k=2)
5500	± 50 / ± 100	Body	48.6 ± 5%	5.65 ± 5%	0.32	1.70	3.95 ± 13.1% (k=2)
5800	± 50 / ± 100	Body	48.2 ± 5%	6.00 ± 5%	0.33	1.70	4.14 ± 13.1% (k=2)

 $<sup>^{\</sup>rm C}$  The validity of  $\pm$  100 MHz only applies for DASY v4.4 and higher (see Page 2). The uncertainty is the RSS of the ConvF uncertainty at calibration frequency and the uncertainty for the indicated frequency band.

# **Deviation from Isotropy in HSL**

Error  $(\phi, \vartheta)$ , f = 900 MHz



Uncertainty of Spherical Isotropy Assessment: ± 2.6% (k=2)