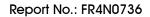


# Appendix A. Test Photos

FCC ID: KA2IR890LA1 Page No. : A1 of A5





# 1. Photographs of Conducted Emissions Test Configuration

Test Mode: Mode 1

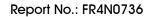


**FRONT VIEW** 



**REAR VIEW** 

FCC ID: KA2IR890LA1 Page No. : A2 of A5





# 2. Photographs of Radiated Emissions Test Configuration

Test Configuration: 9kHz ~30MHz / Test Mode: Mode 1

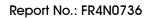


**FRONT VIEW** 




**REAR VIEW** 

FCC ID: KA2IR890LA1 Page No. : A3 of A5





Test Configuration: 30MHz~1GHz / Test Mode: Mode 1




**FRONT VIEW** 



**REAR VIEW** 

FCC ID: KA2IR890LA1 Page No. : A4 of A5






## Test Configuration: Above 1GHz



### **FRONT VIEW**



### **REAR VIEW**

FCC ID: KA2IR890LA1 Page No. : A5 of A5