

Appendix B. Test Photos


FCC ID: KA2DIR410A1 Page No. : 1 of 6






1. Photographs of Conducted Emissions Test Configuration

Test Mode: Mode 1



FRONT VIEW



REAR VIEW

FCC ID: KA2DIR410A1 Page No. : 2 of 6





2. Photographs of Radiated Emissions Test Configuration

Test Configuration: 9kHz ~30MHz

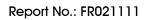


FRONT VIEW



REAR VIEW

FCC ID: KA2DIR410A1 Page No. : 3 of 6





Test Configuration: 30MHz \sim 1GHz




FRONT VIEW



REAR VIEW

FCC ID: KA2DIR410A1 Page No. : 4 of 6






Test Configuration: Above 1GHz



FRONT VIEW



REAR VIEW

FCC ID: KA2DIR410A1 Page No. : 5 of 6





Test Configuration: Co-location

Test Mode: Mode 2



FRONT VIEW



REAR VIEW

FCC ID: KA2DIR410A1 Page No. : 6 of 6