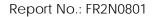



Appendix A. Test Photos

FCC ID: K7SF9L1106V2 Page No. : 1 of 5





1. Photographs of Conducted Emissions Test Configuration




FRONT VIEW



REAR VIEW

FCC ID: K7SF9L1106V2 Page No. : 2 of 5





2. Photographs of Radiated Emissions Test Configuration

Test Configuration: 9kHz ~30MHz

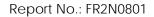


FRONT VIEW



REAR VIEW

FCC ID: K7SF9L1106V2 Page No. : 3 of 5





Test Configuration: 30MHz~1GHz

Test Mode: Mode 1




FRONT VIEW



REAR VIEW


FCC ID: K7SF9L1106V2 Page No. : 4 of 5





Test Configuration: Above 1GHz

Test Mode: Mode 1



FRONT VIEW



REAR VIEW

FCC ID: K7SF9L1106V2 Page No. : 5 of 5