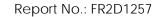


Appendix C. Co-location

FCC ID: K7SF9K1121V1 Page No. : C1 of C3

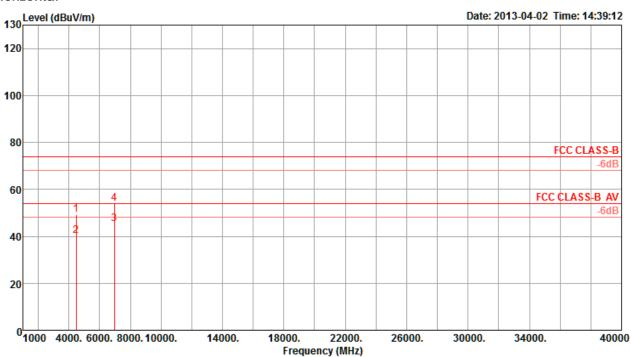




1. Results of Radiated Emissions for Co-located

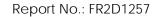
Temperature	23°C	Humidity	62%
Test Engineer	Serway Li	Configurations	2.4G+5G / Normal Link

Horizontal



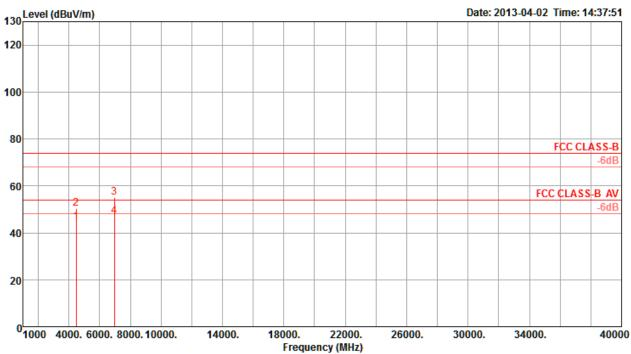
	Freq	Level	Limi t Line	Over Limit	Read Level					T/Pos	A/Pos	Pol/Phase
-	MHz	$\overline{\mathtt{dBuV/m}}$	$\overline{\mathtt{dBuV/m}}$	dB	dBu∀	dB	dB	dB/m		deg	Cm	
1 2 3 a 4 p	4479.91 4479.95 6973.32 6973.40	40.33 45.15	54.00 54.00	-13.67 -8.85	39.11 38.20		34.80 34.85	31.89 36.54	Average Average	223 223 231 231	100 169	HORIZONTAL HORIZONTAL HORIZONTAL HORIZONTAL

FCC ID: K7SF9K1121V1 Page No. : C2 of C3









	Freq	Level	Limit Line	Over Limit	Read Level					T/Pos	A/Pos	Pol/Phase
-	MHz	$\overline{dBuV/m}$	$\overline{dBuV/m}$	dB	dBuV	dB	dB	dB/m		deg	Cm	
1 2 3 p	4479.95 4480.11 6973.33	50.41	74.00		49.19	4.13	34.80 34.80 34.85	31.89		55 55 208	158	VERTICAL VERTICAL VERTICAL
4 a	6973.33	47.17	54.00	-6.83	40.22	5.26	34.85	36.54	Average	208	100	VERTICAL

FCC ID: K7SF9K1121V1 Page No. : C3 of C3