# **Appendix A. Test Photos**

Page No. : A1 of A9 FCC ID : K7SF9K1105V2 FCC TEST REPORT Report No. : FR222334AC

## 1 Photographs of Conducted Emissions Test Configuration

Mode 1



**FRONT VIEW** 



**REAR VIEW** 

Page No. : A2 of A9 FCC ID : K7SF9K1105V2



**SIDE VIEW** 

Page No. : A3 of A9
FCC ID : K7SF9K1105V2

Mode 2




#### **FRONT VIEW**



#### **REAR VIEW**

Page No. : A4 of A9 FCC ID : K7SF9K1105V2




**SIDE VIEW** 

Page No. : A5 of A9 FCC ID : K7SF9K1105V2 FCC TEST REPORT Report No.: FR222334AC

### 2 Photographs of Radiated Emissions Test Configuration

For radiated emissions 9kHz~30MHz



**FRONT VIEW** 




**REAR VIEW** 


Page No. : A6 of A9 FCC ID : K7SF9K1105V2 FCC TEST REPORT Report No.: FR222334AC

For radiated emissions 30MHz~1GHz

Mode 1




**FRONT VIEW** 




**REAR VIEW** 

Page No. : A7 of A9 FCC ID : K7SF9K1105V2 Mode 2









**REAR VIEW** 

Page No. : A8 of A9 FCC ID : K7SF9K1105V2 For radiated emissions above 1GHz

Mode 1



**FRONT VIEW** 



**REAR VIEW** 

Page No. : A9 of A9 FCC ID : K7SF9K1105V2