Appendix A. Test Photos

Page No. : A1 of A6 FCC ID : K7SF9K1102V2

1 Photographs of Conducted Emissions Test Configuration

Mode 1



FRONT VIEW



REAR VIEW

Page No. : A2 of A6
FCC ID : K7SF9K1102V2




SIDE VIEW

Page No. : A3 of A6 FCC ID : K7SF9K1102V2

2 Photographs of Radiated Emissions Test Configuration

For radiated emissions 9kHz~30MHz




FRONT VIEW




REAR VIEW

Page No. : A4 of A6 FCC ID : K7SF9K1102V2

For radiated emissions 30MHz~1GHz




FRONT VIEW




REAR VIEW

Page No. : A5 of A6 FCC ID : K7SF9K1102V2

For radiated emissions above 1GHz



FRONT VIEW



REAR VIEW

Page No. : A6 of A6 FCC ID : K7SF9K1102V2