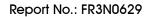


Appendix B. Test Photos


FCC ID: K7SF9K1007V1 Page No. : B1 of B5






1. Photographs of Conducted Emissions Test Configuration

Test Mode: Mode1 and Mode 2




FRONT VIEW



REAR VIEW

FCC ID: K7SF9K1007V1 Page No. : B2 of B5





2. Photographs of Radiated Emissions Test Configuration

Test Configuration: 9kHz ~30MHz

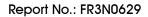


FRONT VIEW



REAR VIEW

FCC ID: K7SF9K1007V1 Page No. : B3 of B5





Test Configuration: $30 MHz \sim 1 GHz$ / Test Mode: Mode1 and Mode 2

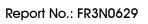


FRONT VIEW



REAR VIEW

FCC ID: K7SF9K1007V1 Page No. : B4 of B5





Test Configuration: Above 1GHz



FRONT VIEW



REAR VIEW

FCC ID: K7SF9K1007V1 Page No. : B5 of B5