

Appendix B. Test Photos

FCC ID: K7SF9K1002V4 Page No. : 1 of 8





1. Photographs of Conducted Emissions Test Configuration

Test Mode: Mode 1

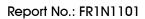


FRONT VIEW



REAR VIEW

FCC ID: K7SF9K1002V4 Page No. : 2 of 8

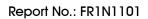






SIDE VIEW

FCC ID: K7SF9K1002V4 Page No. : 3 of 8





Test Mode : Mode 2

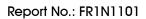


FRONT VIEW




REAR VIEW

FCC ID: K7SF9K1002V4 Page No. : 4 of 8

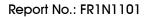






SIDE VIEW

FCC ID: K7SF9K1002V4 Page No. : 5 of 8





2. Photographs of Radiated Emissions Test Configuration

Test Configuration: $9kHz \sim 30MHz$ Test Mode : Mode 1 / Mode 2



FRONT VIEW



REAR VIEW

FCC ID: K7SF9K1002V4 Page No. : 6 of 8





Test Configuration: 30MHz~1GHz
Test Mode: Mode 1 / Mode 2

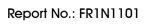


FRONT VIEW



REAR VIEW

FCC ID: K7SF9K1002V4 Page No. : 7 of 8





Test Configuration: Above 1GHz

Test Mode: Mode 1



FRONT VIEW



REAR VIEW

FCC ID: K7SF9K1002V4 Page No. : 8 of 8