## **Appendix A. Test Photos**


Page No. : A1 of A15 FCC ID : K7SF7D4555V1 FCC TEST REPORT

## 1 Photographs of Conducted Emissions Test Configuration

Mode 1 ~ Mode 2



**FRONT VIEW** 




**REAR VIEW** 

Page No. : A2 of A15 FCC ID : K7SF7D4555V1



Page No. : A3 of A15 FCC ID : K7SF7D4555V1

Mode 3 ~ Mode 4



**FRONT VIEW** 



**REAR VIEW** 

Page No. : A4 of A15 FCC ID : K7SF7D4555V1



Page No. : A5 of A15 FCC ID : K7SF7D4555V1

Mode 5 ~ Mode 6




**FRONT VIEW** 



**REAR VIEW** 

Page No. : A6 of A15 FCC ID : K7SF7D4555V1



Page No. : A7 of A15 FCC ID : K7SF7D4555V1

Mode 7 ~ Mode 8



**FRONT VIEW** 



**REAR VIEW** 


Page No. : A8 of A15 FCC ID : K7SF7D4555V1



Page No. : A9 of A15 FCC ID : K7SF7D4555V1 FCC TEST REPORT Report No. : FR181025AC

## 2 Photographs of Radiated Emissions Test Configuration

For radiated emissions 9kHz~30MHz




**FRONT VIEW** 




**REAR VIEW** 

Page No. : A10 of A15 FCC ID : K7SF7D4555V1 For radiated emissions 30MHz~1GHz

Mode 1



**FRONT VIEW** 




**REAR VIEW** 

Page No. : A11 of A15 FCC ID : K7SF7D4555V1 Mode 2




**FRONT VIEW** 




**REAR VIEW** 

Page No. : A12 of A15 FCC ID : K7SF7D4555V1 Mode 3

FRONT VIEW







**REAR VIEW** 

Page No. : A13 of A15 FCC ID : K7SF7D4555V1 Mode 4









**REAR VIEW** 

Page No. : A14 of A15 FCC ID : K7SF7D4555V1 For radiated emissions above 1GHz

Mode 1



**FRONT VIEW** 



**REAR VIEW** 

Page No. : A15 of A15 FCC ID : K7SF7D4555V1