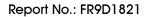


# Appendix B. Test Photos

FCC ID: K7SF7D4302V1 Page No. : 1 of 7






# 1. Photographs of Conducted Emissions Test Configuration

Test Mode: Mode 1

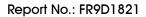


**FRONT VIEW** 



**REAR VIEW** 

FCC ID: K7SF7D4302V1 Page No. : 2 of 7





Test Mode: Mode 2




**FRONT VIEW** 



**REAR VIEW** 

FCC ID: K7\$F7D4302V1 Page No. : 3 of 7





# 2. Photographs of Radiated Emissions Test Configuration

9kHz ~30MHz

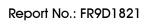


**FRONT VIEW** 



**REAR VIEW** 

FCC ID: K7SF7D4302V1 Page No. : 4 of 7





30MHz~1GHz

Test Mode: Mode 1

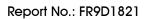


**FRONT VIEW** 




**REAR VIEW** 

FCC ID: K7\$F7D4302V1 Page No. : 5 of 7





Test Mode: Mode 2

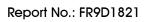


**FRONT VIEW** 



**REAR VIEW** 

FCC ID: K7\$F7D4302V1 Page No. : 6 of 7





### Above 1GHz



### **FRONT VIEW**



### **REAR VIEW**

FCC ID: K7\$F7D4302V1 Page No. : 7 of 7