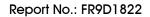


## Appendix B. Test Photos

FCC ID: K7SF7D3302V1 Page No. : 1 of 8





## 1. Photographs of Conducted Emissions Test Configuration

Test Mode: Mode 1

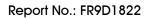


**FRONT VIEW** 



**REAR VIEW** 

FCC ID: K7SF7D3302V1 Page No. : 2 of 8






Test Mode: Mode 2




**FRONT VIEW** 



**REAR VIEW** 

FCC ID: K7\$F7D3302V1 Page No. : 3 of 8





## 2. Photographs of Radiated Emissions Test Configuration

9kHz ~30MHz

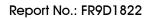


**FRONT VIEW** 



**REAR VIEW** 


FCC ID: K7SF7D3302V1 Page No. : 4 of 8





30MHz~1GHz

Test Mode: Mode 1

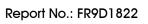


**FRONT VIEW** 




**REAR VIEW** 

FCC ID: K7\$F7D3302V1 Page No. : 5 of 8





Test Mode: Mode 2




**FRONT VIEW** 



**REAR VIEW** 

FCC ID: K7\$F7D3302V1 Page No. : 6 of 8





Above 1GHz

Test Mode: Mode 1




**FRONT VIEW** 



**REAR VIEW** 

FCC ID: K7\$F7D3302V1 Page No. : 7 of 8





Test Mode: Mode 2



**FRONT VIEW** 



**REAR VIEW** 

FCC ID: K7\$F7D3302V1 Page No. : 8 of 8