


# Appendix B. Test Photos

FCC ID: K7SF7D2101V1 Page No. : 1 of 6






## 1. Photographs of Conducted Emissions Test Configuration



**FRONT VIEW** 



**REAR VIEW** 

FCC ID: K7SF7D2101V1 Page No. : 2 of 6





### 2. Photographs of Radiated Emissions Test Configuration

9kHz ~30MHz

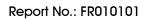


**FRONT VIEW** 



**REAR VIEW** 

FCC ID: K7SF7D2101V1 Page No. : 3 of 6





 $30MHz\sim1GHz$ 




**FRONT VIEW** 



**REAR VIEW** 

FCC ID: K7SF7D2101V1 Page No. : 4 of 6





#### Above 1GHz

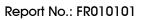


#### **FRONT VIEW**



#### **REAR VIEW**

FCC ID: K7\$F7D2101V1 Page No. : 5 of 6







**REAR VIEW** 

FCC ID: K7\$F7D2101V1 Page No. : 6 of 6