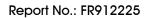


Appendix B. Test Photos


FCC ID: K7SF6D4230V2 Page No. : 1 of 9





1. Photographs of Conducted Emissions Test Configuration

Test Mode: Mode 1

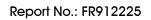


FRONT VIEW




REAR VIEW


FCC ID: K7SF6D4230V2 Page No. : 2 of 9








FRONT VIEW



REAR VIEW


FCC ID: K7\$F6D4230V2 Page No. : 3 of 9








FRONT VIEW



REAR VIEW

FCC ID: K7SF6D4230V2 Page No. : 4 of 9





2. Photographs of Radiated Emissions Test Configuration

9kHz ~30MHz



FRONT VIEW



REAR VIEW

FCC ID: K7SF6D4230V2 Page No. : 5 of 9





30MHz~1GHz

Test Mode: Mode 1



FRONT VIEW



REAR VIEW

FCC ID: K7SF6D4230V2 Page No. : 6 of 9








FRONT VIEW



REAR VIEW

FCC ID: K7SF6D4230V2 Page No. : 7 of 9








FRONT VIEW



REAR VIEW

FCC ID: K7SF6D4230V2 Page No. : 8 of 9






Above 1GHz



FRONT VIEW



REAR VIEW

FCC ID: K7\$F6D4230V2 Page No. : 9 of 9