




Photograph 1. Conducted Emissions, 15.207(a), Test Setup



Photograph 2. Conducted Emissions, 15.207(a), LISN Setup



Photograph 3. Occupied Bandwidth, Conducted Testing Setup




Photograph 4. Peak Power Output, Conducted Testing Setup




Photograph 5. Radiated Emissions, 30 MHz – 1 GHz, Antenna




Photograph 6. Radiated Emissions, 30 MHz – 1 GHz, Front




Photograph 7. Radiated Emissions, 30 MHz – 1 GHz, Rear




Photograph 8. Radiated Emissions, Setup Above 1 GHz, Antenna




Photograph 9. Radiated Emissions, Setup Above 1 GHz, Front




Photograph 10. Radiated Emissions, Setup Above 1 GHz, Rear




Photograph 11. Bandedge Testing Antenna




Photograph 12. Bandedge Testing Front



Photograph 13. Bandedge Testing Rear



Photograph 14. Conducted Spurious Emissions, Conducted Testing Setup



Photograph 15. Power Density, Conducted Testing Setup