

# **10. SETUP PHOTOS**

#### ANTENNA PORT




Page 46 of 55

#### **RADIATED EMISSION FOR PORTABLE CONFIGURATION – X ORIENTATION**



Page 47 of 55

#### **RADIATED EMISSION FOR PORTABLE CONFIGURATION – Y ORIENTATION**




Page 48 of 55

#### **RADIATED EMISSION FOR PORTABLE CONFIGURATION – Z ORIENTATION**




Page 49 of 55

# RADIATED EMISSION BELOW 1000 MHz




Page 50 of 55




Page 51 of 55

## **RADIATED EMISSION ABOVE 1000 MHz**




Page 52 of 55



UL LLC. FORM NO: CCSUP4701D 1285 WALT WHITMAN RD, MELVILLE, NY 11747, USA TEL: (631) 271-6200 FAX: (877) 854-3577 This report shall not be reproduced except in full, without the written approval of UL LLC.

Page 53 of 55

### AC MAINS LINE CONDUCTED EMISSION



Page 54 of 55



# **END OF REPORT**

Page 55 of 55