

## **1. SETUP PHOTOS**

### ANTENNA PORT





#### RADIATED EMISSION BELOW 30 MHz






#### RADIATED EMISSION ABOVE 30 MHz





#### AC MAINS LINE CONDUCTED EMISSION





# **END OF REPORT**