

10. SETUP PHOTOS

ANTENNA PORT




Page 42 of 50

RADIATED EMISSION FOR PORTABLE CONFIGURATION – X ORIENTATION




Page 43 of 50

RADIATED EMISSION FOR PORTABLE CONFIGURATION – Y ORIENTATION



Page 44 of 50

RADIATED EMISSION BELOW 30 MHz




Page 45 of 50




Page 46 of 50

RADIATED EMISSION ABOVE 30 MHz



Page 47 of 50



Page 48 of 50

AC MAINS LINE CONDUCTED EMISSION



Page 49 of 50



END OF REPORT

Page 50 of 50