
# **1. SETUP PHOTOS**


# ANTENNA PORT




# **RADIATED EMISSION FOR PORTABLE CONFIGURATION – X ORIENTATION**




# RADIATED EMISSION FOR PORTABLE CONFIGURATION – Y ORIENTATION




#### RADIATED EMISSION FOR PORTABLE CONFIGURATION – Z ORIENTATION




# RADIATED EMISSION BELOW 30 MHz





### RADIATED EMISSION ABOVE 30 MHz





# END OF REPORT