
# 1. SETUP PHOTOS


## **ANTENNA PORT**




## RADIATED EMISSION FOR PORTABLE CONFIGURATION – X ORIENTATION




### RADIATED EMISSION FOR PORTABLE CONFIGURATION – Y ORIENTATION




### RADIATED EMISSION FOR PORTABLE CONFIGURATION – Z ORIENTATION





#### **RADIATED EMISSION BELOW 30 MHz**






### **RADIATED EMISSION ABOVE 30 MHz**





### **AC MAINS LINE CONDUCTED EMISSION**





**END OF REPORT**