


1. SETUP PHOTOS

ANTENNA PORT




RADIATED EMISSION ABOVE 30 MHz





AC MAINS LINE CONDUCTED EMISSION





END OF REPORT