# KYOCERA Corporation FCC ID: JOYDA58

### **Radiated Emission**

Below 30MHz

30MHz to 300MHz





300MHz to 1GHz

Above 1GHz - FCC Part 15 Subpart C and E






Above 1GHz - Other than the FCC Part 15 Subpart C and E



# KYOCERA Corporation FCC ID: JOYDA58

### X-axis





Y-axis



**Z**-axis




#### Note:


X-axis generates the maximum emission at GSM850, FCC Part 24 Subpart E, FCC Part 27 Subpart C, H, 2.4GHz WLAN, Bluetooth and BTLE.

Y-axis generates the maximum emission at 5GHz WLAN and RFID.


Z-axis generates the maximum emission at WCDMA V.


## **Antenna port Conducted Test**





## **AC Power Line Conducted Emission**





## **AC Power Line Conducted Emission**

Wireless charging mode



