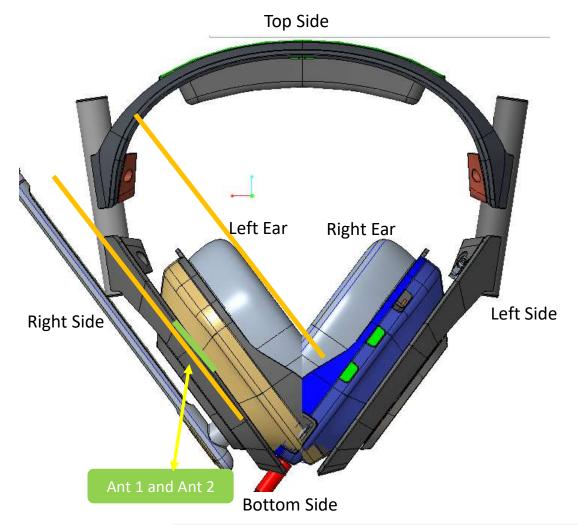


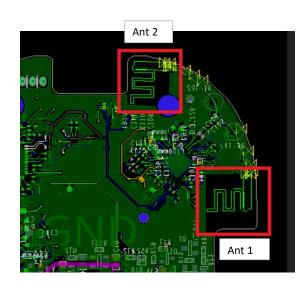
## **Photographs of EUT Setup and Antenna Location**

The photographs of EUT and setup for SAR testing are shown as follows.

Report No.: SFBDKG-WTW-P23060094

## <Rear Face View of Headset>

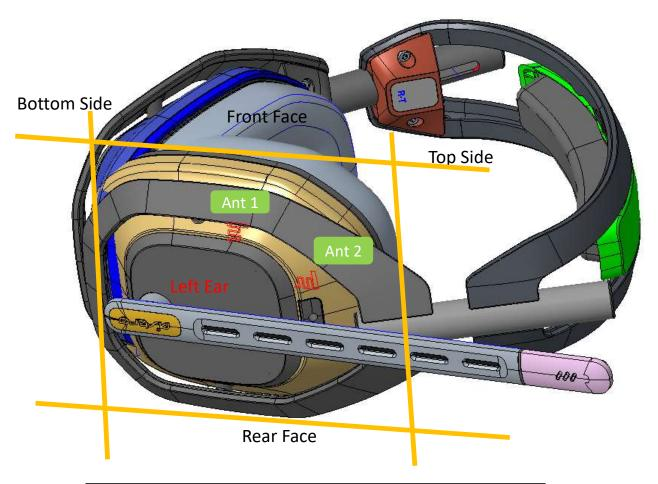




Antenna	Minimum Distance to Human Head (Left Ear)	
	(mm)	
Ant 1 and Ant 2	39.05	

Report No.: SFBDKG-WTW-P23060094

## <Right Side View of Headset>



Antenna	To Top Side	To Bottom Side	To Front Face	To Rear Face
	(mm)	(mm)	(mm)	(mm)
Ant 1	38.48	56.98	14.15	67.50
Ant 2	16.00	77.89	29.71	52.82

Report No.: SFBDKG-WTW-P23060094



<Photographs of Head SAR Test Setup>



Rear Face of Headset Mode Tested at 0 mm



Left Ear of Headset Mode Tested at 0 mm



Bottom Side of Headset Mode Tested at 0 mm