Test setup photo of EUT

A. Setup photo of EUT

Photo of radiated spurious emission at below 30MHz




Photo of radiated spurious emission at $30 \text{MHz} \sim 1~000 \text{MHz}$






Photo of radiated spurious emission at above 1 000MHz





B. AC Conducted Power Line



