



Photograph No.1 Wireless WatchOUT PIR detector internal view with front cover removed



Photograph No.2 Wireless WatchOUT PIR detector internal view





Photograph No.3 Main PCB removed from back cover view

Photograph No.4 Main PCB front view




Photograph No.5 Main PCB second side view





Photograph No.6 Main PCB second side view with shield removed



Photograph No.7 PCB RF part under shield

Photograph No.8 Antenna view

