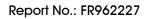


## Appendix B. Test Photos

FCC ID: JCK-GN-WS33N-RH Page No. : 1 of 10






## 1. Photographs of Conducted Emissions Test Configuration

Test Mode: Mode 1 (Full Size Module)



**FRONT VIEW** 



**REAR VIEW** 

FCC ID: JCK-GN-WS33N-RH Page No. : 2 of 10

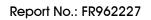






SIDE VIEW

FCC ID: JCK-GN-WS33N-RH Page No. : 3 of 10





Test Mode: Mode 2 (Half Size Module)



**FRONT VIEW** 



**REAR VIEW** 

FCC ID: JCK-GN-WS33N-RH Page No. : 4 of 10







SIDE VIEW

FCC ID: JCK-GN-WS33N-RH Page No. : 5 of 10





## 2. Photographs of Radiated Emissions Test Configuration

9kHz ~30MHz



**FRONT VIEW** 



**REAR VIEW** 

FCC ID: JCK-GN-WS33N-RH Page No. : 6 of 10





30MHz~1GHz

Test Mode: Mode 1 (Full Size Module) / Mode 2 (Half Size Module)



**FRONT VIEW** 




**REAR VIEW** 

FCC ID: JCK-GN-WS33N-RH Page No. : 7 of 10






SIDE VIEW (Mode 1)



SIDE VIEW (Mode 2)



FCC ID: JCK-GN-WS33N-RH Page No. : 8 of 10





Above 1GHz

Test Mode: Mode 1 (Full Size Module)



**FRONT VIEW** 




**REAR VIEW** 

FCC ID: JCK-GN-WS33N-RH Page No. : 9 of 10







SIDE VIEW

FCC ID: JCK-GN-WS33N-RH Page No. : 10 of 10