

## Appendix B. Test Photos

FCC ID: JCK-GN-WS32L-RH Page No. : 1 of 10





## 1. Photographs of Conducted Emissions Test Configuration

Test Mode: Mode 1



**FRONT VIEW** 




**REAR VIEW** 

FCC ID: JCK-GN-WS32L-RH Page No. : 2 of 10







FCC ID: JCK-GN-WS32L-RH Page No. : 3 of 10






Test Mode: Mode 2



**FRONT VIEW** 




**REAR VIEW** 

FCC ID: JCK-GN-WS32L-RH Page No. : 4 of 10







FCC ID: JCK-GN-WS32L-RH Page No. : 5 of 10





## 2. Photographs of Radiated Emissions Test Configuration

9kHz ~30MHz

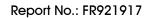


**FRONT VIEW** 



**REAR VIEW** 


FCC ID: JCK-GN-WS32L-RH Page No. : 6 of 10





30MHz~1GHz

Test Mode: Mode 2



**FRONT VIEW** 




**REAR VIEW** 


FCC ID: JCK-GN-WS32L-RH Page No. : 7 of 10







FCC ID: JCK-GN-WS32L-RH Page No. : 8 of 10





Above 1GHz

Test Mode: Mode 1



**FRONT VIEW** 




**REAR VIEW** 

FCC ID: JCK-GN-WS32L-RH Page No. : 9 of 10







FCC ID: JCK-GN-WS32L-RH Page No. : 10 of 10