
13. **SETUP PHOTOS**

ANTENNA PORT CONDUCTED RF MEASUREMENT SETUP




RADIATED RF MEASUREMENT SETUP CONFIGURATION




DATE: 11/8/16


IC: 2723A-SWOCT







RADIATED RF MEASUREMENT SETUP (BELOW 30 MHz)






RADIATED RF MEASUREMENT SETUP (BELOW 1 GHz)







RADIATED RF MEASUREMENT SETUP (ABOVE 1 GHz)





POWERLINE CONDUCTED EMISSIONS MEASUREMENT SETUP





END OF REPORT