

14. SETUP PHOTOS


ANTENNA PORT CONDUCTED RF MEASUREMENT SETUP




Page 110 of 115


RADIATED RF MEASUREMENT SETUP (BELOW 1 GHz)






Page 111 of 115









REPORT NO: 15U19820-E5B

RADIATED RF MEASUREMENT SETUP FOR PORTABLE CONFIGURATION







Page 113 of 115



Page 114 of 115

POWERLINE CONDUCTED EMISSIONS MEASUREMENT SETUP





END REPORT

Page 115 of 115

UL VERIFICATION SERVICES INC. FORM NO: CCSUP4701J 47173 BENICIA STREET, FREMONT, CA 94538, USA TEL: (510) 771-1000 FAX: (510) 661-0888 This report shall not be reproduced except in full, without the written approval of UL Verification Services Inc.