

# 11. SETUP PHOTOS

### ANTENNA PORT CONDUCTED RF MEASUREMENT SETUP





#### **RADIATED RF MEASUREMENT SETUP**





#### POWERLINE CONDUCTED EMISSIONS MEASUREMENT SETUP





## **END OF REPORT**

Page 92 of 92