

12. SETUP PHOTOS

ANTENNA PORT CONDUCTED RF MEASUREMENT SETUP





RADIATED RF MEASUREMENT SETUP







POWERLINE CONDUCTED EMISSIONS MEASUREMENT SETUP





DYNAMIC FREQUENCY SELECTION MEASUREMENT SETUP





END OF REPORT

Page 293 of 293