




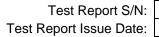
APPENDIX C - SETUP PHOTOS

Figure:	1					
Setup Photo - BODY Configuration					Separation Distance to Phantom (mm)	
Plot	Model	DUT Position	Battery	Phantom	DUT	Antenna
B1	A03485	Back Side	Internal	ELI	0	0



Normal View





45461478 R2.0 21 February 2019

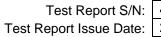


Figure:	2						
Setup Photo - BODY Configuration						Separation Distance to	
Setup Photo - BODY Configuration					Phantom (mm)		
Plot	Model	DUT Position	Battery	Phantom	DUT	Antenna	
B2, B3, B4	A03485	Front Side	Internal	ELI	0	0	



Normal View






45461478 R2.0 21 February 2019

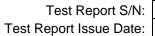


Figure:	3					
Setup Photo - BODY Configuration				Separation Distance to Phantom (mm)		
Plot	Model	DUT Position	Battery	Phantom	DUT	Antenna
B5,B6	AA3485	Front Side	Internal	ELI	0	0



Normal View





45461478 R2.0 21 February 2019



Figure:	4					
Setup Photo - BODY Configuration					Separation Distance to Phantom (mm)	
Plot	Model	DUT Position	Battery	Phantom	DUT	Antenna
B7	A03485	Front Side	External (P1)	ELI	0	0



Normal View

