



# **APPENDIX C - SETUP PHOTOS**

| Figure: 1 |                               |            |         |              |
|-----------|-------------------------------|------------|---------|--------------|
| Se        | <b>Separation Distance to</b> |            |         |              |
| Plot      | DUT Position                  | Accessory  | Phantom | Phantom (mm) |
| B1, B3-B8 | Touch - Back                  | Metal Band | ELI     | 0            |



## **Normal View**






Test Report S/N: Test Report Issue Date:

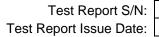
45461413 R1.1 3 January 2018

| L | Figure: 2 |                        |              |         |              |
|---|-----------|------------------------|--------------|---------|--------------|
|   | Se        | Separation Distance to |              |         |              |
|   | Plot      | DUT                    | Accessory    | Phantom | Phantom (mm) |
| ſ | B2        | Touch - Back           | Silicon Band | ELI     | 0            |




## **Normal View**





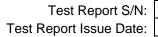


| Figure: 3 |                        |            |         |              |
|-----------|------------------------|------------|---------|--------------|
| Se        | Separation Distance to |            |         |              |
| Plot      | DUT Position           | Accessory  | Phantom | Phantom (mm) |
| B7EU      | Touch - Front          | Metal Band | ELI     | 0            |



# **Normal View**





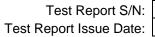


| Figure: 4 |                        |            |         |              |
|-----------|------------------------|------------|---------|--------------|
| Se        | Separation Distance to |            |         |              |
| Plot      | DUT Position           | Accessory  | Phantom | Phantom (mm) |
| B8EU      | Touch - Left           | Metal Band | ELI     | 0            |



# **Normal View**









| Figure: 5 |                        |            |         |              |
|-----------|------------------------|------------|---------|--------------|
| Se        | Separation Distance to |            |         |              |
| Plot      | DUT Position           | Accessory  | Phantom | Phantom (mm) |
| B9EU      | Touch - Top            | Metal Band | ELI     | 0            |



# **Normal View**








| Figure: 6 |                        |            |         |              |
|-----------|------------------------|------------|---------|--------------|
| Se        | Separation Distance to |            |         |              |
| Plot      | DUT Position           | Accessory  | Phantom | Phantom (mm) |
| B10EU     | Touch - Right          | Metal Band | ELI     | 0            |



# **Normal View**







| Figure: 7 |                        |            |         |              |
|-----------|------------------------|------------|---------|--------------|
| Se        | Separation Distance to |            |         |              |
| Plot      | DUT Position           | Accessory  | Phantom | Phantom (mm) |
| B11EU     | Touch - Bottom         | Metal Band | ELI     | 0            |



# **Normal View**

